

DATE:	DATE:
JECT:	PROJECT:
FIRM:	FIRM:
G NO:	CATALOG NO:
ENTS:	COMMENTS:

POST TOP

PT1200





















The PT1200 pole top luminaire features broad area lighting coverage, with a classic look that excels at defining spaces day and at night.

Ideal for illuminating paths, drives, and plazas. PT1200 is a powerful LED solution with optional 0-10v dimming, energy-efficient for longlasting outdoor applications. An upper aluminum reflector directs light for wide area coverage. PT1200 is constructed from heavyduty diecast aluminum, providing durability that meets the highest standards. Part of the Lumux area lighting collection, PT1200 is also offered as a wall mount, and is flexible in appliction.

up to 2150 lm

up to 40_W 55_{Im/W}

Content of specification sheet subject to change



DATE:	
PROJECT:	
FIRM:	
CATALOG NO:	
COMMENTS:	

POST TOP

PT1200

PT1200 is area lighting with a classic design, with wall mount and post top mounting options up to 20' high, and broad light distribution.

Ordering Guide

Catalog No.	Wattage	LED Color	Color Temp ¹	Voltage	Finish	Options ²
PT1200	40W	White	2700K 3000K 3500K 4000K	120-277v	Black White Silver Bronze Custom RAL ²	☐ 0-10v Dimming ☐ Photocell ☐ Occupancy Sensor ☐ Integral Battery Pack ☐ GFCI Dual Receptacle

Catalog No.: _

²Consult factory for additional pricing

Performance Specifications		
Flux up to 2150 lm	LER up to 55 lm/W	
Power up to 40W	120-277v input voltage	
Starting temp. rated to -20°F	Photocell & Sensor options	
0-10v Dimming driver option	Integral Battery Pack option	
Lumen Maintenance*: L70 >100K hrs	GFCI Dual Receptacle option	

Environmental Specifications		
	BUG rating: B1-U3-G2	Broad Area Coverage
	CRI 80	Color temperature options
	IP65	ETL listed for wet-locations
	Luminaire EPA: 5 sq.ft.	Marine Grade option
	5-year limited warranty	Made in the USA

Delivered Lumens & Wattage per color temperature:

PT1200 2700K 3000K 3500K 4000K WATTS 1450 lm 1650 lm 1900 lm 2150 lm 40W

For higher lumen packages, please consult the Lumux sales team.

Housing: Heavy-duty construction of corrosion resistant low-copper diecast aluminum, fastened with vandal resistant stainless-steel screws.

Lens: Sealed one-piece, shatter-proof, UV-rated polycarbonate.

Gasket: Closed-cell silicone foam gasket seals out moisture, dust, and insects, for weather-tight operation. IP65 and ETL listed for wet locations.

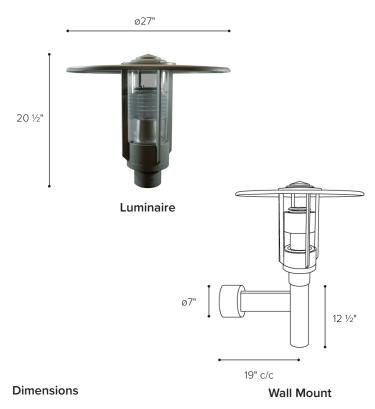
Mounting: Unit is provided as a post top or with a wall mount bracket. The tenon size for the pole is 4 1/8" in diameter and 3 1/4" in depth. Secure pole with galvanized anchor bolts to contractor installed concrete footing.

Installation: Please refer to installation instructions.

Finish: Zinc polyester powder coat finish in black, white, silver, bronze, or any custom RAL color. Consult factory for marine grade or anti-microbial finish.

Light Engine: Constant Current driver powering high quality LEDs, with optional 0-10v dimming.

Integral Battery Pack: Optional 10W IBP integral emergency battery pack provides 1,000 lumens with a 90 minute battery life.



*Lumen Maintenance Report: Forzlux BB10TW Series

- LUMUX LIGHTING -

Content of specification sheet subject to change

¹Consult factory for additional options

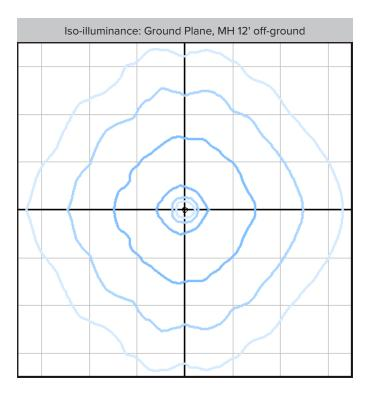
LUMUX

POST TOP

PL1200

Photometry	IESNA: LM-63-2002
TEST: 13387604.01	TEST LAB: UL Verification Svcs.
LUMINAIRE: PT1200	DATE: 2020-06-17
IES Classification: Type VS	Longitudinal Class: Medium
Luminaire Lumens	2161
Luminaire Efficacy Rating (LER)	55
Total Luminaire Watts	39.4113
Upward Waste Light Ratio	0.29
Max. Candela	407.5 (102.5H, 70V)
Max. Cd. < 90° Vertical	407.5 (102.5H, 70V)
Max. Cd. (At 90 Deg. Vert.)	308.6 (14.3% Luminaire)
Max. Cd. (80 to <90 Deg. Vert.)	342.1 (15.8% Luminaire)
Cutoff Classification: n/a	BUG Rating: B1-U3-G2

Technical aspects may change without notice.

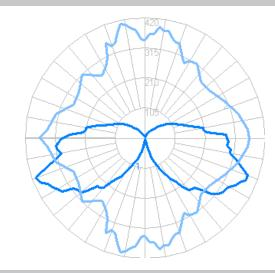


Foot-candles: 0.1, 0.2, 0.5, 1, 2, 5 | Grid spacing 10'

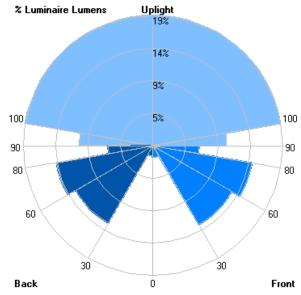
Sample isoilluminance plots. For precise values, use Lumux IES file with photometry software and correct surface reflectances.



<u> </u>	anc	16	ıc



Zonal Lumens			
LCS	Zone	Lumens	%Lum.
FL	(0-30)	95.7	3.3
FM	(30-60)	715.3	24.9
FH	(60-80)	439.7	15.3
FVH	(80-90)	97.8	3.4
BL	(0-30)	95.7	3.3
BM	(30-60)	715.3	24.9
ВН	(60-80)	439.7	15.3
BVH	(80-90)	97.8	3.4
UL	(90-100)	76.9	2.7
UH	(100-180)	99.5	3.5
	Total	2873	100



LUMUX

LUMINAIRES IN THE COLLECTION

AREA LIGHTING & POST TOP LUMINAIRES



Post Top Mount



PT510SC Post Top Mount



PT530SC Post Top Mount



PT1200 Post Mount



PT500SC Post or Wall Mount



PT510SC Post or Wall Mount



PT530SC Post or Wall Mount



PT600 Post Mount



PT500 Post Mount



PT510 Post Mount



PT530 Post Mount



PT1000 Post Mount



PT500 Wall Mount



PT510



PT530 Pendant Mount



PL2014 PL3014 Area Lighting



PT500 Pendant Mount