

INTRODUCING

ULTRA QUIET SWIVEL AND ROLL

Precision ball bearing swivel and wheel provide quieter mobility than competitors' double ball bearing raceway design

SMOOTH ERGONOMIC PERFORMANCE

Make movement easier and improve user satisfaction and safety with Avant's QuikStart wheels

CLEAN + MAINTENANCE FREE

Sealed bearings, non-marking wheels, and integrated thread guards keep out dirt and entangling debris



See the complete Avant family of casters inside.

CAD MODELS AND DATASHEETS WWW.MEDCASTER.COM/AVANT





FEATURES & SPECIFICATIONS:

- Body constructed of glass-filled nylon for high load capacities, durability, and long life.
- QuikStart wheel (70A durometer) is quiet, non-marking, and maintains smooth roll even after brake has been applied for long periods of time.
- 100mm (4"), 125mm (5"), and 150mm (6") models all feature sealed precision ball bearing raceway design, making this caster ergonomically friendly and quieter than dual ball bearing constructions.
- All models feature sealed precision ball bearing wheels and full thread guards to keep out entangling debris and provide superior, quiet mobility.
- Standard color: RAL 7001 (light grey body and total lock pedal); RAL 7011 (dark grey wheel tread and thread guards); RAL 3020 (red total lock pedal); RAL 6024 (green directional lock pedal).

75MM (3") TOP PLATE MODELS

OPTIONS:

- **Total Lock and Directional Lock Brakes** available on 100mm (4"), 125mm (5"), and 150mm (6") sizes. Total lock brake (grey or red) locks both the wheel and swivel section when engaged; directional lock brake (green) locks only the swivel when engaged for easy steering.
- Custom colors, stainless steel componentry, antimicrobial, and antistatic models also available by special order (minimums apply).

TS34

TS37

(TS)

M10 x 25mm

M12 x 38mm

• Extended Brake Pedal available on 100mm (4"), 125mm (5"), and 150mm (6") sizes for applications requiring easier access to engage or disengage brakes-see page 6 for additional details and specifications.



NEL	Top Plate	WHEEL DIAMETER	TREAD WIDTH	LOAD Capacity	OVERALL HEIGHT	SWIVEL Radius	MODEL NUMBER (INSERT FITTING CODE)	FITTING (OPTIONS
SWI	aB	75mm (3")	25mm (1")	80kg (176lbs)	115.5mm (4.5")	64.5mm (2.54'')	AV03QRP100SW	Top Plate: TP01, TP05, (Plate size and bolt patterns sh	

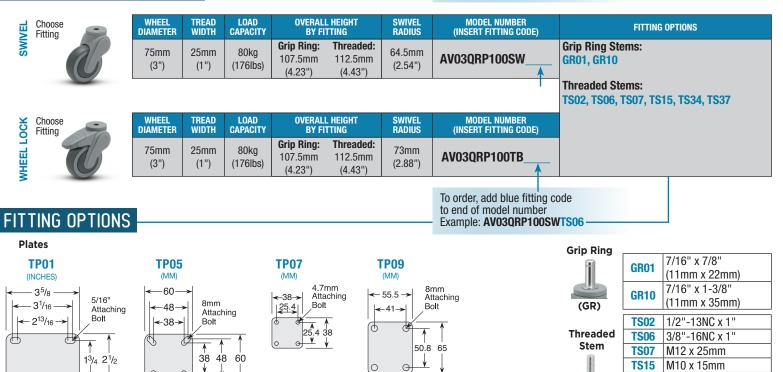
Top Plate		WHEEL DIAMETER	TREAD WIDTH	LOAD Capacity	OVERALL HEIGHT	SWIVEL Radius	MODEL NUMBER (INSERT FITTING CODE)	FITTING C	OPTIONS
	75mm (3")	25mm (1")	80kg (176lbs)	115.5mm (4.5")	73mm (2.88")	AV03QRP100TB	Top Plate: TP01, TP05, (Plate size and bolt patterns sh		
>								·	

75MM (3") STEM MODELS

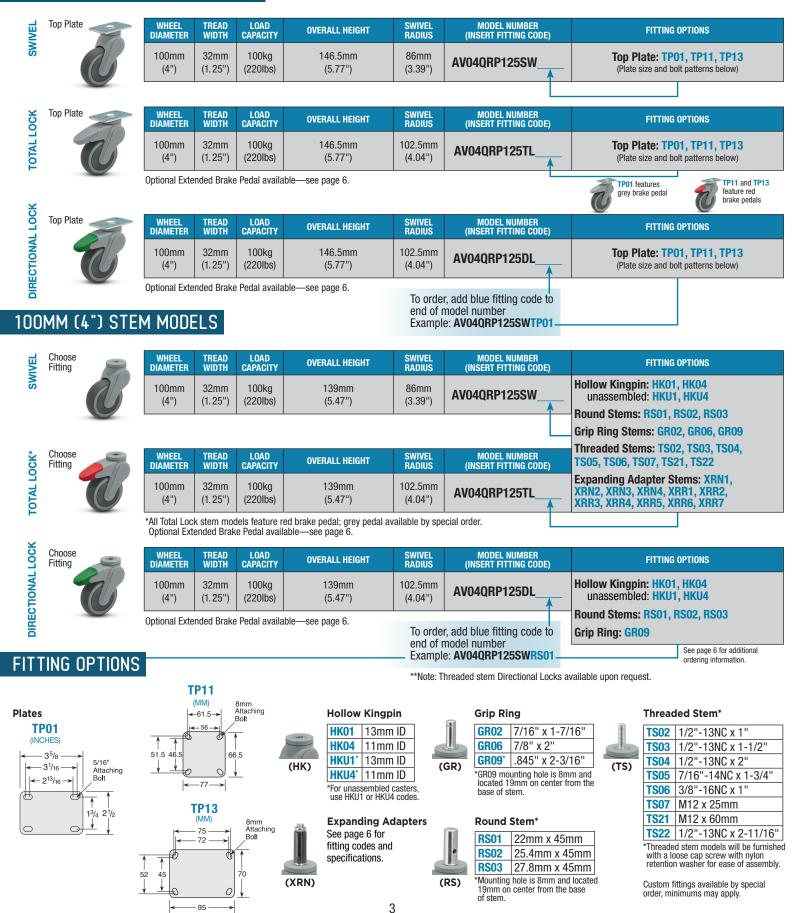
 \rightarrow

 \frown

To order, add blue fitting code to end of model number Example: **AV03QRP100SWTP01**

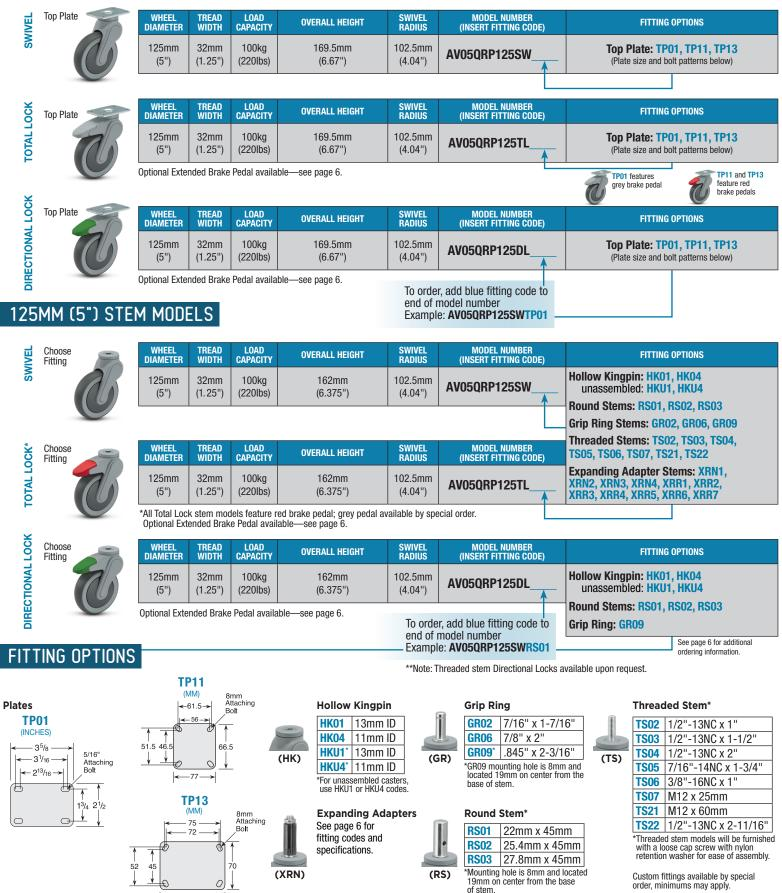


100MM (4") TOP PLATE MODELS



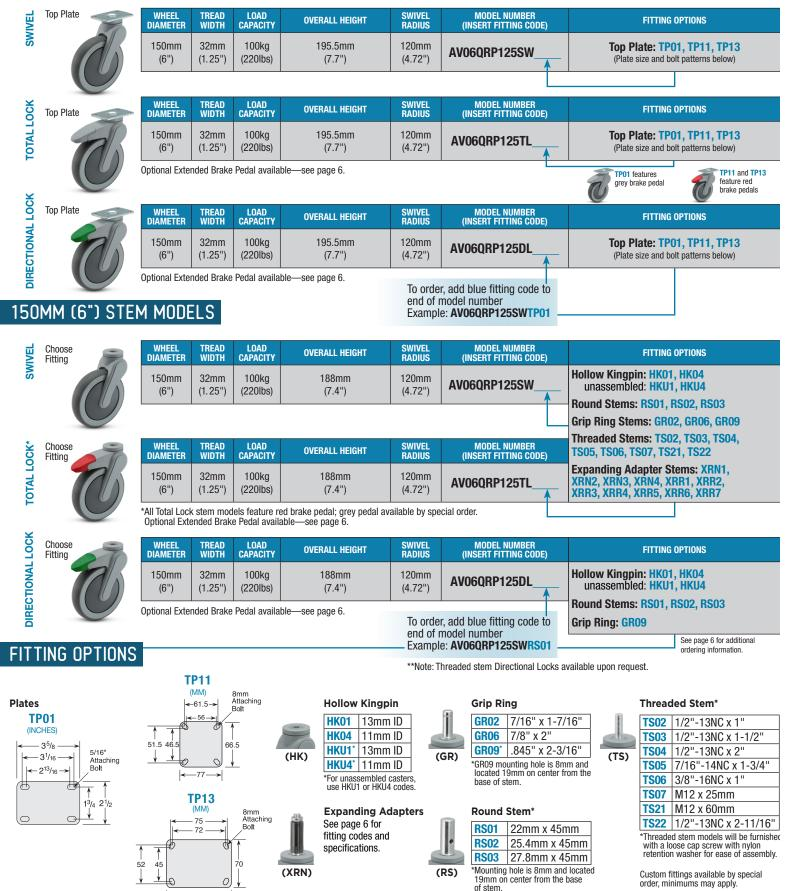


125MM (5") TOP PLATE MODELS





150MM (6") TOP PLATE MODELS





EXPANDING ADAPTER OPTIONS:100MM (4"), 125MM (5"), AND 150MM (6") MODELS

Directional Lock casters are not compatible with expanding adapter stems.

Fitting Imperial Expansion Range Metric Expansion Range (length is approx. 2.25") (length is approx. 57mr

Round Nylon Expanding Adapters

(XRN)

XRN1	.70"–.78"	17.8–19.7mm
XRN2	.78"–.85"	19.8–21.7mm
XRN3	.86"–.97"	21.8–24.7mm
XRN4	.97"–1.13"	24.8–28.7mm
XRN5	1.14"–1.29"	28.8–32.7mm

19.6-20.9mm

29.6-32.7mm

34.6-37.0mm

Square Nylon Expanding Adapters

XSN1 .78"-.81"

XSN7 1.16"-1.29'

XSN9 1.36"-1.46"

T	
-	
(XSN)	

XSN2 .83"-.87" 21.0-21.9mm XSN3 .88"-.94" 22.0-24.0mm XSN5 .985"-1.12" 25.8-28.5mm XSN6 1.13"-1.16" 28.6-29.5mm

(XSN)	

(XRR)

Round Rubber Expanding Adapters

XRR1	.75"–.81"	19.04–20.62mm
XRR2	.88"–.94"	22.21-23.79mm
XRR3	1.0"-1.06"	25.4–26.99mm
XRR4	1.13"–1.19"	28.7–30.23mm
XRR5	1.25"–1.31"	31.75–33.27mm
XRR6	1.38"–1.44"	35.05–36.57mm
XRR7	1.5"-1.56"	38.1-39.62mm
XRR8	1.63"–1.69"	41.4-42.93mm

To order, add fitting code to end of model numbers shown on pages 3-5.

EXTENDED BRAKE PEDAL

The need for extra access to the brake pedal is necessary in certain applications. For this reason, we also have the Extended Brake Pedal available on 100mm (4"), 125mm (5"), and 150mm (6") sizes. The Extended Brake Pedal allows for easier access to release the brake when the equipment or a bumper restricts access to the standard brake pedal. Please contact factory for ordering information.

Extended Brake Swivel Radius

Wheel Diameter	Total Lock & Directional Lock Swivel Radius
100mm (4")	113mm (4.45")
125mm (5")	113mm (4.45")
150mm (6")	123mm (4.84")



DIRECTIONAL LOCK

**Directional Lock casters with RS01, RS02, RS03, and GR09 all come standard with the mounting hole in line with the caster's direction of travel when engaged. The hole location can also be set at 90 degrees to the direction of travel. This must be noted by adding @90 to the end of the part number.

FREE CAD MODELS & DATASHEETS EXPLORE • DOWNLOAD • SHARE



Configure any catalog item and download in your native CAD format

- Share models and datasheets with your entire team
- Submit quote requests instantly





For additional information, please contact any Colson Group USA sales representative.

