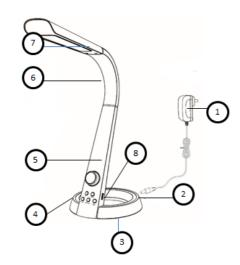
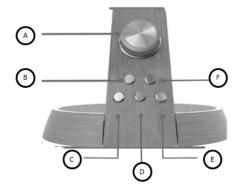
Owner's Manual



LED Desk Lamp RDL-110U

Product Overview





- Power Adapter
- 2. Adapter Plug Input
- Lamp Base
- 4. Controls
- 5 Arm
- 6. Adjustable Neck
- 7. LED Light
- 8. USB Output

- A. Stepless Dimming Knob
- B. Light Temperature Button
- C. Selectable Night Light Color Button
- D. Night Light Dimming Button
- E. ON/OFF Night Light Button
- F. ON/OFF Desk Lamp Button

Safety Warning

To reduce the risk of fire, electric shock or injury

- 1. Unplug the adapter if not in use for a long period of time.
- 2. Do not place your hands on the LED light, as this will become hot when in use.
- 3. Do not use with an extension cord.
- 4. Do not try to alter the plug.
- 5. Please use only indoors.
- 6. Do not look directly at the LED light to avoid damage to eyes.
- 7. Do not cover the product with a cloth, paper, or easily flammable material.
- 8. Place on a stable surface.
- If light is off or flickering, please check if adapter and DC connection socket is secure. If they are and problem continues, please contact Royal Sovereign.

This instruction sheet is not meant to cover all possible conditions and situations that may occur. Caution and care must be used with any electrical product.

Cleaning

Before cleaning:

- 1. Ensure the LED Desk Lamp is unplugged
- 2. Use a damp cloth to clean the unit.
- 3. Do not immerse the unit in water.
- 4. Do not use detergent or abrasives for cleaning.

Operation

- 1. Place the LED Desk lamp at the desired location on a desk or table.
- 2. Place the power adapter plug into the power adapter input.
- 3. Connect the supplied power adapter into an electrical outlet.
- 4. Turn ON/OFF the desk lamp (F)
- 5. Use the control buttons to adjust: (A) Brightness (B) Light Temperature (Warm, Bright or Daylight)
- Press the Night Light ON/OFF button (É) to turn ON or OFF.
 Customize the setting using the color night light button (C) and dimming brightness button (D).
- 7. Carefully adjust the tilt adjusting head to the desired position.

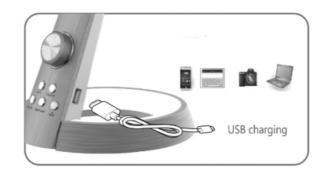




Read and Save These Instructions

USB Charging

Use the USB output to charge a phone, iPad, camera and more.



Specifications

Feature	RDL-110U
Light Output	450 Lumens
Input Power	8 Watts
Light Color/Temperature	3000K, 4300K, 6300K
Material	ABS
USB	5V, 2.1A
Light Modes	Warm, Bright, Daylight
Night Light	3 Mode Dimming, 4 Colors
Adapter	100-240V AC 50/60 Hz
Dimensions	7" x 7" x 22" (180 x 180 x 560mm)
Weight	1.8 lbs. (0.8kg)

Warranty

Royal Sovereign warrants this product to be free from defects in material and workmanship. Our obligation under this warranty is limited to the repair or replacement, free of charge, when delivered to an authorized Royal Sovereign service center, of any defective part(s) thereof, other than parts damaged in transit.

This warranty is in effect to the original purchaser, for a period of one year from the date of purchase and is not transferable.

This warranty shall apply only if the product is used in accordance with the factory provided instructions which accompany it.

Exclusions

This warranty excludes and does not cover defects, malfunctions or failures of this product, caused by repairs by unauthorized persons or service centers, mishandling, improper installation, modification or unreasonable use including incorrect voltage, acts of God, or failure to provide reasonable and necessary maintenance. This warranty is in lieu of any and all expressed warranties. In no event shall Royal Sovereign be liable for consequential or incidental damages. This limitation would not apply if you live in a location that does not permit the exclusion of limitation of incidental or consequential damages.

ROYAL SOVEREIGN INTERNATIONAL. INC.

2 Volvo Dr., Rockleigh, NJ 07647 USA TEL: +1) 800-397-1025

Email: info@royalsovereign.com

Because our products are subject to continuous improvement, Royal Sovereign reserves the right to modify product design and specification without notice and without incurring any obligation E&OE.