

Bronco Center Console Molle Panels Installation Instructions

Thank you for purchasing this product!

Installation Notes:

- This kit is designed to fit a 2021-Current Ford Bronco 2 and 4 door
- This kit will not fit a manual transmission
- Refer to the factory service manual for removal of any factory components
- This kit will not fit a Bronco Sport

Tools required:

- Auto Trim Tool
- 3MM Allen Socket
- 4MM Allen Socket
- T30 Torx Socket
- 7MM Socket
- Ratchet


Contents of each box

Bill Of Materials for B4WK12799D		
QTY	Part Number	Description
1	B4W125173P	Bronco Center Console Molle Panel Passenger Powder Coated
1	B4W125174P	Bronco Center Console Molle Panel Driver Powder Coated
1	B4WK12796P	Bronco Center Console Molle Panel Strap Assembly Powder Coated
2	90176A166	Nylon Unthreaded Spacers 1/2" OD, 7/8" Long, Black
2	.60C400KBC/A27380	M6-1X40 Button Soc Cap Screw Stainless
2	.60C100KBC/A27380	M61X10 Button Soc Cap Screw Stainless
2	.50C400KBC/A27380	M58X40 Button Soc Cap Screw Stainless

Step 1:Park the vehicle on a level surface using an auto trim tool and pry out the plug under each side of the

dash as shown below.





Step 2:Remove the bolt under the covers removed in step 1.






Step 3:

Remove the 2 bolts holding the passenger center console handle as shown below.



Step 4:


Install the passenger side panel and strap assembly as shown below the panels will go on top of the handle.



AJM 7/14/23

Step 5:

Install the driver side panel to the strap and to the bronco as shown below.



Congratulations! You Have finished the installation of the Barnes4wd Bronco Center Console Molle Panels

Professional Services Disclaimer:

The content of all pages of this website (collectively, the "Website"), such as text, graphics, images, information and other material (collectively, "Content") is for informational purposes only. Any information furnished on this Website is not intended nor implied to be automotive advice and is not intended to replace personal consultation with a qualified automotive service technician, mechanic, or similar automotive professional.

Barnes 4WD has not examined the Content for accuracy, timeliness, completeness, appropriateness, or helpfulness. Barnes 4WD does not endorse any specific tests, products, procedures, opinions, or other information that may be mentioned on this Website. Your reliance upon information and Content obtained by you at or through this Website is solely at your own risk. IN NO EVENT SHALL BARNES 4WD BE LIABLE OR OTHERWISE RESPONSIBLE FOR ANY DAMAGE OR INJURY (INCLUDING DEATH) TO YOU, OTHER PERSONS, OR PROPERTY ARISING FROM ANY USE OF ANY PRODUCT, INFORMATION, IDEA, OR INSTRUCTION CONTAINED IN THE CONTENT.

BARNES 4WD DOES NOT MAKE ANY REPRESENTATION OR WARRANTY, EXPRESS OR IMPLIED, AT LAW OR IN EQUITY, WITH RESPECT TO ANY PRODUCT FEATURED ON THE WEBSITE, INCLUDING WITHOUT LIMITATION WITH RESPECT TO MERCHANTABILITY, FITNESS FOR ANY PARTICULAR PURPOSE, VALUE, VALIDITY, OR ENFORCEABILITY, AND ANY AND ALL SUCH OTHER REPRESENTATIONS OR WARRANTIES ARE HEREBY EXPRESSLY DISCLAIMED.