PANPASTELS

KNOWI FDGE GUIDE

Fun Stampers Journey is excited to partner with PanPastels. We are the first Direct Sales crafting company to offer a crafting collaboration such as this

PanPastels are an artist quality soft pastel that comes in a uniquely designed pan tray. PanPastels are a dry color application that applies like a fluid paint. Each color pan offers a concentrated pigment color that stays true to color even when exposed to light and are fully erasable. These unique qualities offer countless color palette combinations when mixed together.


The Fun Stampers Journey PanPastels are individually packaged in four color family combinations. Each color combination comes ready to use with its own Sofft Tools. We have also added an additional single PanPastel to each color palette.




In addition to these color rich combinations, we offer three add-on options:



A special tools add-on is also available:















PANPASTELS 101

KNOWLEDGE GUIDE



 Use PanPastel colors "dry" for the benefits of wet paint without the hassle and very low dust for a cleaner, more pleasant working environment



- Apply with no drying or preparation time needed. Simply lift the color from the pan using a Sofft Tool to start painting immediately
- The pigment color formulation blends beautifully for endless color blending options
- Apply and mix (dry) pastel color just like paint; no solvents, water or other special mediums are needed
- To set colors on project, buff with paper towel; this will burnish color into the cardstock
- PanPastels are a very forgiving medium. Use any eraser to correct mistakes or remove the color. An eraser can also be used to create highlights and for subtractive drawing techniques.

CARE

 If a bit of one color accidentally gets mixed with another color inside a pan, simply wipe off the incorrect color and continue using

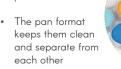


 Clean sponges by simply running them under water

STORAGE

 PanPastels arrive in a unique and convenient pan format and placed into a palette tray for ease of transport







- The PanPastel pans thread on top of each other making it easy to store and organize
- Each pan palette comes with one lid to assist with removing individual pans to use when stacked

TRY THIS!

Ink Resist
 Stamp image onto
 cardstock using
 Clear Pigment
 Ink and sponge
 PanPastel
 color over image



- Stenciling
 Place stencil on top of cardstock/base
 and sponge PanPastel over stencil
- Ombre
 Sponge multiple colors right next to each
 other and easily blend the colors together











