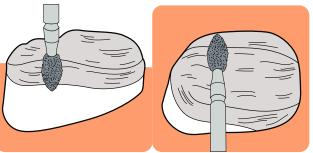
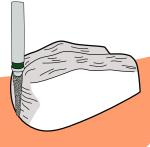
NuSmile Bio Flx® POSTERIOR PREP GUIDE







Reduce buccal and lingual occlusal third of clinical crown - football diamond



Break proximal contact with the adjacent teeth by ~1.0mm, creating a feather edge gingival margin - tip of

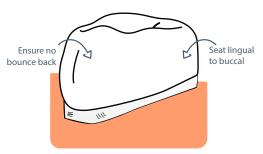




Remove buccal bulges and lingual convexities while maintaining a snug fit



All line and point angles should be rounded and smoothed



The crown should not actively bounce back after fully seating, and the margin should be placed 0.5-1.0mm subgingivally. THE BIOFLX CROWN SHOULD NEVER BE THE FIRST POINT OF CONTACT IN OCCLUSION.



Self-setting RMGI (FujiCEM® 21) or GI (Fuji I®1, Ketac™2) may be used to cement the crown

MKT-NSBFQSKIL Rev 0

REF LOT