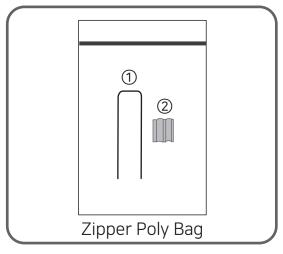
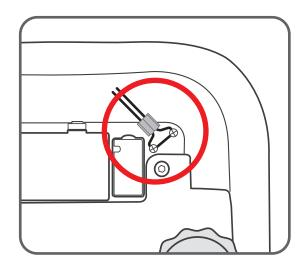
HOW TO SEALING

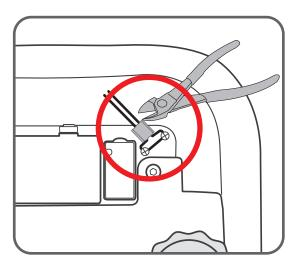


Component

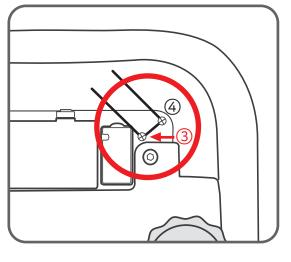
- ① Sealing Wire
- ② Al Sealing Bar



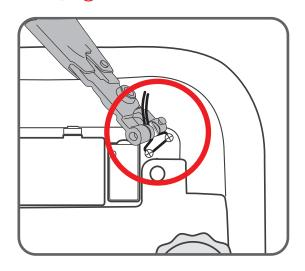
1 Input Al Sealing Bar to Sealing Wire



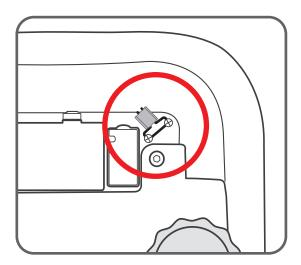
O4 Cut the edge side with Nipper after Pressing



Input the Sealing Wire to the hole of Sealing Bolt ③ ④※ ③ CALIBRATION BOLT



O3 Press strongly Al Sealing bar with Sealing Wrench



Sealing completed.
Be care on the edge side of wire
Make it smooth to avoid damage