

Objective

Each player starts and ends the game with a secret Stalk Portfolio of Flower tokens. At the end of the game, the player with the most valuable Stalk Portfolio wins.

Components



Garden Board



Market Board



125 Double-Sided Flower Tokens

(25 of Each Flower Token)



5 Stalk Value Tokens (5 Unique Flowers)



5 Garden Sheds

(Privacy Screens)



5 Reference Cards



20 Seedy Business Tokens



Pad of Score Sheets



Greenhouse & Compost Bags





3 Player Setup Example

1

Place the Garden and Market boards in the center of the table. The Market board can be off to the side.



Market Board



Stack all 5 Stalk Value tokens on the Market Track at space 0.

2

Put all the Flower tokens into the Greenhouse bag, mix and set the bag to the left of the Stalk Exchange.

4

Players set a Garden Shed and a Reference card in front of them.

Tip: Don't break down the Garden Sheds after each play; the sheds are designed to nest and the box is designed so sheds can be stored away assembled.

5


Players form their Stalk Portfolio by drawing Flower tokens and putting them in their shed:

2-3 Players = 12 Flower tokens each **4 Players** = 10 Flower tokens each

5 Players = 8 Flower tokens each

Keep your Flower tokens hidden from the other players.

Tip: Stacking flowers of each type will aid in allowing more privacy of your Stalk Portfolio.







Gameplay Overview

Players take turns in a clockwise order. A player's turn is divided into 2 phases, **Action** and then **Upkeep**.

All decisions are made during the Action phase. The Upkeep phase resolves those choices.

After a turn where a game end condition is met (see pages 10-11), the players reveal their Stalk Portfolios, compare values, and determine a winner.

Action Phase (Decisions)

Basic Actions (2 per turn)

- 1 Plant
- Swap

Optional Actions

- 3 Seedy Business
 - Extra Plant
 - Extra Swap
 - Flush the Exchange



- 1 Harvest Flowers
- 2 Bloom Bulbs
- 3 Update Stalk Values
- 4 Move the Stalk Exchange







A player MUST do 2 Basic Actions during this phase of their turn. There are 2 types of Basic Actions players may do; Plant and Swap. Players may do all their actions in any order they like and they may mix or repeat their actions.

A player may also spend their Seedy Business tokens to complete extra actions on their turn.

Plant (Basic Action)

A player chooses a Flower token on the Stalk Exchange and places it in any unoccupied space in the Garden, Bulb side up.





Planting a Snowdrop from the Stalk Exchange, Bulb side up.

2 Swap (Basic Action)

A player takes a Flower token from the Stalk Exchange, adds it to their Stalk Portfolio, and then replaces it with a different type of Flower token from their Portfolio.



3 Seedy Business (Optional Actions)

If a player has Seedy Business tokens to spend, they may take extra actions in addition to their Basic Actions at any point during the Action Phase. Players place spent Seedy Business tokens in front of their screen. You may spend as many of your Seedy Business tokens as you want in a single turn, but you can't get more during the game so spend them wisely.

Extra Planting 1

A player may spend a Seedy Business token to do an extra Plant action.

Extra Swaps 2

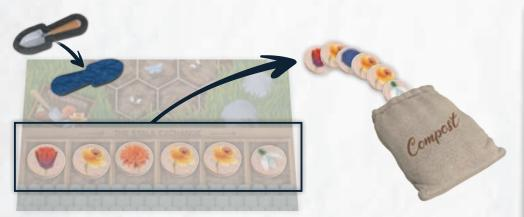
A player may spend a Seedy Business token to do an extra Swap action.

Flush the Exchange



A player may spend a Seedy Business token to move all Flowers on the Stalk Exchange to the Compost bag. After doing so, **the player places their Seedy Business tokens in front of their shed, blue side facing up**. Then, refill the entire Stalk Exchange with random Flower tokens from the Greenhouse bag.

A note from the designer: Flushing the Stalk Exchange gives the active player a chance to Swap for better Flowers, exert more control over which Flower tokens the next player has access to on their turn, and even hasten the game's ending.



Flushing the Exchange



Important: A player may only do the **Flush the Exchange** action once per game. To track this, players flip the token spent on the Flush the Exchange action to its blue side when they put it in front of their screen.

Flush the Exchange FAQs

I just did the Flush the Exchange action and the Greenhouse bag was empty before I could replace all the Flower tokens on the Stalk Exchange—what should I do?
Replace as many Flower tokens as possible and finish the turn.
The game will end at the end of that turn.

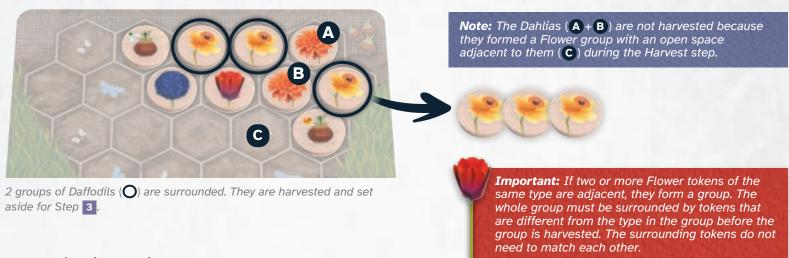
What if I flushed all the Flower tokens off the Stalk Exchange and the Greenhouse bag is empty? If it is no longer possible to take any actions, move onto the Upkeep phase.

2 Upkeep Phase

This phase MAY have up to 4 steps. Only do Steps 1-3 if the conditions in the Garden require them to be done. Step 4 is the only step in the Upkeep phase that happens every turn.

1 Harvest Flowers

If any Flower tokens or Flower groups are surrounded, remove them from the Garden and set them aside for Step 3.



Harvesting in Detail

If a Flower token or a Flower group is surrounded on all sides by different Flower types, Bulbs, and/or the borders of the Garden, they MUST be harvested during Step 1 of the Upkeep Phase.

All harvesting happens simultaneously. If multiple Flower types and/or Flower groups are surrounded at the same time, ALL the surrounded Flowers are removed from the Garden at the same time.



The two Tulips (A+B), Globemaster (C), and Daffodil (D) are all surrounded by different flowers and/or Bulbs.

Even though the Flower tiles in these spaces were distinct types and groups, all of these flowers in spaces (A), (3), (6) and (1) were harvested simultaneously leaving nothing behind.

2 Bloom Bulbs

Flip over all Bulbs with at least one empty hexagon space around them.



The Bulbs $(\mathbf{D} + \mathbf{E})$ will both Bloom because they have empty spaces around them (\mathbf{O}) .

Upkeep Phase: Step 3 FAQ


During the Upkeep phase, why doesn't Step 3, Update Stalk Values happen immediately after Step 1, Harvest Flowers?

In many games there is a big harvest where a lot of Flower tokens are removed from the Garden all at once. In those moments, it's important to make sure that every token you need to harvest is removed from the Garden BEFORE blooming any Bulbs. It's easier to lose track if you do not complete the steps in order.

2 Bloom Bulbs (Continued)

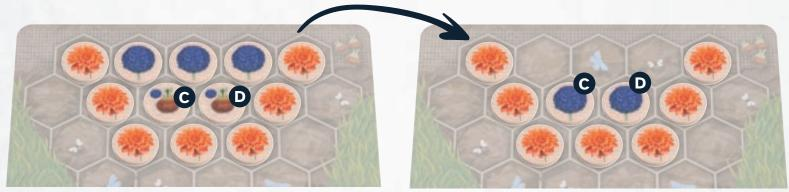
Bulbs in Detail

All Flowers are planted as Bulbs, but Bulbs are never harvested. While a Flower token is flipped to its Bulb side, it's an obstruction to all Flower tokens regardless of what kind of Flower it will be when it blooms.



Even though both of these Bulbs will become Snowdrops, only Bulb (A) can bloom. Bulb (B) is surrounded and must stay a Bulb for now.

Players can never harvest Flowers the same turn they are planted. This is because the bulbs will not bloom until after the Harvest step (1) of the Upkeep is completed.



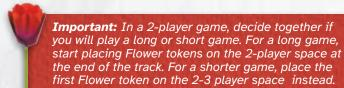
The Globemaster Bulbs \bigcirc + \bigcirc were planted into a situation that triggered the harvest of another group of Globemasters.

However, \bigcirc + \bigcirc can only bloom AFTER the harvest is complete, meaning \bigcirc + \bigcirc can't be harvested on this turn.

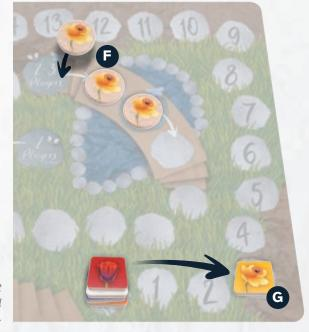
3 Update Stalk Values

Take all of the Flower tokens harvested in Step 1 and put them on the far end of the Market Track, starting at the indicated player count (F), and fill them in towards the other end. For every Flower token added to the Market Track, advance the matching Stalk Value token one step in value (G).

TIP: If you're ever uncertain of what Flower's Stalk Value should be during play, count the number of its harvested Flower tokens on the Market Track. They match!



The 3 Daffodil tokens are placed on the Market Track with the first one being placed on top of the 2-3 Player stone (F). The Daffodil Stalk Market Value token advances 3 spaces (G).



2 Upkeep Phase (Continued)

4 Move the Stalk Exchange

Move the rightmost flower on the Stalk Exchange into the Compost bag (H). Then shift the remaining Flower tokens as far right as possible (1). Lastly, refill the Stalk Exchange from the Greenhouse Bag (1).



There are two ways for the game to end:

- 1 The Harvested Flower tokens meet or pass the highest Stalk Value token on the Market track.
- 2 The Greenhouse bag is emptied.

If either one of these triggers occurs during a player's turn, it represents a Market Crash and the game ends after the active player's turn; followed by 1 Bust and 2 Final Scoring.

Bust (Finalize Stalk Values)
Before Final Scoring, check the Stalk Value track. The highest valued flower loses half of its value rounded-up.



Tulips had the highest Stalk Value (9) when the game ended so they busted.



After rounding up the final Tulip Stalk Value is $5 (9:2 = 4.5 \Rightarrow 5)$.

Game End (Continued)

2 Final Scoring

When the Stalk Values are finalized, all players reveal their Stalk Portfolios. Each player determines their score by multiplying each Flower token in their Stalk Portfolio by its Stalk Value and totaling those results. Score Pads are included to make this easier.

The player with the most points wins. If there is a tie, the tied players compare the number of the most valuable flower(s) in their portfolio. Whoever has more wins. If there is still a tie, compare the next most valuable flower types until the tie is broken. If there is still a tie, the tied players share the victory.

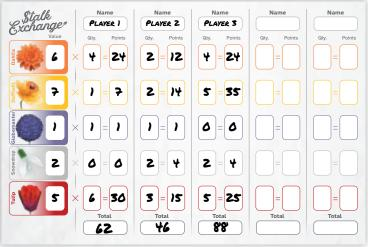
After the Bust, the **Stalk Values** of the Flowers are as follows:



The players have **Stalk Portfolios** that look like this:



Scoring Example





Credits

Game Design: Christopher Chan

Papercraft Artwork and Photography: Diana Beltrán Herrera

The Op Hobby Games Team:

Pat Marino (Hub Director), Carol Johnston (Brand Management), Adam Sblendorio (Creative Director), Arlo Hitzemann (Graphic Design & Art Direction), Emily Sim, Molly Varela, Paul May (Production), and Andrew Esposito (Marketing)

Playtesters:

Gil Hova, David Gordon, Tam Myang, Jonathon Gilmour-Long, Daniel Newman, Rocco Privetera, Alex Mont, Andy Juell, Chris Backe, Evan Raitt, Jack Rosetree, Drew Edwards, NYC Playtest, The Unpub community, The Remote Playtesting (RPT) community, Laura Booth-Chan, Caitlin Chan, Nick Chan, Michaela Chan, Patrick Phillips, and Jennifer Ng



Stalk Exchange, The Op, and USAOPOLY are trademarks of USAopoly, Inc., © 2024 USAopoly, Inc. All Rights Reserved. Designed & manufactured by USAOPOLY, Inc. 5999 Avenida Encinas, Ste. 150, Carlsbad, CA 92008, USA. WARNING: Choking Hazard - contains small parts. Not intended for children under 36 months. MADE IN CHINA. Colors and parts may vary from those pictured.

The**Op**Games.com 💃

Gameplay Summary

- 1 Action Phase (Page 6)
 - Players MUST take 2 Basic Actions.
 - Players MAY take as many Optional Actions as they have Seedy Business tokens to spend.
 - Players **MAY** do all their actions in any order and/or combination they like.

Basic Actions (Page 6)

1 Plant a Flower token from the Stalk Exchange in any unoccupied space in the Garden, Bulb side up.



2 Swap a Flower token on the Stalk Exchange with a Flower from your Stalk Portfolio.



Optional Actions (Page 7)

- Seedy Trades
 - Extra Plant
 - Extra Swap
 - Flush the Exchange (Once per player per game!)
 Dump all Flower tokens on the Stalk Exchange into the Compost bag. Replace those tokens immediately with new Flower tokens from the Greenhouse bag.

2 Upkeep Phase (Page 8)

This phase **MAY** have up to 4 steps. Only do Steps 1 to 3 if the conditions in the Garden require them to be done. Step 4 is the only step in the Upkeep phase that happens every turn.

1 Harvest Flowers

If any Flower tokens or Flower groups are surrounded, remove them from the Garden and set them aside for Step 3.



2 Bloom Bulbs

Flip over all Bulbs with at least one empty hexagon space around them.



2 Upkeep Phase (Continued)

3 Update Stalk Values

Take all of the Flower tokens harvested in Step 1 and put them on the far end of the Market Track. For every Flower token added to the Market Track, advance the matching Stalk Value token one step in value.



TIP: If you're ever uncertain of what Flower's Stalk Value should be during play, count the number of its harvested Flower tokens on the Market Track. They match!

4 Move the Stalk Exchange

The rightmost Flower token goes to the Compost bag. Refill the Stalk Exchange with new Flower tokens from the Greenhouse bag.



Game End (Page 10)

There are two ways for the game to end:

- The Harvested Flower tokens meet or pass the highest Stalk Value token on the Market track.
- 2 The Greenhouse bag is emptied.

Finish the turn then **Bust** the highest valued Flower Stalk (or Stalks, in the event of a tie) to half of its value, rounded-up. Lastly, perform **Final Scoring**.