







iOS/Android App

# <u>EPC-2-D</u>

Emergency Power Control For 0-10V & DALI Dimmable Loads

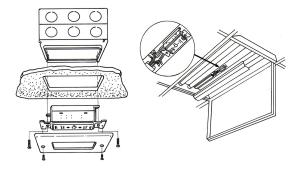
Project:

Model No .:

Comments:



## MOUNTING









| roject:         |
|-----------------|
| leference Type: |
| em Code:        |
| ate:            |
| lotes:          |
|                 |

# APPLICATION

In the past, emergency lights were kept on 24 hours a day to meet life safety codes. Now, you can use a UL 924 listed Emergency Power Control, Model EPC-2-D, to convert normal light fixtures into approved emergency lights. The EPC-2-D saves energy and money while ensuring compliance with both life safety and energy codes.

During normal operation, the same dimmer, occupancy sensor, dimming panel, or lighting control can switch and dim normal and emergency fixtures on and off simultaneously.

During a utility power interruption, the EPC-2-D automatically bypasses the normal lighting controls, turning the emergency lights ON at full brightness, regardless of dimmer position.

The EPC-2-D is ceiling or wall mounted in a junction box with a single gang plaster ring and is usually located in the area where the emergency fixtures are installed.

#### **FEATURES**

- Isolated 0-10V relay contact ensures full brightness during utility power interruption, regardless of dimmer model.
- Unique, Patented Automatic Diagnostic When the room switch is turned off, the EPC-2-D will run a 2.5 self-test routine, verifying that the emergency power source was available and that the EPC-2-D, ballast, and lamp(s) are all functioning correctly. This feature eliminates the need for time-consuming and costly manual monthly testing and is approved for this purpose. This also allows the unit to be installed in remote or inaccessible locations, because the unit does not rely on access to its manual test switch.
- Fire Alarm, Remote Test & 0-10V Dimming Option
- Utility & Emergency Power Indicator LED's
- Slim, attractive flush mount profile allows easy access to manual test switch and LED's.



EN





EN



www.casambi.com





iOS/Android App



Project:

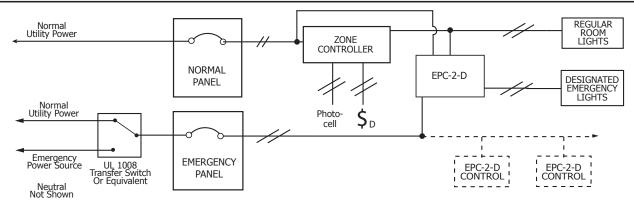
Reference Type:

Item Code:

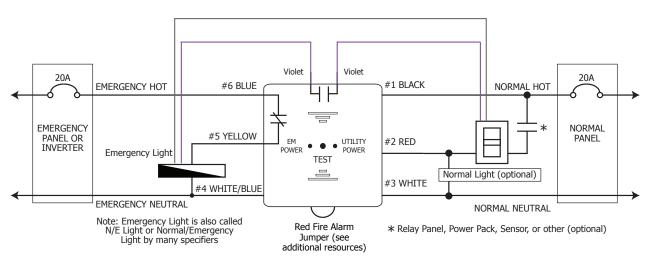
Date:

Notes:

#### SINGLE LINE DRAWING



## WIRING DIAGRAM



#### **SPECIFICATIONS**

| E<br>L<br>E | MODEL NO.           | EPC-2-D                     | Γ |
|-------------|---------------------|-----------------------------|---|
|             | SENSING INPUT       | 120V - 277V                 |   |
| C<br>T      | LOAD RATING         | 120V - 277V (20A)           |   |
| RI          | BALLAST LOAD RATING | 20A (120-277V)              |   |
| Ē           | INCANDESCENT LOAD   | 1200W (120V) / 1500W (277V) |   |
| î           | WARRANTY            | 5 Year Replacement Warranty |   |

## **ORDERING INFORMATION**

# EPC-2-D

|        | MOUNTING                | 4 11/10// Transfers Devent single serve alerter |
|--------|-------------------------|---|
| E<br>C | MOUNTING                | 4-11/16" Junction Box w/ single gang plaster    |
|        | RATING                  | UL94-5VA  |
| H<br>A | SHIPPING WEIGHT / COLOR | 12 oz. / White                                  |
| N<br>I | TEMPERATURE             | 32ºF - 140ºF (0ºC - 60ºC)                       |
| C<br>A | FLUSH MOUNTED SIZE      | Single Gang Size                                |
| L      | BODY SIZE               | 1.7" x 3" x 1.2" (W x H x D body)               |

## **ADDITIONAL RESOURCES**

- Installation Sheet
- FAQ Sheet
- Alternative Wiring Sheet
- Terms & Conditions/Warranty Information
- Fire Alarm Tie-In/Override https://www.lvscontrols.com/blog/ul92fai