
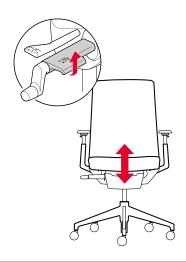
HAWORTH[®]

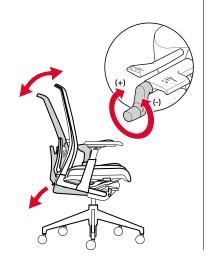
Very Task Seating



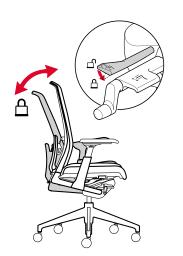




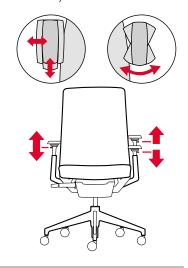
2. Tension control



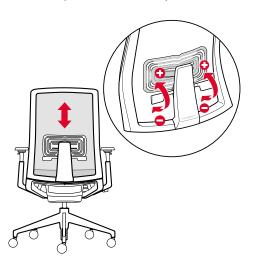
3. Back stop



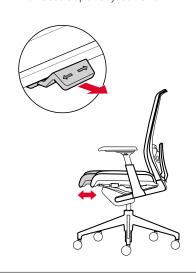
4. Adjustment of armrests

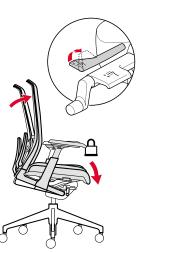






6. Seat depth adjustment

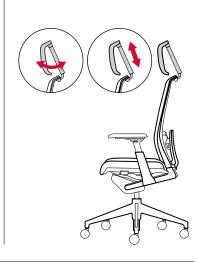




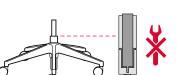
7. Forward tilt



8. Headrest-Adjustment























Upholstery care: Haworth textiles are comfortable

due to their air permeability and absorbant qualities.

or vacuum occasionally. To remove stains or to

Brush off dried foam residue thoroughly.

brighten up the colours, use an appropriate spray

cleaner, following the manufacturer's instructions.







Leather care: Care is hardly necessary - a natural patina is desirable. Dust leather furnishings To maintain the appearance of the upholstery, brush regularly with a soft cloth. In case of heavy soiling, use a damp, not wet, chamois leather or cloth dipped in a lukewarm mild soap solution.







