**SPROLINC®** 

**CREATIVE VIDEO REVOLUTION** 



MODULAR VIDEO WALL CONTROLLER
3D/4K PIXEL-TO-PIXEL LARGE SCALE SOLUTION

### **FEATURES**

- Customize Output Resolution by Module
- EDID Management
- 3D Splicing and Switching
- Pixel-to-Pixel Splicing of Multi-channel 4K Input
- Visualization Software

- IPAD Control
- Projection Edge Blending
- Display up to 8 Layers by Single Port
- Expandable I/O slots
- Redundant Power Supply

### MAIN FUNCTION

#### **Customize Output Resolution by Module**

Each installed module can be independently configured for resolution within 3840 in horizontal and 2048 in vertical. One unit Support multiple Screen with different resolution.



#### **Visualization Software**

Input & Output virtual preview by software. Ideal for real-time editing.



### **3D Splicing**

Support left and right eye 3D splicing mode, 120HZ input and output 3D splicing mode. With internal Genlock 3D seamless split fusion, Switching between 2D and 3D switching between 2D and 3D mode could be done by software.



#### Control through iPad

Wireless control via iPAD, support different preset switching. Offer Open API for third party control.







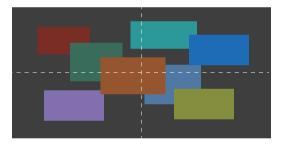
### **EDID Management**

Customize input EDID: Support program PC to identify customized resolution, makes "Pixel by Pixel" much easier




### Display up to 8 Layers by Single Port

One single port of the output module supports 8 images at the same time. Total 8 layers processing, support any overlaping at any position on the video wall.



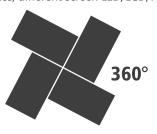
### 4K Pixel-to-Pixel Splicing

support multi-channel 4K input to realize wide range screen pixel to pixel splicing with internal Genlock Sync.




### 0-360° degree rotation splicing

Support any degree (0-360°) rotation splicing between different sizes, different screen LED/LCD/Projectors.





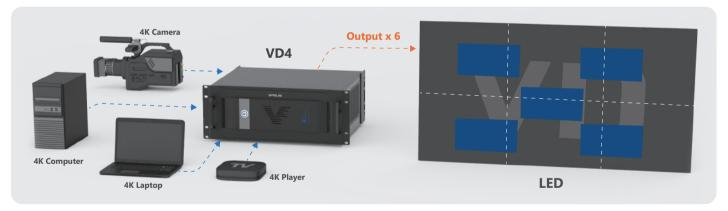
Solution 1: One input to multiple outputs in scaling mode



Solution 2: Multiple inputs and outputs in pixel to pixel splicing mode



Solution 3: Multiviewer and video wall controller all-in-one function



Solution 4: Connect to LED, LCD or projection screen in matrix mode



## **SPECIFICATION**







# XIAMEN SPROLINK SCIENCE & TECHNOLOGY CO., LTD

Unit 301, No. 1734, Gangzhong Road, Xiamen Free Trade Zone, China.



