MOROCCAN CONCRETE™

COLORBODY" & GLAZED PORCELAIN & CERAMIC MOSAIC WITH STEPWISE" TECHNOLOGY









ROCCAN CONCRET

ORBODY" & GLAZED PORCELAIN & CERAMIC MOSAIC WITH STEPWISE" TECHNOLOGY

FLOOR FINISHES: MATTE

























COLORBODY™ PORCELAIN FLOOR TILE









MC50 Off White









MC54 Blue Gray

MC55 Ochre

MC56 Terra Cotta

MC57 Charcoal


GLAZED PORCELAIN FLOOR TILE - 8 x 8 DECO

















MC61

MC58 Aziza - Blue Gray

MC59 MC60 Aziza - Terra Cotta Aziza - Charcoal

MC61 Aziza - Gray

MC58 Aziza - Blue Gray

MC59 MC60 Aziza - Terra Cotta Aziza - Charcoal

GLAZED PORCELAIN FLOOR TILE - 8" HEXAGON
















MC56 Terra Cotta MC57 Charcoal

MC50 Off White

MC51 Taupe

MC52 Gray

MC53 Light Moss

MC54 Blue Gray

MC55 Ochre

MC56 Terra Cotta MC57 Charcoal

1-1/2" x 1-1/2" CERAMIC HEXAGON MOSAIC | 12 x 10 SHEET

















MC50 Off White

MC51 Taupe

MC52 Gray

MC53 Light Moss MC54 Blue Gray

MC55 Ochre













ROCCAN CONCRE

DRBODY" & GLAZED PORCELAIN & CERAMIC MOSAIC WITH STEPWISE™ TECHNOLOGY

FLOOR

FINISHES: MATTE

























SIZES

			Thickness	Sq. Ft./ Carton	Pieces/ Carton
	12 x 24 Floor Tile*	11-5/8" x 23-3/8" (29.56 cm x 59.44 cm)	5/16"	15.12	8
	24 x 24 Floor Tile*	23-3/8" x 23-3/8" (59.44 cm x 59.44 cm)	5/16"	15.20	4
\bigcirc	8" Hexagon Floor Tile•	7-7/8" x 9-1/8" (20.04 cm x 23.16 cm)	5/16"	9.37	25
	8 x 8 Deco Tile•	7-7/8" x 7-7/8" (20.00 cm x 20.00 cm)	5/16"	11.00	25
	1-1/2" x 1-1/2" Hexagon Mosaic ^{t†}	11-3/8" x 10-1/4" Sheet (30.00 cm x 25.00 cm Sheet)	1/4"	9.72	12
	3 x 3 Encaustic Mosaic ^{t†}	12" x 12" (30.48 cm x 30.48 cm)	1/4"	10.00	10

^{*}Colorbody™ Porcelain *Glazed Porcelain †Ceramic †Dot-mounted

TRIM

Description	Number	Size	Shape
Floor Bullnose	P-43F9	3 x 24	
Cove Base	P-36C9TB	6 x 12	
Cove Base Outcorner	PC-36C9TB	6 x 1	

Cove base trim is intended to coordinate with floor tile in the standard 90-degree installation

Cove base and cove corner trim are suitable for non-freezing climates only.

APPLICATIONS

	Target DCOF wet	Suitable
Dry & Level - Interior Floor	N/A	
Wet & Level - Interior Floor	≥ 0.42	
Shower Floors (Residential or Light Commercial)	≥ 0.42	*
Exterior Floor Applications (including pool decking & other wet areas with minimal footwear)	≥ 0.60	
Ramps & Inclines	≥ 0.65	
Walls/Backsplashes	N/A	
Countertops	N/A	
Pool Linings	N/A	*

A DCOF value of ≥0.42 is the standard for tiles specified for level interior spaces expected to be walked upon when wet, as stated in ANSI A137.1-A326.3. For more information about DCOF and the DCOF AcuTest™, visit marazzitile.com/DCOF.

APPLICATION NOTES:

Floor tile suitable for exterior applications in freezing and non-freezing climates, when proper installation methods are followed.

Mosaic tile suitable for exterior applications in non-freezing climates, when proper installation methods are followed.

INSTALLATION

Grout Joint Recommendation	
loor Tile: 12 x 24 & 24 x 24: 1/8" (3/16" when installing tile with a length 15" or greater in a staggered brick-joint pattern; overlap should not exceed 33%.) 8" Hexagon & 8 x 8 Deco: 3/16"	

PERFORMANCE CHARACTERISTICS

	ASTM#	Floor Result	Floor Hex/Deco Result	Mosaic Result
Water Absorption	C373	< 0.5%	< 0.5%	< 3.0%
Breaking Strength	C648	> 275 lbs	> 275 lbs	> 250 lbs
Scratch Hardness	MOHS	8.0	7.0	8.0
Chemical Resistance	C650	Resistant	Resistant	Resistant

For additional information on test results, visit us at: marazzitile.com/information/TestResults.

DURABILITY

Floor Surface Wear Resistance

1	Residential Bathrooms	3	All Residential / Light Commercial
2	All Residential Areas	4	All Residential / Commercial

NOTES

Since there are variations in all fired ceramic and natural products, tile and trim supplied for your particular installation may not match samples. Final confirmation should be made from actual tiles and trim prior to installation. Manufactured in accordance with ANSI A137.1 standards.

Not for use on ramps. Water, oil, grease, improper drainage and certain footwear can create slippery conditions. Floor applications expected to be exposed to these conditions require extra caution in product selection.

For additional information refer to "Factors to Consider" at: marazzitile.com/Factors.

Special consideration needs to be given when installing tiles greater than 15 inches. Please refer to marazzitile.com/LargeTiles for more information.

Special care should be taken when grouting with dark pigmented colors. A grout release is recommended to prevent finely powdered pigments from lodging in the pores of the surface. Use of a latex modified thin-set is recommended for installation.

FEATURES



POST-CONSUMER RECYCLED MATERIALS

MADE IN THE U.S.A.



PRE-CONSUMER RECYCLED MATERIALS







REVEAL IMAGING®

series meet the requirements for these qualifications. For more information visit marazzitile.com

^{*} Mosaic tile only