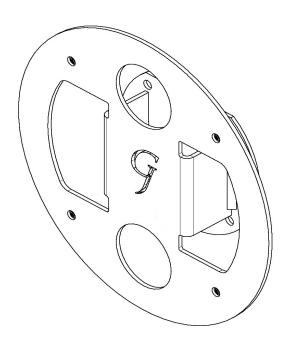
# GJ0A0186

#### VESA MOUNT ADAPTER



GLADIATOR JOE



To access the product's user manual in French, please visit our website **www.gladiatorjoe.com** and search for the product number

Fits the following models:

Samsung 27" Odyssey G7 LC27G75TQSNXZA Samsung 32" Odyssey G7 LC32G75TQSNXZA

### WARNING!

- To avoid danger of suffocation, keep these parts away from babies and children.
- Be aware of the sharp edges of the product.
- Check carefully to make sure that there are no missing or defective parts. Improper installation may cause problems.
- Do not hang something heavy on this product, which may exceed the weight capacity.
- Do not use this product for any other purpose that is not specified in this manual.

#### PACKAGE CONTENTS

\*Please note: This adapter works for a variety of computer monitors.
The images below are a representation and may slightly
differ from the actual monitor. The assembly process is the same



A (x1) Adapter Bracket

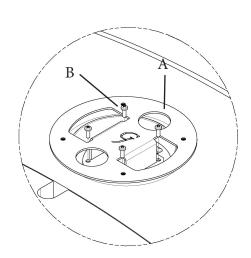


B(x8) M4 Panhead Screw

### ASSEMBLY STEPS

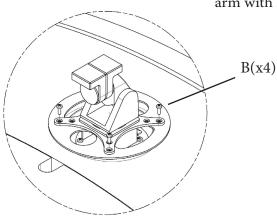
# Step 1

Remove the original monitor stand from the monitor, then install the Vesa adapter A to the monitor with B (x4).

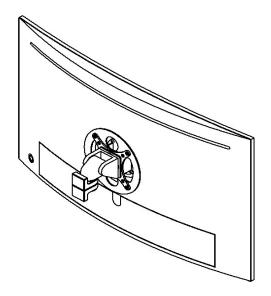


## Step 2

Mount adapter to the arm with B (x8)



GJ0A0186 Gladiator Joe Inc.



Please leave us a review if you like our products.

Please feel free to contact us if you have any question.



https://gladiatorjoe.com/



US: +1 954 271 6612 CDN & International: +1 514 494 1348



admin@gladiatorjoe. com