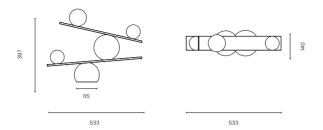
ARCH BY MARKUS JOHANSSON & JOHAN LINDSTEN, BLOCKCHAIN & CIRRATA BY MARKUS JOHANSSON, BALANCE BY VICTOR CASTANERA, MONDO BY ANTONIO FACCO, TRAPEZE BY JETTE SCHEIB, NOTIC & STAIR BY NOTCHI ARCHITECTS, HELIOS BY JOAKIM THEDIN, LIGHTBONE BY FÄRG & BLANCHE, INSIDE 2.0 BY MORTEN & JONAS

2024 / 2025

**TECHNICAL SPECIFICATIONS** 



# **TECHNICAL SPECIFICATIONS**



#### Balance Table Lamp (2016) P. 40

Victor Castanera (Spain)

Description: Table lamp in steel with two opal glass. Glossy black paint (Black) and plated brass (Brass). With interchangeable multi wall plug adapter for multi country use.

Environment: Indoor

Watt: 5,5 w (3,5w + 2w) Measurements: 397 mm (H), 533 mm (L), 140 mm (W)

Cord: 180 cm LED info\*: Custom LED (included and replace-

CCT 2700K, dimmable, CRI 90, 50.000h


CE 🖫 🗆

Black Brass

Colors: White MJAR2001.S

Black

Chrome VCRAIOII





## Arch Single Pendant (2021) P. 48

Johan Lindsten (Sweden), Markus Johansson (Sweden)

Description: Pendant lamp in steel, bent and welded by hand. Each pillar is equipped with GU10 sockets. The lamp suspension details are in chrome finish, as well as the ceiling canopy. Suspension wires are adjustable with a griplock® and power cable in transparent cover.

Environment: Indoor Watt: max 2 x 20 W (LED)

Measurements: 200 mm (H), 255 mm (L), 55mm Cord: 300 cm

Fitting: GU10 (PAR16 Light bulb not included)

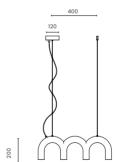
C € 🖫 🗖

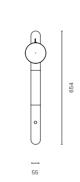
MJAR2003.S

MJAR2006.S

Custom MJAR2000.SXX

Nude MJAR2008.S





#### Arch Triplette Pendant (2021) P. 48

Johan Lindsten (Sweden), Markus Johansson (Sweden)

Description: Pendant lamp in steel, bent and welded by hand. Each four pillars are equipped with a GU10 socket. Suspension fittings are in chrome

Colors: White MJAR2001.T finish, as well as the ceiling canopy. Suspension wires are adjustable with an griplock\* and power cable in transparent cover.

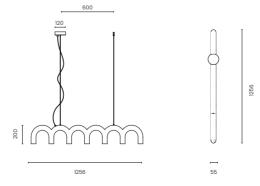
Environment: Indoor Watt: max 4 x 20 W (LED) Measurements: 235 mm (H), 654 mm (L), 55 mm

Cord: 300 cm Fitting: GU10 (PAR16 Light bulb not included)

C € 🖫 🗖

Nude MJAR2008.T

Custom MJAR2000.TXX



#### Arch Straight Pendant (2021) P. 43

Johan Lindsten (Sweden), Markus Johansson (Sweden)

Description: Pendant lamp in steel, bent and welded by hand. Each seven pillars equipped with GU10 sockets. The lamp suspension details are in chrome finish, as well as the ceiling canopy. Suspension wires are adjustable with a griplock® and power cable in transparent cover.

Environment: Indoor Watt: max 7 x 20 W (LED) Measurements: 200 mm (H), 1256 mm (L), 55mm

Cord: 300 cm

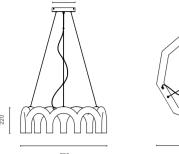
White MJAR2001 Black Blue Nude MJAR2008

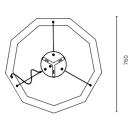
Custom MJAR2000.XX

Fitting: GU10 (PAR16 Light bulb not included)

CE IP

LED info\*: Updated and detailed information, please see product sheet or website.





#### Arch Circle 760 (2021) P. 53

Johan Lindsten (Sweden), Markus Johansson (Sweden)

Description: Circle pendant lamp in steel, bent and welded by hand. Each nine pillars are equipped with a GUIO socket. Suspension fittings are in chrome finish, as well as the ceiling canopy. Suspension wires are adjustable with an griplock® and power cable in transparent cover.

Watt: max 9 x 20 W (LED) Measurements: 220 mm (H), 760 mm (Ø) Cord: 300 cm Fitting: GU10 (PAR16 Light bulb not included)

MJAR2006.C1 MJAR2008.C1 Custom MJAR2000.C1.XX

Black MJAR2003.C1

Colors: White MJAR2001.C1

( E [P]



Environment: Indoor

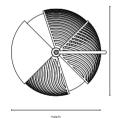
Johan Lindsten (Sweden), Markus Johansson (Sweden)

Description: Pendant lamp in steel, bent and welded by hand. Each eleven pillars are equipped with a GU10 socket. Suspension fittings are in chrome finish, as well as the ceiling canopy. Suspension wires are adjustable with an griplock® and power cable in transparent cover.

Environment: Indoor Watt: max 11 x 20 W (LED) Measurements: 220 mm (H), 980 mm (Ø) Cord: 300 cm Fitting: GU10 (PAR16 Light bulb not included) Colors: White MJAR2001.C2 MJAR2006.C2 Nude MJAR2008.C2 Custom MJAR2000.C2.XX







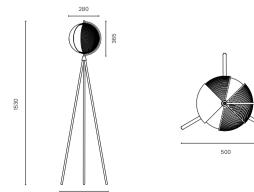


Description: Steel and opal alass, Pendant lamp with four metal shades, mounted in pairs. Allows the beholder to interact with the lamp.

Environment: Indoor Watt: Max 40w Measurements: 365 mm (H), 280 mm (Ø) Cord: 300cm Fitting: E27 (Light bulb not included)

Colors: Black AFMO2003

( E 🖫 🗆





90

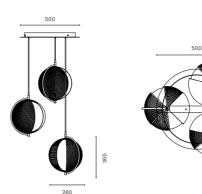
Description: Floor lamp with four metal shades, mounted in pairs. Allows the beholder to interact with the lamp. Cable with on-off

Environment: Indoor Watt: Max 40w Measurements: 365 mm (H), 280 mm (Ø) (Shade/glass) 1530 mm (H), 500 mm (Ø (Height/base) Fitting: E27 (Light bulb not included)

Colors: Black AFMO3003

( E IP 🗆





## Mondo Triplette (2018) P. 62

Antonio Facco (Italy)

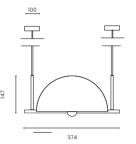
Description: Configuration of three Mondo pendants. The movable shades allow the beholder to interact with the lamp. Finished with matt Black paint.

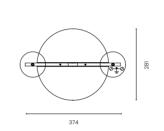
Environment: Indoor Watt: Max 3 x 40 W Measurements: Each lamp: 365 mm (H), 280 mm (Ø), Canopy: 500 mm (Ø), 38 mm (H) Cord: 300cm Fitting: E27 (Light bulb not included)

C € [P]

Colors: Black AFMO2003-X3

Colors: Black





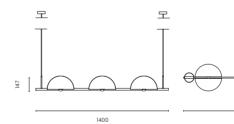
#### Trapeze Pendant (2018) P. 65

Jette Scheib (Germany)

Description: Steel with acrylic diffuser. Pendant lamp providing light in two different directions at the samt time. Rotate each shade individual. Ceiling cup with textile cable (1 electric terminal block)

Environment: Indoor Watt: Max 2 x 20 W Measurements: 374mm (H), 281 mm (W), 147 mm (H) Cord: 300cm Fitting: 2 x E14 (Light bulb not included)

C € 🖫 🗆



#### Trapeze Triplette (2018) P. 66

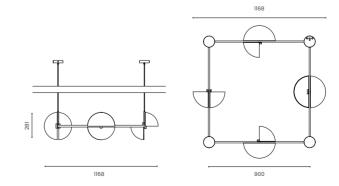
Jette Scheib (Germany)

Description: Steel with acrylic diffuser Pendant lamp providing light in six directions at the samt time.Rotate each shade individual. Ceiling cups with textile cable (1 electric terminal block).

Environment: Indoor Watt: Max 6 x 20 w Measurements: 1400 mm (L) x 281 mm (W) x 147 mm (H) Cord: 300cm Fitting: 6 x E14 (Light bulb not included)

**(€** 🖫 🗆

Colors: Black JSTR2003-X3



#### Trapeze Quartette (2018) P. 69

Jette Scheib (Germany)

Description: Steel with acrylic diffuser. Pendant lamp Colors: Black JSTR2003-X4 providing light in eight directions at the samt time.


Rotate each shade individual. Ceiling cups with textile cable (1 electric terminal block).

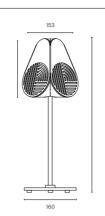
Environment: Indoor Watt: Max 8 x 20 w Measurements: 900 mm tube. 1168mm total lenght x 281 mm (H) Cord: 300cm

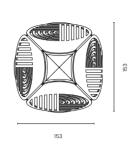
Fitting: 8 x E14 (Light bulb not included)

CE D









#### Notic Table Lamp (2019) P. 82

Notchi (Sweden)

Description: Table lamp in patterned steel and casted opal glass. Complex geometry, textile

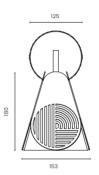
Environment: Indoor Watt: Max 25 W Measurements: 475 mm (H), 153 mm (W), 153 mm (D) Cord: 2100 mm

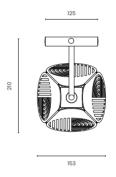
Fitting: G9 (Light bulb not included)

Colors: Black BSNO1003

Colors: Black BSNO4003

( E [P ]





#### Notic Wall (2019) P. 79

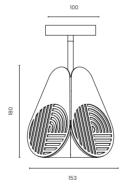
Notchi (Sweden)

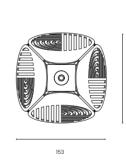
Description: Wall lamp in patterned steel and casted opal glass. Complex geometry, textile cord.

Environment: Indoor Watt: Max 25 W

Measurements: 180 mm (H), 153 mm (W), 153 mm (D), 210 mm (From wall to edge of the shade) Fitting: G9 (Light bulb not included)

C ( [] []





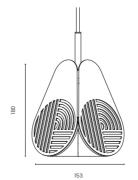
#### Notic Ceiling (2019) P. 80

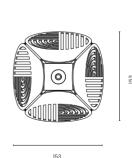
Description: Celing lamp in patterned steel and casted opal glass. Complex geometry, textile

Environment: Indoor Watt: Max 25 W Measurements: 180 mm (H), 153 mm (W), 153 Cord: 300 cm

Fitting: G9 (Light bulb not included)

C € [P]





#### Notic Pendant (2019) P. 80

93

Description: Pendant lamp in patterned steel and Colors: Black BSNO2003 casted opal glass. Complex geometry, textile cord.

Colors: Black BSNO2003

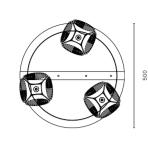
Environment: Indoor Watt: Max 25 W Measurements: 180 mm (H), 153 mm (W), 153 mm (D) Cord: 300 cm Fitting: G9 (Light bulb not included)

**(€** [P] □

92

LED info\*: Updated and detailed information, please see product sheet or website.



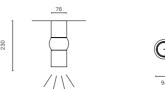


#### Notic Tripplette (2019) P. 80

Notchi (Sweden)

Description: Configuration of three Notic pendant lamps. Made in patterned steel and casted opal glass. Complex geometry, textile cord.

Environment: Indoor Watt: Max 3 x 25 w Measurements: 475 mm (H), 153 mm (W), 153 mm (D) , Canopy: 500 mm (Ø), 38 mm (H) Cord: 300 cm Fitting: 3 x G9 ( Light bulb not included)



# Lightbone Small Ceiling lamp (2023) P. 21

FÄRG & BLANCHE (Sweden/France)

Description: Ceiling lamp in solid oak wook, opal glass as a connection for ambient light, downlight with reflector for direct light. The color versions are made with linseedoil.

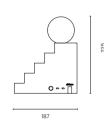
Environment: Indoor Measurements: 230 mm (H) x 94 mm (Ø), LED info\*: 3 W & 10 W LED, Beam angle: Spot, Medium, Wide Im output 250lm & 1000 lm , CCT 2700K, CRI 90, SDCM 3, L80>50.000h, Driver: Phase cut Colors: Black oak FBL12003.S

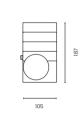
Blue oak FBL12006.S

Natural oak FBL12013.S

CE 🖫 🗆

CE IP





#### Stair Table (2022) P. 33

Notchi Architects (Sweden)

Description: Table lamp in steel and opal glass sphere equipped with G9 socket and rotary dimmer switch. The lamp also features with 2 x USB C charging ports and an hidden power outlet underneath.

Environment: Indoor
Watt: Max 3 W (LED)
Measurements: 225 mm (H), 187 mm (L), 105 mm (W)
Cord: 300 cm

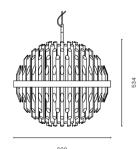
Fitting: G9 (Light bulb not included, use a dimmable light bulb.) Futures: 2 x USB-C charging & 1 power outlet (230V)

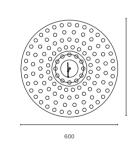


Colors: Black BSNO2003-X3



( **(** [P] []





#### Helios (2020) P. 71

Joakim Thedin (Sweden)

Description: Modern chandelier made from acrylic glass and chrome plated steel. 240 transparent rods, each lit with a LED.

Environment: Indoor
Watt: Max 2 x 20 W
Measurements: 534 mm (H), 600 mm (Ø)
Cord: 400 cm
LED info:\* LED (replacable-spare part)
Im output 3600 lm , CCT 2700K, SDCM 3, CRI 80, L80>50.000h, Driver: Phase cut dimmable



Colors: Chrome JTHE2011



# \$\frac{76}{2}\$

## Lightbone Floor lamp (2023) P. 16

FÄRG & BLANCHE (Sweden/France)

Description: Floor lamp in solid oak wook, opal glass as connections, recessed solid brass plate on top as a rotating dimmer switch. The color version are made with linseedoil.

Environment: Indoor
Watt: Max 3 x 3 w
Measurements: 1243 mm (H) x 318 mm (Ø
Base), 76 mm (Ø Pipe)
Cord: 180cm
LED info\* LED (replacable-spare part)

CRI 90, L90>50.000h, rotary dimmer switch.

Im output 750 Im, CCT 2700K, SDCM 3,

Colors: Blue oak FBLI3006

Black oak FBLI3003

Natural oak FBLI3013

CE II 🗆

LED info\*: Updated and detailed information, please see product sheet or website.

# Lightbone Small Pendant lamp (2023) P. 19

FÄRG & BLANCHE (Sweden/France)

Description: Pendant lamp in solid oak wook, opal glass as a connection for ambient light, downlight with reflector for direct light. The color versions are made with linseedoil.

Environment: Indoor Measurements: 230 mm (H) x 94 mm (Ø), Cord: 300cm LED info\*: 3 W & 10 W LED, Beam angle: Spot, Medium, Wide Im output 250lm & 1000 lm, CCT 2700K,

CRI 90, SDCM 3, L80>50.000h, Driver: Phase cut

Natural oak FBLI2013.S

Colors: Black oak

Colors: Black oak

Blue oak

Colors: Black oak

Blue oak

Blue oak

# Lightbone Medium Ceiling lamp (2023) P. 20

FÄRG & BLANCHE (Sweden/France)

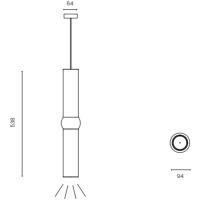
dimmable

Description: Ceiling lamp in solid oak wook, opal glass as a connection for ambient light, downlight with reflector for direct light. The color versions are made with linseedoil.

Environment: Indoor Measurements: 230 mm (H) x 94 mm (Ø), LED info\*: 3 W & 10 W LED, Beam angle: Spot, Medium, Wide Im output 250 Im & 1000 Im, CCT 2700K, CRI 90, SDCM 3, L80>50.000h, Driver: Phase cut dimmable Natural oak FBL12013.M

CE 🖫 🗖

FBLI2006.M



#### Lightbone Medium Pendant lamp (2023) P. 20

FÄRG & BLANCHE (Sweden/France)

Description: Pendant lamp in solid oak wook, opal glass as a connection for ambient light, downlight with reflector for direct light. The color versions are made with linseedoil.

Environment: Indoor Measurements: 230 mm (H) x 94 mm (Ø), Cord: 300cm LED info\*: 3 W & 10 W LED, Beam angle: Spot, Medium, Wide Im output 250 lm & 1000 lm, CCT 2700K,

CRI 90, SDCM 3, L80>50.000h, Driver: Phase cut

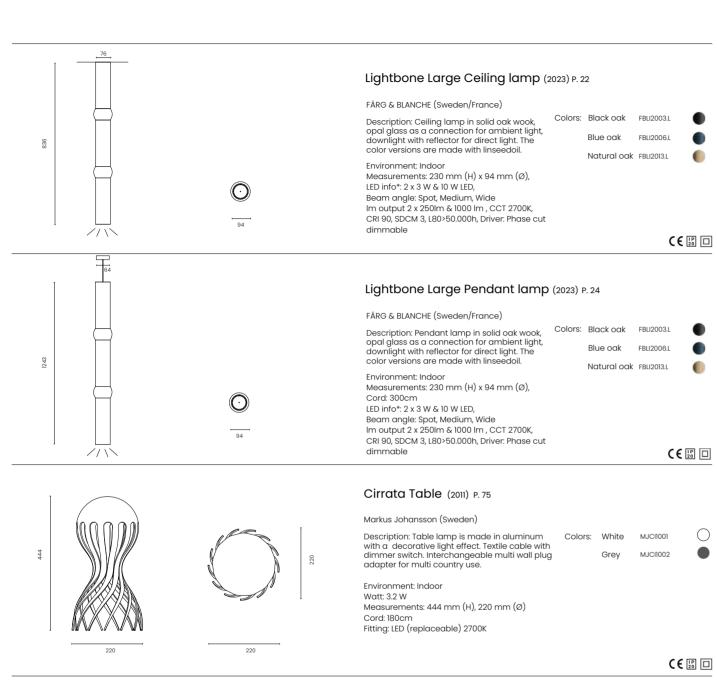
dimmable

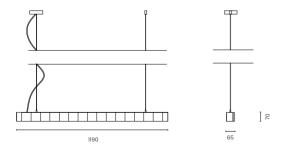
Natural oak FBL12013.M

C 🗧 🖫 🗖

LED info\*: Updated and detailed information, please see product sheet or website

94





#### Superwave Pendant (2024) P. 27

4000lm, CCT 3000K, CRI 90, SDCM 3, L90>100.000h.

96

Notchi Architects (Sweden)

Description: Pendant lamp in wave shape body and anti glare louvres. Downlight and uplight with suspension steel wire griplock\* and transparent cable. External driver inside ceiling canopy.

Environment: Indoor

Watt: 80 W

Measurements: 1190 mm (L), 70 mm (H), 65 mm (W)

Cord: 300cm

LED info\*: 20W uplight 2000lm, 50W downlight

( E IP 🗆





#### Inside 2.0 Single (2017) P. 85

Morten & Jonas (Norway)

Description: The pendant consist with a twisted glass. The light diffuses and spread a gentle wave pattern.

Environment: Indoor Watt: Max 5 W

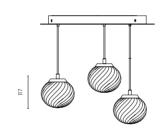
Measurements: 117 mm (H) 110 mm (Ø) Cord: 300cm

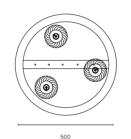
LED info\*: 5 W, Im output 750lm, opal, CCT 2700K, CRI 90, SDCM 3, L80>50.000h, Driver: Phase cut dimmable

CE 🖫 🗖

Colors: Black MJIN2000

Colors: Black MJIN2000-X3





#### Inside 2.0 Triplette (2017) P. 86

Morten & Jonas (Norway)

Driver: Phase cut dimmable

Description: The pendant consist with a twisted glass. The light diffuses and spread a gentle wave pattern. Ceiling canopy pre set positions for tripple hanging.

Environment: Indoor Watt: Max 3 x 5 W Measurements: 500 mm (W) x 94 mm (Ø) Cord: 300 cm LED info\*: 3 x 5 W, Im output 750lm, opal, CCT 2700K, CRI 90, SDCM 3, L80 > 50.000h,

C E 🖫 🗖

LED info\*: Updated and detailed information, please see product sheet or website.

97

LED info\*: Updated and detailed information, please see product sheet or website.