# MR.TUBESLED



TONONE

### MR.TUBESLED

#### Design by Anton de Groof 2019

Material steel & aluminum

Description body in coated steel & aluminum, carried by black steel cables.

the mr. tubes led is dimmable and the steel cables make it possible to hang the lamp

at any height. build your own mr. tubes led connect in any direction.

Max Watt 1000 mm tube 11,4 Watt

700 mm tube 7,8 Watt


Lumen 1000 mm tube 1300 lumen

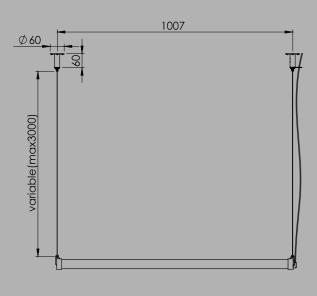
700 mm tube 890 lumen

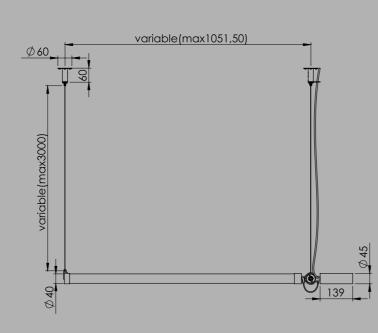
Led color 2700 K CRI 80

#### single driver on ceiling

## single driver on fixture



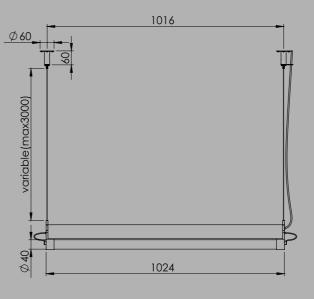


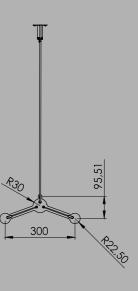


#### double





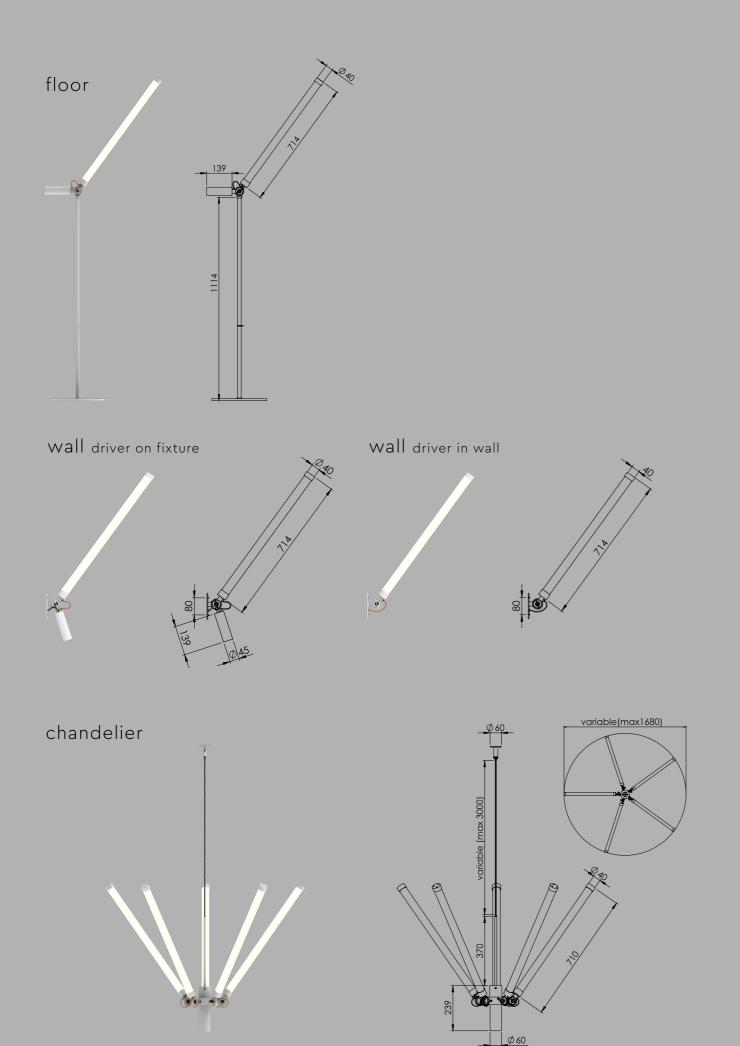






	iis Suis	%	<b>20</b>	7/6	Z,
smokey black	4000	4015	4025	4035	4045
pure white	4010	4020	4030	4040	4050





### build your MR.TUBESLED connect



connect example 4095+4075+4075+4065

