Delight Full Bunique Lamps



TECHNICAL SHEET HERITAGE COLLECTION

WALL CATEGORY

MATHENY 1 | WALL

Matheny wall light has a complex and attractive geometry design of combined tubes.

This unique lamp combines a mid-century modern design with a classic style that will make a statement in your home.

Providing a subtle glow, this modern wall light is 100% handmade in brass and has a brushed nickel finish

With 4 lamps, we recommend you to use G9 bulbs. Ideal for your industrial kitchen or to use as a bedside reading lamp, Matheny wall light will add a smooth lighting effect to every single room of your interior design.

MATERIALS BODY: Brass

STANDARD FINISHES* BODY: Brushed Nickel



Aged Brass





Black Lacquered Brushed Nickel Copper Plated Nickel Plated





*MORE FINISHES AVAILABLE IN P. 247 | 248

WEIGHT 🖺

Approx. 2 kg | 4.4 lbs

BULBS =

4 x G9 Halogen Bulbs 28W (included) (bulbs not included for North America)

DIMENSIONS

WIDTH: 7,32" | 18,6 cm HEIGHT: 14,6" | 37,3 cm DEPTH: 4,6" | 11,7 cm



14.6" | 37,3 cm

7.32" | 18,6 cm

ALSO AVAILABLE IN CATALOG 2018

MATHENY | SUSPENSION P.86; MATHENY | PENDANT P.88; MATHENY | FLOOR P.136; MATHENY | TABLE P.182; MATHENY XL | WALL P.222; MATHENY 2,3 | WALL P.222.

For more information, contact our team. INFO@DELIGHTFULL.EU | WWW.DELIGHTFULL.EU



MATHENY 1 | WALL

PACKAGE 😭

(Cardboard Box)

WIDTH: 19,6" | 50 cm HEIGHT: 8,66" | 22 cm DEPTH: 11,8" | 30 cm PACKAGE VOLUME: 0.03 m³

WEIGHT: Approx. 5 kg | 11 lbs

BULBS =

4 x G9 Halogen Bulbs 28W (included)

OPTIONAL BULBS ===

4 x G9 Led Bulbs 3W (customizable on purchase)

BULB STANDARD (i)



LIGHT TECHNOLOGY: Halogen POWER: 28W LUMENS: 350LM

COLOUR TEMPERATURE: 2700K

BULB OPTIONAL (i)




LIGHT TECHNOLOGY: Led POWER: 3W LUMENS: 240LM COLOUR TEMPERATURE: 2700K

CANOPY AND SHADE 🏷



CANOPY SHADES



CANOPY

Nº2 - 1 unit

WIDTH: 5,11" | 13 cm HEIGHT: 7" | 18 cm DEPTH: 0,98" | 2,5 cm

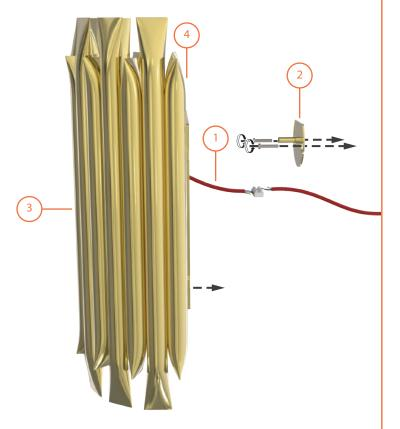
SHADES

Nº1 - 1 unit

WIDTH: 7,32" | 18,6 cm HEIGHT: 14,6" | 37,3 cm DEPTH: 4,44" | 11,3 cm







MATHENY 1 | WALL

ASSEMBLY SCHEME* $^{50}_{50}$ INSTRUCTIONS

STEP 1

ELECTRICAL CABLE CONNECTIONS

STEP 2

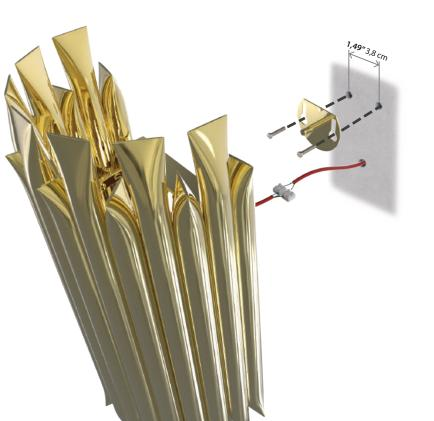
SET THE SUPPORT ON THE WALL

STEP 3

PLACE MATHENY 1 ON THE CENTER OF THE WALL SUPPORT

STEP 4

INSERT THE BULBS







For all products that are damaged, find professional help.



For more information, contact our team.

INFO@DELIGHTFULL.EU | WWW.DELIGHTFULL.EU