

share some pics of your interior #lyonbeton



general comments

Read the instruction carefully before assembly.

Identify the different parts of the product. Group and check the hardware fittings. Get the necessary and keep the area clear before you begin assembly.

The assembly should be carried out by a qualified person because wrong assembly may lead to that the furniture topples or falls resulting in personal injury or damage. Proceed to assemble. Never force the fittings.

Re-tighten the screws after some time of usage.

Keep the assembly instructions for future reference. They could facilitate communication with your store or dealer, in the event of any query.

distinctive features

The article that you have just acquired is hand-crafted.

It is made from lightened fibrous concrete (less than 2 tons per m3) reinforced with a steel frame structure. It is composed of natural materials (cement, sand; water, steel ad fibres) and is hand made.

The pores, microcracks and possible variation in colour are inherent characteristics of the material used and evidence of handicraft, which give this furniture its unique appearance and charm. For these reasons, this article cannot be returned or exchanged.

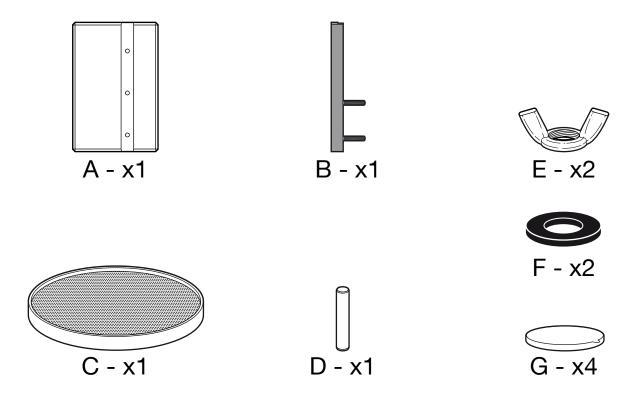
maintenance and care

Do not leave spills unattended.

Immediately clean coloured stains (such as red wine, oil, tea and coffee) with a wet sponge and soap.

Never use abrasive product, strong acid detergents, bleaching agents, metal brushes or high-pressure cleaners. Preferably use a soft clean dry cloth.

For good protection, apply wax or stone preserve products regularly.



charge maximum 7 kg maximum charge 15.43 lbs Ne pas s'asseoir ni monter sur le produit. Do not sit or stand on the product.

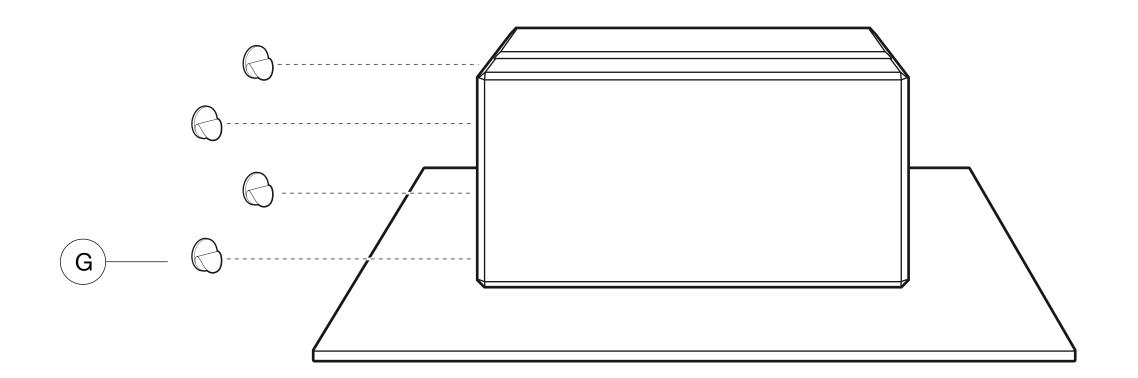
Sac de quincaillerie inclus dans la boîte. Hardware bag included in the box. A _____

english

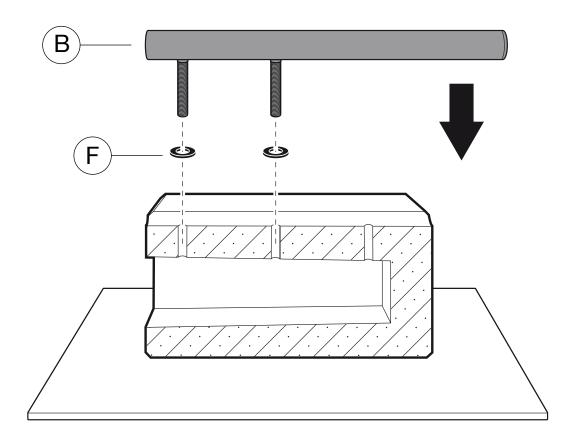
put the base on cardboard or polystyrene sheet to avoid any damage

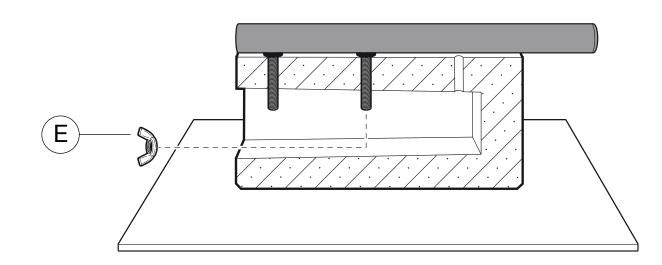
francais

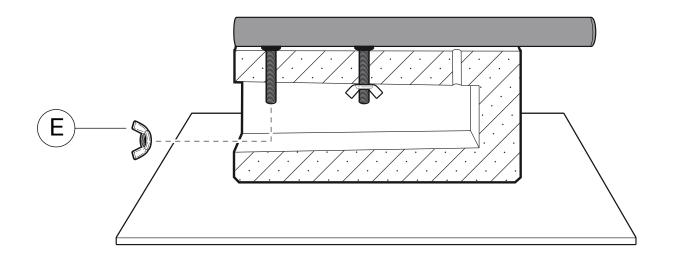
disposer la base sur un carton ou une feuille de polystyrène afin d'éviter de l'endommager



option A







francais

- choisissez entre les options
 A et B en fonction de la hauteur souhaitée
- positionner les deux écrous puis les serrer complètement et sans forcer

english

- choose between option A or B regarding the desired height
- please insert the two nuts into their positions before tightening the nuts completely and without forcing



