M-SPEC

CANOPIES

Boss Aluminium Pty Ltd Ph. (03) 9729 3092 sales@bossaluminium.com.au www.bossaluminium.com.au

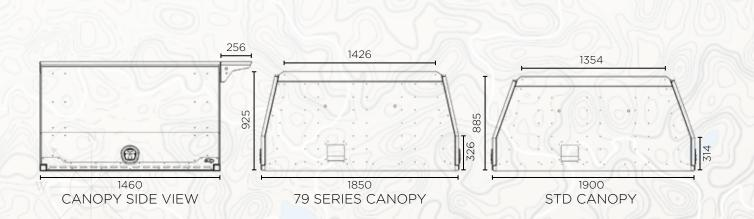




M1 CANOPY



- M-Spec (Modular) Canopy Shell
- Low Profile Spare Wheel Mount
- Jerry Can Holder
- Low Profile Roof Rack Or Trade Rack
- Rear Wing Platforms
- M-Spec Texture Black Powder Coating





12V PACKAGES



PREMIUM JERRY CAN HOLDER



ALUMINIUM CONSTRUCTION



M-SPEC LOW PROFILE SPARE WHEEL MOUNT

M2 CANOPY

M-SPEC TEXTURE BLACK POWDER COATING

M-SPEC LOW PROFILE ROOF RACK **REAR WING PLATFORMS**

256

(0) KG

221

1460L

1800L

1690L

M-SPEC SPARE WHEEL MOUNT

M-SPEC HD FOLDING LADDER

M-SPEC PREMIUM JERRY CAN HOLDER

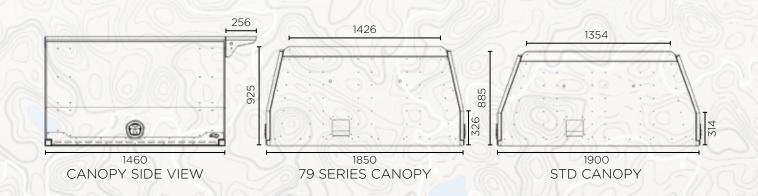
CLEARVIEW ES-150 PLUS FRIDGE SLIDE

- M-Spec Canopy Shell
- Low Profile Spare Wheel Mount
- Jerry Can Holder

M2 PACKAGE

- Low Profile Roof Rack Or Trade Rack
- Heavy-Duty (HD) Folding Ladder
- Clearview ES-150 Plus Fridge Slide
- D10 Fridge Slide Base
- Rear Wing Platforms
- M-Spec Texture Black Powder Coating








MODULAR DESIGN FOR **FUTURE ACCESSORIES**



M-SPEC HD FOLDING LADDER



CLEARVIEW ES-150 PLUS FRIDGE SLIDE

M3 CANOPY



M-SPEC SPARE WHEEL MOUNT

290 Z

277 KG 255 KG

1460L

1800L

M-SPEC HD FOLDING LADDER

M-SPEC FULL MODULE SHELF

M-SPEC PREMIUM JERRY CAN HOLDER

M-SPEC T15 DRAWER AND TABLE SYSTEM

CLEARVIEW ES-150 PLUS FRIDGE SLIDE

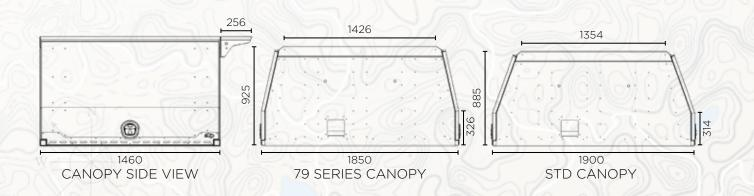
M3 PACKAGE

CAN-M-M3

REAR WING PLATFORMS

- M-Spec Canopy Shell
- Low Profile Spare Wheel Mount
- Jerry Can Holder
- Low Profile Roof Rack Or Trade Rack
- Heavy-Duty Folding Ladder
- Clearview ES-150 Plus Fridge Slide
- D10 Fridge Slide Base
- T15 Drawer and Table System
- 2x Full Module Depth Shelves
- Rear Wing Platforms
- M-Spec Texture Black Powder Coating







BOSS POWERCORE LI



M-SPEC FULL MODULE DEPTH SHELF



M-SPEC T15 DRAWER & TABLE SYSTEM

M4 CANOPY

M-SPEC TEXTURE BLACK POWDER COATING

M-SPEC HD FOLDING LADDER



278 266 243 KG KG KG 18001 16901 14601

M-SPEC SPARE WHEEL MOUNT

M-SPEC PREMIUM JERRY CAN HOLDER

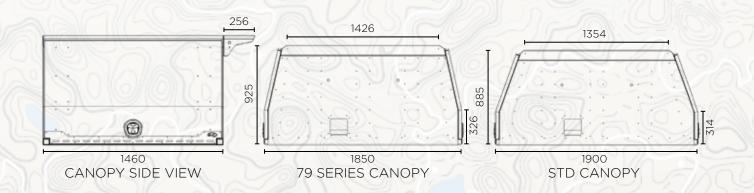
M-SPEC FULL MODULE SHELF

M-SPEC T15 DRAWER AND TABLE SYSTEM

M-SPEC UPRIGHT FRIDGE ENCLOSURE

- M-Spec Canopy Shell
- Low Profile Spare Wheel Mount
- Jerry Can Holder
- Low Profile Roof Rack Or Trade Rack
- Heavy-Duty Folding Ladder
- Upright Fridge Enclosure (Fridge Sold Separately)
- T15 Drawer and Table System
- 2x Full Module Depth Shelves
- T10 Drawer System
- Rear Wing Platforms
- M-Spec Texture Black Powder Coating







UNDER-FRIDGE DRAWER



M-SPEC TRAVEL BUDDY BRACKET



M-SPEC T10 DRAWER SYSTEM

M5 CANOPY

M-SPEC TEXTURE BLACK POWDER COATING

M-SPEC HD
FOLDING LADDER

CLEA
PLUS

309 KG

296 KG

274 KG

1460L

1800L

1690L

M-SPEC PREMIUM JERRY CAN HOLDER

M-SPEC FULL MODULE

M-SPEC T15 DRAWER AND TABLE SYSTEM

CLEARVIEW ES-150 PLUS FRIDGE SLIDE

M5 PACKAGE

CAN-M-M5

REAR WING PLATFORMS

- M-Spec Canopy Shell
- Low Profile Spare Wheel Mount
- Jerry Can Holder
- Low Profile Roof Rack Or Trade Rack
- Heavy-Duty Folding Ladder
- Clearview ES-150 Plus Fridge Slide
- D10 Fridge Slide Base
- T15 Drawer and Table System
- 2x Full Module Depth Shelves
- T10 Drawer System
- Rear Wing Platforms
- Texture Black Powder Coating

1

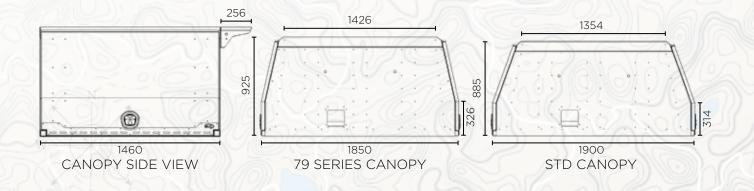
M-SPEC SPARE WHEEL MOUNT

Lengths Available in 1460L, 1690L & 1800L

M-SPEC TIO DRAWER SYSTEM

M-SPEC TIO DRAWER SYSTEM

M-SPEC FULL MODULE SHELF





MODULAR DESIGN FOR FUTURE ACCESSORIES



M-SPEC T15 DRAWER & TABLE SYSTEM



M-SPEC T10 DRAWER SYSTEM

WARRANTY & OPTIONS



12V SYSTEMS

Boss offers complete 12V systems that will suit any need. Ranging between simple under-bonnet AGM solutions to extreme lithium touring solutions, we have an option for you. Our systems are available with up to 320ah lithium batteries, 80 amps of charging and a 3000w inverter to ensure that any appliances you are wanting are able to run off your canopy 12v system. Pricing for the Boss PowerSeries range can be found in the M-Spec Price List.



WARRANTY

Boss Aluminium offers a lifetime workmanship warranty for all BA aluminium products. We have designed and manufactured our products to last in the toughest of conditions and are confident that you will be satisfied with the quality you recieve.

The canvas component of our products feature a 5-year warranty. All third party items are covered by manufacturers warranty.



DOG BOXES

Dog Boxes are an option for our M-Spec Canopy range and can be integrated into all M-Spec Canopies. They maintain our ultra secure reinforced doors and 3-point locking system ensuring maximum security and safety.

Our Dog Boxes include one door with a mesh cutout and a removable cover. Speak to our team today to discuss the best dog box solution for your needs.



CANOPY PACKAGES

FEATURES	M1	M2	М3	M4	M5
M-Spec Texture Black Powder Coating	0	0	0	•	•
Spare Wheel Holder	0	0	0	0	0
Jerry Can Holder	0	•	0	•	0
Heavy-Duty Folding Ladder		0	0	0	0
Low Profile Roof Rack OR Trade Rack	0	0	0	•	0
Rear Wing Platforms	•	0	0	0	0
Clearview Fridge Slide (ES-150)	0	0	0	(3)	0
D10 Fridge Slide Base		0	0	(3)	0
Upright Fridge Enclosure		(3)	(3)	0	(3)
T10 Drawer System				0	0
T15 Drawer & Table System	0	0	0	•	•
2 x Full Module Depth Shelves		0	0	0	•
Non-Standard Powder Coating					
2-Pac Painted Doors		0			
Central Locking		0	0		
Additional Half/Full Module Shelving					
Boss Compact Kitchen	0				
Boss Slim Line Pantry	0			0	0
Boss Compact Pantry					0
T5 Under-Fridge Drawer	0				
Travel Buddy Bracket	0		0	0	0
Mesh Tower Dividers		0		0	0
Carpet/Rubber Matting	0	0	0	0	

Dog Box	0	0	0	0	0
Additional Spare Wheel Mount	0	0	0	0	0
Additional Jerry Can Holder		0		0	0
Wind-Off Canopy Legs	0		0	0	0
12V Power Packages	0	0			0
Additional T15 Drawer & Table System	0	0	0		0
Additional T10 Drawer System	0			0	0
Additional Upright Fridge Enclosure		0	0		0
Additional Clearview Fridge Slide	0		0		0
Additional LED Work/Canopy Lighting	0	0	0	0	0

LEGEND				
Included	0			
Optional Extra	0			
Not Available	(3)			

M-SPEC CANOPY SHELL

Can't find the right package or canopy length? The M-Spec Canopy is available in an empty shell version that you can customise with both our external and internal components to suit your needs, or leave it as a blank canvas. Talk to our sales team about your requirements for a more personalised set up.

M-Spec Canopy shells are available in the following Lengths:

765mm Long 2090mm Long
995mm Long 2290mm Long
1460mm Long 1950mm Long (US vehicles only)
1690mm Long 2200mm Long (US vehicles only)

BOSS RT1 ROOF TOP TENT

DIMENSIONS & WEIGHTS

Outside Closed: 2300L x 1450W x 270H Excluding Rails

Inside Open: 2165L x 1315W x 1800H

Roof Load Limit: 25kg RT1 Weight: 90kg

RT1 Overlander Weight: 102kg

MOUNTING

The tent comes with 6 mounting brackets, all which must be used to ensure strength. The RT1 has been designed to mount directly to our canopy roof or Low Profile Roof Rack.



BOSS RT1

- Marine-Grade Hard Aluminium Stiffened Shell
- Wax Converters Coolabah Dynaproofed 304GSM Canvas
- Automotive Rubber Weather Seals
- Tough Black Powder Coat with Protection Decals
- Heavy-Duty Gas Struts
- Cross Brace Supa Peg Poles with Canvas Bag
- Midge Proof Mesh
- 4 Internal Storage Pockets
- Standard 100mm Mattress
- Telescopic Ladder
- 3-Side Access
- Rear Roof Rails
- Foam Insulated Roof & Floor Lined with Marine Carpet
- 6 Mounting Brackets Supplied

OPTIONAL PRODUCTS

- Sirocco Fan with Ram Mount
- 150W Solar Panel
- Internal Canvas Storage Pockets
- RT1 Awning Brackets
- Boss 270 Awning

RT1 OVERLANDER PACKAGE

In addition to the Boss RT1 you recieve:

- Premium 130mm Mattress
- 12V Power Hub with Various Sockets
- LED White/Orange Internal Light
- Aero Mesh
- Pre-Wiring Provisions for Fan
- · Front and Rear Roof Rails
- Roof Rack Cross Bars



BOSS 270 AWNING

DIMENSIONS & WEIGHT

Closed Dimensions: 2425L x 200H x 150W Weight: 24kg Excluding Brackets

WARRANTY

All Boss Aluminium Products Offer a Lifetime Workmanship Warranty. The Canvas has a 5-Year Warranty.



MOUNTING

The Boss 270 Awning can be mounted to a wide range of roof racks. The mounts we have designed are compatible with our M-Spec Low Profile Roof Rack alongside other well known racks such as Rhino Rack Pioneer Platforms & ARB Base Rack, speak with our team to ensure you have a suitable roof rack.

The bracket closest to the hinge point must be bolted through the thicker 6mm plate for maximum strength. The brackets must be spread apart a minimum of 1450mm from one another to ensure optimal stability on the roof of your vehicle.

FEATURES

- Completely Freestanding Design with No Need for Poles
- Tri-Axis Hinge with Folded Aluminium Chassis Arms
- Vertical Support Arm Facilitating Water Run Off
- 10m2 Coverage
- Wax Converters Coolabah Dynaproofed 304GSM Canvas
- 520GSM Extra Large PVC Storage Bag
- Optional Wall Kit Now Available







Boss Aluminium Pty Ltd Ph. (03) 9729 3092 sales@bossaluminium.com.au www.bossaluminium.com.au

