



#### **KUBIK IN M SINGLE**



Square looking, with the ceiling recessed mounting, ceiling surface, and wall surface design. Triac dimming function can meet your different light requirement. Recessed could be combined with three kinds of frames, users can select the desired one according to their demands. The covers of surface mounted products are easy to install, customers can easily replace the surface cover into different colors, to make life colorful.

DesignerRXMSales statusOn SaleProduct classificationInteriorModel196519EDT



#### Installation information

AreaCeilingMethodRecessedCut hole size70\*70mm

Embedded height /

# Technical general

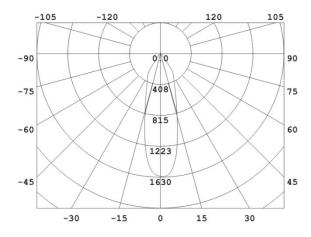
System power11.12WFlux651ImBeam angle31°


MaterialAluminumAppearance colorWBL-WWHSize90\*90\*58.5mmAdjustable angleNot available

Ingress protection IP20

 $\begin{array}{ll} \text{Input voltage} & 220\text{-}240\text{VAC} \\ \text{Electrical level} & \text{Class}\,\Pi \end{array}$ 

### Photometric graph







# **Electrical parameters**

**Driver brand** DRIARTE

Driver typeFLMT12W500TElectrical installationExternal

Dimming mode TRIAC dimming

## Light source parameters

**Brand** FLUA

 Type
 LT-A3010I

 Power
 9.35W

 Light color
 WW

 Color temperature
 3000K

 CRI
 90

#### Other options

Beam angle 23° 47°
Color temperature 4000K

Color

Appearance color WWH/WBL/WWH-WSG/WWH-WGL/

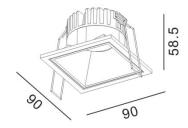
WBL-WSG/WBL-WGL



# 3D module

# Line drawing





Unit: mm

# Instructions

