
## HIGH PRESSURE CLEANERS

# SENAROR SILENT 345



#### APPLICATIONS



Tradesmen



**Mine Sites** 

Offshore Oil & Gas





INDUSTRIAL

#### STANDOUT FEATURES

Factories & Manufacturing



JW<sup>®</sup> Enhanced Italian triplex plunger pump running at 1500RPM delivers more performance and longer life.



Sound proof cabinet ensures ultra low noise emissions approx 70dB allowing after hours cleaning in built up areas



Oversized Liquid Cooled Kohler<sup>™</sup> KDI1903 42HP diesel engine that optimises all speeds and loads.



Enclosed steel cabinet protection keeps all critical working components safe from weather and operator error.



InteliUMS<sup>™</sup> LCD Unit management system displays live data read outs, warnings and auto shutdown to protect the units critical components.

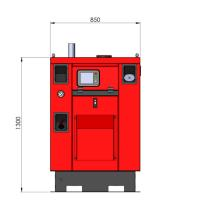


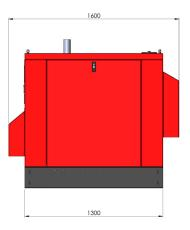
Battery isolator & emergency stop.





### DIMENSIONS (MM)





V2.2 08/21

TECHNICAL DATA 0:00		SENA FOR <sup>®</sup> SILENT	345
Product Code	CW5000-16DI		
Pressure / Flow Rate	5000 PSI (345 BAR) / 16 L/PM		
Max Water Inlet Temp	60°C		
Class (ASNZS: 4223)	Class A (5,520 Bar/Litres)		
Usage Frequency	Industrial: 6 - 8 Hours Daily		
Nozzle Size	055		
Frame Structure	CNC Modular skid galvanised steel chassis plus satin powder coat finish w/removable side covers		
MOTOR FEATURES $($	Ĵ.		
Engine / Power	Kohler <sup>™</sup> KDI1903 Electric Push Button Start (liquid cooled) 42HP / 1861cc		
Fuel Type / Capacity / Protection	Diesel / 80L / InteliUMS <sup>™</sup> Auto Shutdown Protection		
	s 🖑		
Pump / Head / Pistons	JW <sup>®</sup> Italian Triplex Plunger / Brass (Nickle Plated) / Ceramic		
Motor Pump Coupling / Pump RPM	Direct Soft Coupling / 1500RPM		
Unloader Valve	Independent		
Safety Valve	Yes		
DIMENSIONS & WEIG	нт 節		
Machine Dimensions / Weight	Skid: 1600mm(L) x 850mm(W) x 1300mm(H) / 530KG		
WARRANTY(S) 🕢			
Unit / Pump Warranty*		2 Years	
Engine Warranty*		KOHLER. Diesel 3 Years	
OPTIONAL ACCESSO	RIES	OPTIONAL UPGRADI	IS
A-Frame Hose Reel 100m	JWA120	4 x LED Work Lights + LED Beacon	JWA427
Additional High Pressure Hose	52001	Mine Specification Kit	On Application
JW12 Foaming Lance w/1L Tank	JWA221-LS12	Remote Stop/Start	00030-В
JW Bypass Pro Foam	PROFOAM		
Turbo Head w/Lance (350BAR)	JWA159		
21" Hammerhead - Stainless Steel	JWA-FSC21-5		
30" Hammerhead - Stainless Steel	JWA-FSC30		

The manufacturer reserves the right to modify design features and technical facts without notice; due to our principals of continuous improvement. \*Coverage against defects in material and workmanship (refer to Jetwave's and component partners T&Cs).

