Edge V2

Technical sheet





Edge V2 / Refined lines on the edge

The Edge V2 Sofa takes its origin point in the idea of lines, running between its frame and cushion for a slight, elegant gap, across its linear armrests and throughout its soft, loose pillows. The design floats on a delicately designed base of steel.

DESIGNER

Lars Wendelbo

CATEGORY

Modular sofa

ASSEMBLY

Follow assembly instructions for mounting of legs

LEGS

Black powder-coated steel
Dark brown powder-coated steel
Brushed stainless steel



STRUCTURE INTERIOR

Frame made of solid wood and MDF with nozag spring system

STRUCTURE PADDING

High-resilient, variable density, polyurethane foam

SEAT CUSHION

High-resilient, polyurethane seat cushion with a wrap of fibre-fill

BACK CUSHION

Down/feathers and ball fibres in a down-proof cambric divided into channels.

COVER

Loose

MAINTENANCE

Loose seat- and back cushions, or filling with down and feathers, should be patted down regularly to maintain their shape. Cushions and scatters should be shaken and fluffed up regularly to maintain their shape. To ensure the longevity of your product, please follow our care and maintenance guides. All guides can be downloaded at wendelbo.com/care

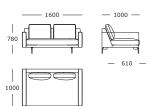
WARRANTY

5 years



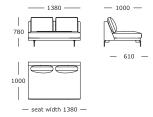
Module 1

2 seater, small 2 x back cushion M included



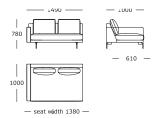
Module 2

2 seater, small, centre 2 x back cushion M included



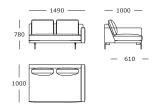
Module 3

2 seater, small, left arm 2 x back cushion M included



Module 4

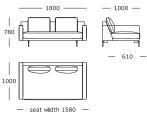
2 seater, small, right arm 2 x back cushion M included



Module 5

2 seater, large

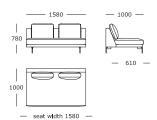




Module 6

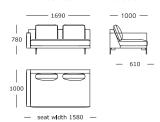
— seat wldth 1380 —

2 seater, large, centre 2 x back cushion M included



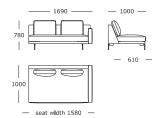
Module 7

2 seater, large, left arm 2 x back cushion M included



Module 8

2 seater, large, right arm 2 x back cushion M included

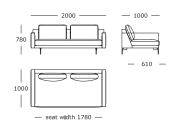


Module 9

- seat width 1380 -

2.5 seater, medium

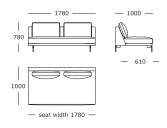
2 x back cushion L included



Module 10

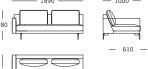
2.5 seater, medium, centre

2 x back cushion L included



Module 11

2.5 seater, medium, left arm 2 x back cushion L included

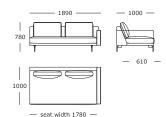


— 1000 —



Module 12

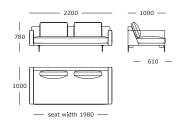
2.5 seater, medium, right arm 2 x back cushion L included



Module 13

2.5 seater, large

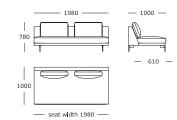
2 x back cushion L included



Module 14

2.5 seater, centre

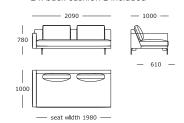
2 x back cushion L included



Module 15

2.5 seater, large, left arm

2 x back cushion L included



Seat height: 400 mm

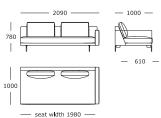
Sofa depth: 1000 mm (standard) / 900 mm (optional)



Module 16

2.5 seater, large, right arm

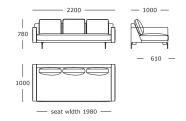
2 x back cushion L included



Module 17

2.5 seater, large

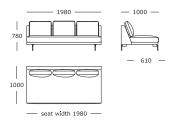
3 x back cushion M included



Module 18

2.5 seater, large, centre

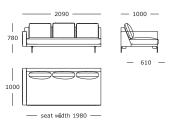
3 x back cushion M included



Module 19

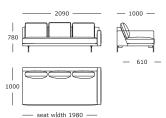
2.5 seater, large, left arm

3 x back cushion M included



Module 20

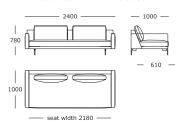
2.5 seater, large, right arm3 x back cushion M included



Module 21

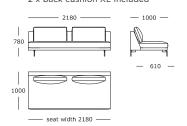
3 seater

2 x back cushion XL included



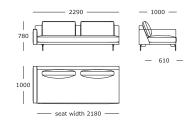
Module 22

3 seater, centre 2 x back cushion XL included



Module 23

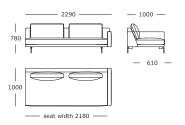
3 seater, left arm 2 x back cushion XL included



Module 24

3 seater, right arm

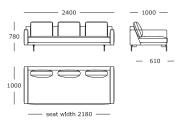
2 x back cushion XL included



Module 25

3 seater

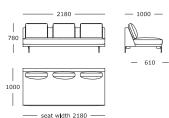
3 x back cushion M included



Module 26

3 seater, centre

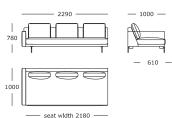
3 x back cushion M included



Module 27

3 seater, left arm

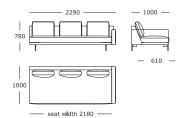
3 x back cushion M included



Module 28

3 seater, right arm

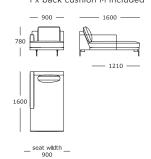
3 x back cushion M included



Module 29

Chaise long, left arm

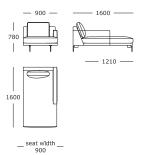
1 x back cushion M included



Module 30

Chaise long, right arm

1 x back cushion M included



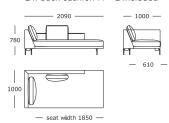
Seat height: 400 mm

Sofa depth: 1000 mm (standard) / 900 mm (optional)



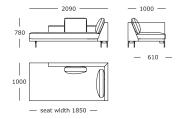
Module 31

End terminal, medium, right 2 x back cushion M + L included



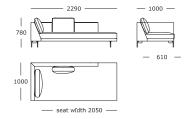
Module 32

End terminal, medium, left 2 x back cushion M + L included



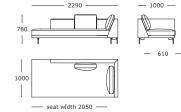
Module 33

End terminal, large, right 2 x back cushion M + L included



Module 34

End terminal, large, left 2 x back cushion M + L included



Module 35

Chair

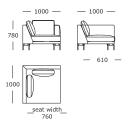
1 x back cushion M included



Module 36

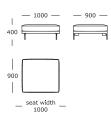
Corner

2 x back cushion M included



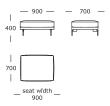
Module 37

Stool, large



Module 38

Stool, medium



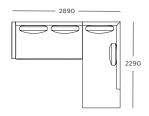
Seat height: 400 mm

Sofa depth: 1000 mm (standard) / 900 mm (optional)



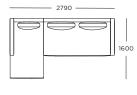
Configuration 1

Modules 11 + 33



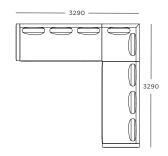
Configuration 2

Modules 29 + 12

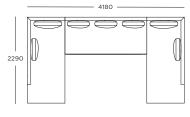


Configuration 3

Modules 27 + 36 + 28

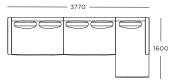


Configuration 4



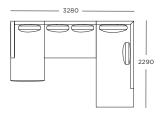
Configuration 5

Modules 3 + 2 + 30



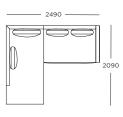
Configuration 6

Modules 29 + 2 + 33



Configuration 7

Modules 32 + 4



Modules 34 + 26 + 33

