

ക

Box Content

- a. Table top 1 pc
- b. Legs 4 pcs

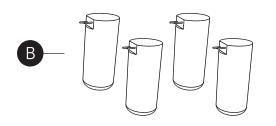
Iron : -

- c. Nut and rings M8 : 8 pcs
- d. Tools 1 pc

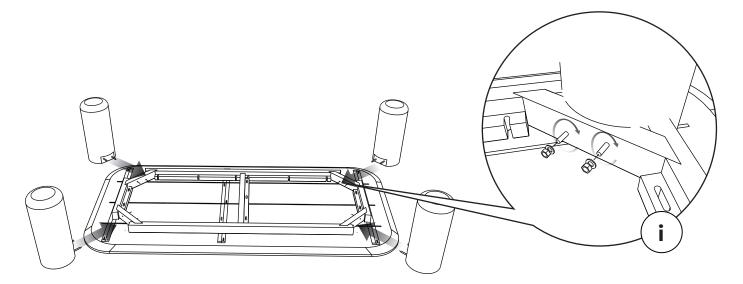




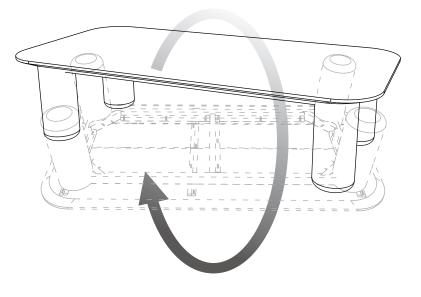




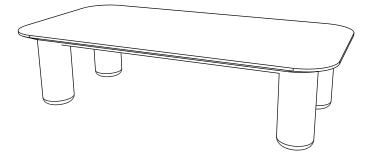




 Install the legs into the table top as picture above and tighten with nut and rings as in detail (i)



2. Rotate the table into its right position as in picture above.



3. Your coffee table is ready to use!

Ъ