

BOK ROUND DINING TABLE - OUTDOOR ASSEMBLY INSTRUCTIONS FOR DINING TABLE INSTALLATION

HARDWARE & TOOLS ENCLOSED



M6 x 100

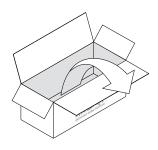


(8pcs) M8x23



SPRING WASHER



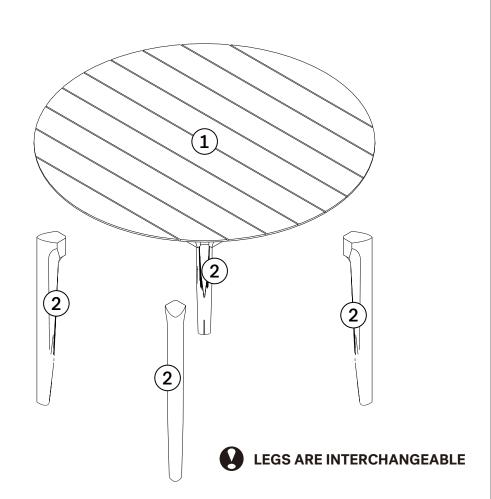


IN YOUR PACKAGE:

ASSEMBLY INSTRUCTIONS HARDWARE (AS LISTED ABOVE)

PARTS TO BE INSTALLED

- 1. TABLE TOP 1pc
- 2. LEGS 4pcs



SYMBOLS



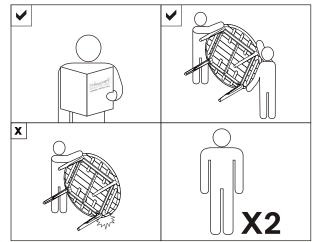


PERSONS NEEDED

USE HAND

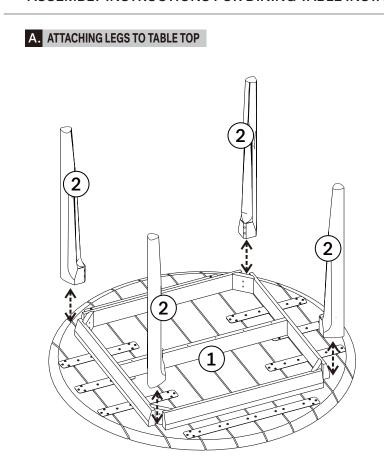


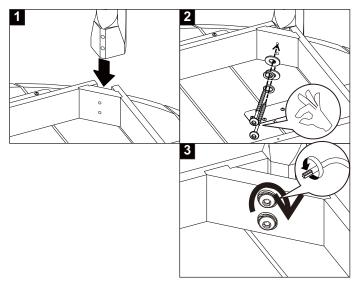
NOTICE



Ethnicraft

BOK ROUND DINING TABLE - OUTDOOR ASSEMBLY INSTRUCTIONS FOR DINING TABLE INSTALLATION





- NOT TOO TIGHT
- TO BE RE-TIGHTHENED AFTER 15 DAYS
- REPEAT STEP 1 TO STEP 3 FOR OTHER LEGS

