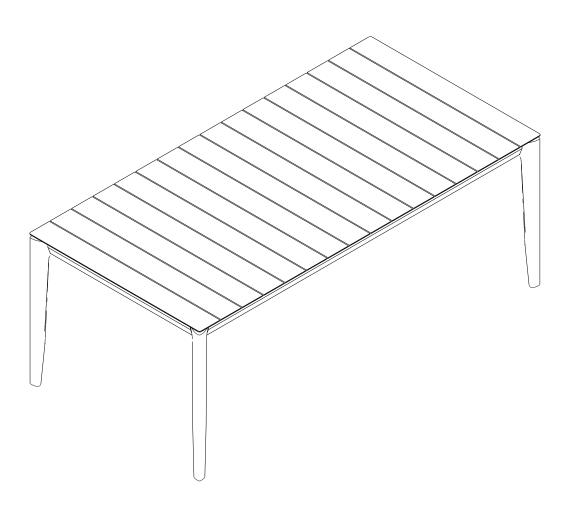


TEAK BOK OUTDOOR DINING TABLE

CODE	DESCRIPTION
10269	TEAK BOK OUTDOOR DINING TABLE 162/80/76
10270	TEAK BOK OUTDOOR DINING TABLE 200/100/76
10271	TEAK BOK OUTDOOR DINING TABLE 250/100/76
10272	TEAK BOK OUTDOOR DINING TABLE 300/110/76
10276	TEAK BOK BLACK OUTDOOR DINING TABLE 162/80/76
10277	TEAK BOK BLACK OUTDOOR DINING TABLE 200/100/76
10278	TEAK BOK BLACK OUTDOOR DINING TABLE 250/100/76
10279	TEAK BOK BLACK OUTDOOR DINING TABLE 300/110/76
10296	TEAK BOK OUTDOOR SQUARE DINING TABLE 80/80/76





TEAK BOK OUTDOOR DINING TABLE ASSEMBLY INSTRUCTIONS FOR DINING TABLE INSTALLATION

NOTE



- CAREFULLY OPEN THE CARTON,
- REMOVE CONTENTS AND LAY OUT ON CARPET OR THE PACKAGING CARTON BOX OR OTHER PROTECTIVE SURFACE TO AVOID DAMAGE.
- CHECK PACKAGE CONTENTS TO ASSURE ALL THE NECESSARY HARDWARE AND PARTS ARE RECEIVED UNDAMAGED.
- DO NOT USE DAMAGE OR DEFECTIVE PARTS/HARDWARE.
- CONTACT ETHNICRAFT FOR ANY MISSING PART AND /OR HARDWARE.

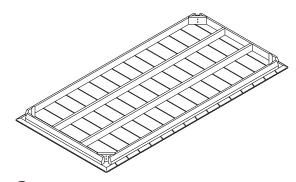


- READ THE ASSEMBLY INSTRUCTION BEFORE INSTALLATION AND CAREFULLY FOLLOW THE INSTRUCTION GIVEN.
- SEEK THE ADVICE OF A PROFESSIONAL IF YOU ARE NOT FAMILIAR WITH THESE INSTALLATIONS OR HAVE ANY DOUBTS ABOUT THE SAFETY OF THIS INSTALLATION.



IT IS ADVISABLE TO DO THIS ASSEMBLY WITH MINIMUM OF 2 PERSONS.

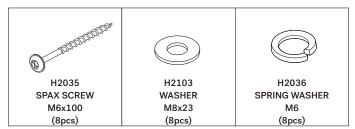
PARTS TO ASSEMBLE



(A) TABLE TOP 1 piece

CODE	DESCRIPTION
P1042	TABLE TOP 162x80
P1010	TABLE TOP 200x100
P1011	TABLE TOP 250x100
P1014	TABLE TOP 300x110
P1061	TABLE TOP - BLACK 162x80
P1062	TABLE TOP - BLACK 200x100
P1063	TABLE TOP - BLACK 250x100
P1064	TABLE TOP - BLACK 300x110
P1068	TABLE TOP 80x80

HARDWARE ENCLOSED









(B) LEG (INTERCHANGEABLE) 4pieces

CODE	DESCRIPTION
P1012	LEG FOR 80, 162 & 200 LENGTH
P1013	LEG FOR 250 & 300 LENGTH
P1065	LEG - BLACK FOR 162 & 200 LENGTH
P1066	LEG - BLACK FOR 250 & 300 LENGTH

SYMBOLS







NUMBER OF PERSONS NEEDED



USF HAND



Ethnicraft

TEAK BOK OUTDOOR DINING TABLE ASSEMBLY INSTRUCTIONS FOR DINING TABLE INSTALLATION

