

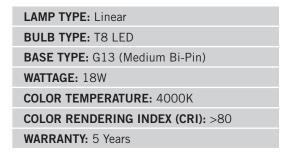


# KT-LED18T8-48P-840-D

T8 LED LAMP

### DESCRIPTION

18W T8 LED | 4000K | >80 CRI | High Efficiency





- Replacement for Conventional Fluorescent Lamp
- Was listed on DLC Qualified Product List prior to April 2017
- 50,000+ Hour Lifetime
- Approximately 40% More Energy Efficient that Standard F32T8 Lamps
- Environmentally Friendly: No Mercury Used
- Instant Startup











- Frosted Lens Eliminates Pixelation
- UL Classified
- Operating Temperature: -20°C/-4°F to 55°C/131°F
- Integral Driver (Non-Isolated), Eliminates the Need for External Driver or Ballast
- 100+ Lumens per Watt

#### OPERATING SPECIFICATIONS

### **ELECTRICAL CHARACTERISTICS**

Input Voltage	Power Consumption	Power Factor	Input Current
120-277Vac	18W	>0.9	0.15A @ 120V 0.07A @ 277V

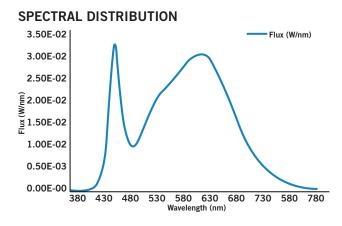
#### **RATED LIFE**

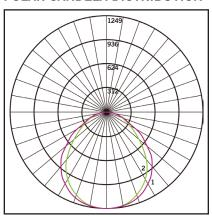
L70 (Hours)	50,000	
L70 (Hours)	50.000	

## PHOTOMETRIC CHARACTERISTICS

Color Temperature (CCT)	4000K	
Luminous Flux	1900 lm	
Color Rendering Index (CRI)	>80	
Efficacy	106 lm/W	
Beam Angle	120°	

#### POLAR CANDELA DISTRIBUTION





Maximum Candela = 1248.55 Located at Horizontal Angle = 0, Vertical Angle 0

- 1. Violet Vertical Plane through Horizontal Angles (90-270)
- 2. Green Vertical Plane through Horizontal Angles (0-180)





## KT-LED18T8-48P-840-D

T8 LED LAMP

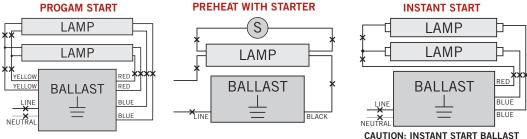
WITH SHUNTED SOCKETS.

Congration 2

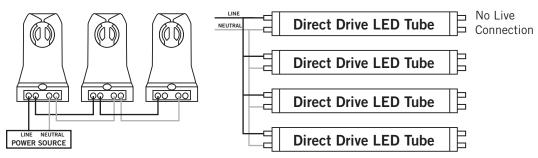
#### WIRING DIAGRAMS

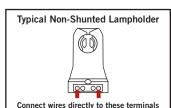
1. Cut all existing connections to ballast as shown below and remove ballast.

## **Typical Ballast Configurations:**



2. Re-wire fixture as shown below.





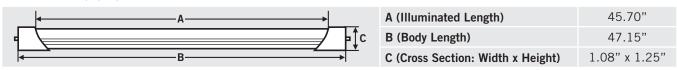
## CAUTION: Use only non-shunted lampholders.

Do not install product in a fixture with shunted lampholders (found in all fixtures using instant start ballasts). If the current lampholders are shunted, remove them and replace them with non-shunted lampholders. Make new connections directly to terminals as indicated above.

Keystone can provide any style replacement lampholders. Call us at 800-464-2680.

#### PHYSICAL CHARACTERISTICS

#### LAMP DIMENSIONS



NOMINAL LENGTH: 48" BASE TYPE: G13 (Medium Bi-Pin)

#### ORDERING INFORMATION

ORDER CODE	PACKAGING STYLE	PACK QTY.	ITEM STATUS
KT-LED18T8-48P-840-D /G2-CP	Carton Pack (Egg Crate Packaging)	20	Quick Ship
KT-LED18T8-48P-840-D /G2-DP	Distributor Pack (Individual Cartons)	20	Quick Ship

## CATALOG NUMBER BREAKDOWN

