This PDF contains all the directions and charts to be able to play Pine Tar Baseball. Four teams are included as well so you can demo the game. You may print out the teams for personal use only. Redistribution of either this PDF or the material contained within in any format is prohibited. Pine Tar Baseball is copyrighted 2014-2020 by Life is Sport Games.

For any inquiries into the game contact James Formo at ttlgames@yahoo.com

Additional seasons for Pine Tar and the printed version of the game are available at http://ttlbaseballgame.com/

Bats: R						Al	l Timers	Atl			Copyr	ight 2014	-2020 by L	IS Games
	R	la.	Thre	ows: R	Bats: R		Hamle	Ti	rows: R	Bats: L		Freddie		hrows: R
	_	Joe				_	Hank							
TORRE				AARON					FREEMAN					
	(Catche	er			Rightfielder-OF-1B					Firs	tbase	man	
vs LHP		vs RHP			vs LHP		vs RHP			vs LHP		vs RHP		
0-1 2	HR 3B	0-2 3	BRM S	HC 80	0-5 6	HR 3B	0-6 	BR F	SHC 74	0-1 	HR 3B	0-3 4	BR M	SHC 12
3-6	2B	4-9	SBC 22 S		7-10	2B	7-11			2-5	2B	5-9	SBC 66	_
7-27	1B	10-29		SBU E	11-25	1B	12-24		SBO C	6-25	1B	10-28		SBU E
28-33 	BB HBP	30-34 35-36	INJ 27B		26-35 36	BB HBP	25-37 38-40	INJ 8A	Arm A	26-33 34-36	BB HBP	29-39 40	INJ 19B	
34-36	ROE/PO	37-38		AR -5	37-38	ROE/PO	30-40 41			37-38	ROE/PO	41		
37-46	SO	39-48		-11C -0	39-50	so	42-58			39-57	so	42-60		
47-51 52-56	GO-1B GO-2B	49-50 51-55	RG N	EC 4	51-54 55-58	GO-1B GO-2B	59-61 62-66	RG N N N	N EC 4	58-61 62-68	GO-1B GO-2B	61-63 64-69	RG N	EC 4
52-56 57	GO-2B GO-P	56			55-56 59	GO-2B GO-P	67			69	GO-2B GO-P	70		
58-66	GO-SS	57-64			60-65	GO-SS	68-72			70-73	GO-SS	71-73		
67-72	GO-3B FO-RF	65-69	Year: 19 Team:		66-71 72-76	GO-3B FO-RF	73-77 78-80	Year: Tean	1962	74-75	GO-3B FO-RF	74-76 77-85		: 2013 n: Atl
73-77 78-87	FO-KF	70-74 75-85	i eaiii.	Au	72-76 77-87	FO-RF	81-88	i eaii	ı. Au	76-83 84-92	FO-RF	86-93	i eai	II. Au
88-96	FO-LF	86-96	BA: 3		88-96	FO-LF	89-96	BA:		93-96	FO-LF	94-96		319
97	LO-SS	97	OBP: 3		97	LO-3B	97	OBP		97	LO-1B	97		2: 396
98 99	ROE/LO BK/WP	98 99	SLG: 4	198	98 99	ROE/LO BK/WP	98 99	SLG	618	98 99	ROE/LO BK/WP	98 99	SLG	i: 501
00	Ditti	00			00	Divi				•	Divin			
Bats: R	2		Thre	ows: R	Bats: R			Ti	rows: R	Bats: B	oth		Т	hrows: R
		Javy					Wally					Rafael		
	1 (OPE	7			BF	RGE	-R			Fl	JRC/	ΔΙ	
		Catche												
vs LHP		vs RHP	_		vs LHP	Cent	erfield vs RHP	_		vs LHP	3	hortsto	•	
0-5	HR	0-6			0-2	HR	0-2			0-1	HR	0-1		
6	3B		BR S S	HC 85	3	3B	3	BR M	SHC 26	2-4	3B	2	BR M	SHC 51
7-10	2B	7-9	SBC 45 S	SBO E	4-11	2B	4-9	SBC 64	SBO D	5-9	2B	3-6	SBC 79	SBO B
11-25 26-31	1B BB	10-25 26-31	INJ 49D		12-27 28-34	1B BB	10-29 30-36	INJ 17A	Arm W	10-26 27-32	1B BB	7-24 25-34	INJ 19B	
	HBP	32	110 435		-	HBP	37	110 177	AIIII **	33	HBP		110 132	
32-33 34-50	ROE/PO SO	33 34-49	A	AR +4	35 36-47	ROE/PO SO	38 39-48			34-35 36-45	ROE/PO SO	35 36-47		
51-54	GO-1B	50-53	DO D	50 4	48-50	GO-1B	49-50	RG N N	F0 F	46-47	GO-1B	48-53	DO D	50.0
55-58	GO-2B	54-58	RG P	EC 4	51-55	GO-2B	51-55	RG N N	EC 5	48-52	GO-2B	54-60	RG P	EC 6
59 60-65	GO-P GO-SS	59 60-66			56 57-64	GO-P GO-SS	56 57-64			53 54-60	GO-P GO-SS	61 62-67		
66-71	GO-33	67-72	Year: 1	998	65-69	GO-33	65-69	Year:	1931	61-66	GO-33	68-70	Year	: 2005
72-76	FO-RF	73-77	_	Atl	70-74	FO-RF		_	n· Afl	67-72	FO-RF			
77-87			Team:				70-74	Tean	,			71-80	Tear	n: Atl
	FO-CF	78-87		184	75-85	FO-CF	75-85			73-84	FO-CF	81-91		
88-96	FO-LF	78-87 88-96	BA: 2		75-85 86-96	FO-CF FO-LF	75-85 86-96	Tean BA: OBP	323	85-96	FO-CF FO-LF	81-91 92-96	BA:	n: Atl 284 2: 348
88-96 97 98	FO-LF LO-2B ROE/LO	78-87 88-96 97 98	BA: 2	328	75-85 86-96 97 98	FO-CF FO-LF LO-3B ROE/LO	75-85 86-96 97 98	BA:	323 : 380	85-96 97 98	FO-CF FO-LF LO-2B ROE/LO	81-91 92-96 97 98	BA: OBF	284
88-96 97	FO-LF LO-2B	78-87 88-96 97	BA: 2 OBP: 3	328	75-85 86-96 97	FO-CF FO-LF LO-3B	75-85 86-96 97	BA: OBP	323 : 380	85-96 97	FO-CF FO-LF LO-2B	81-91 92-96 97	BA: OBF	284 P: 348
88-96 97 98 99	FO-LF LO-2B ROE/LO BK/WP	78-87 88-96 97 98	BA: 2 OBP: 3 SLG: 5	328 540	75-85 86-96 97 98 99	FO-CF FO-LF LO-3B ROE/LO BK/WP	75-85 86-96 97 98	BA: OBP SLG:	323 : 380 : 512	85-96 97 98 99	FO-CF FO-LF LO-2B ROE/LO	81-91 92-96 97 98	BA: OBF SLG	284 P: 348 I: 429
88-96 97 98	FO-LF LO-2B ROE/LO BK/WP	78-87 88-96 97 98 99	BA: 2 OBP: 3 SLG: 5	328	75-85 86-96 97 98	FO-CF FO-LF LO-3B ROE/LO BK/WP	75-85 86-96 97 98 99	BA: OBP SLG:	323 : 380	85-96 97 98	FO-CF FO-LF LO-2B ROE/LO	81-91 92-96 97 98 99	BA: OBF SLG	284 P: 348
88-96 97 98 99	FO-LF LO-2B ROE/LO BK/WP	78-87 88-96 97 98 99	BA: 2 OBP: 3 SLG: 5	328 540	75-85 86-96 97 98 99	FO-CF FO-LF LO-3B ROE/LO BK/WP	75-85 86-96 97 98 99	BA: OBP SLG: Th	323 : 380 : 512	85-96 97 98 99	FO-CF FO-LF LO-2B ROE/LO BK/WP	81-91 92-96 97 98 99	BA: OBF SLG	284 9: 348 9: 429
88-96 97 98 99	FO-LF LO-2B ROE/LO BK/WP	78-87 88-96 97 98 99 Glen	BA: 2 OBP: 3 SLG: 5	328 540	75-85 86-96 97 98 99	FO-CF FO-LF LO-3B ROE/LO BK/WP	75-85 86-96 97 98 99	BA: OBP SLG: TH	323 : 380 : 512	85-96 97 98 99	FO-CF FO-LF LO-2B ROE/LO BK/WP	81-91 92-96 97 98 99 Eddie	BA: OBF SLG T	284 9: 348 9: 429
88-96 97 98 99 Bats: R	FO-LF LO-2B ROE/LO BK/WP	78-87 88-96 97 98 99 Glen BBA	BA: 2 OBP: 3 SLG: 5 Thro	328 540	75-85 86-96 97 98 99 Bats: R	FO-CF FO-LF LO-3B ROE/LO BK/WP	75-85 86-96 97 98 99 Joe	BA: OBP SLG: TI	323 : 380 : 512	85-96 97 98 99 Bats: L	FO-CF FO-LF LO-2B ROE/LO BK/WP	81-91 92-96 97 98 99 Eddie	BA: OBF SLG T EWS an-1B	284 9: 348 9: 429
88-96 97 98 99 Bats: R	FO-LF LO-2B ROE/LO BK/WP	78-87 88-96 97 98 99 Glen BBA ndbas	BA: 2 OBP: 3 SLG: 5 Thro	328 540	75-85 86-96 97 98 99 Bats: R	FO-CF FO-LF LO-3B ROE/LO BK/WP	75-85 86-96 97 98 99 Joe Oco	BA: OBP SLG: TI	323 : 380 : 512	85-96 97 98 99 Bats: L	FO-CF FO-LF LO-2B ROE/LO BK/WP	81-91 92-96 97 98 99 Eddie TTHE	BA: OBF SLG T EWS an-1B	284 9: 348 9: 429
88-96 97 98 99 Bats: R	FO-LF LO-2B ROE/LO BK/WP	78-87 88-96 97 98 99 Glen BBA	BA: 2 OBP: 3 SLG: 5 Thro	328 540	75-85 86-96 97 98 99 Bats: R	FO-CF FO-LF LO-3B ROE/LO BK/WP	75-85 86-96 97 98 99 Joe	BA: OBP SLG: TH	323 : 380 : 512	85-96 97 98 99 Bats: L	FO-CF FO-LF LO-2B ROE/LO BK/WP	81-91 92-96 97 98 99 Eddie	BA: OBF SLG T EWS an-1B	284 P: 348 I: 429
88-96 97 98 99 Bats: R	FO-LF LO-2B ROE/LO BK/WP	78-87 88-96 97 98 99 Glen BBA ndbas vs RHP 0 1-5	BA: 2 OBP: 3 SLG: 5 Three	328 540 ows: R	75-85 86-96 97 98 99 Bats: R vs LHP 0-7 8-11	FO-CF FO-LF LO-3B ROE/LO BK/WP	75-85 86-96 97 98 99 Joe COO Sasem vs RHP 0-3 4 5-9	BA: OBP SLG: TI	323 : 380 : 512 nrows: R	85-96 97 98 99 Bats: L vs LHP 0-5 6	FO-CF FO-LF LO-2B ROE/LO BK/WP	81-91 92-96 97 98 99 Eddie THE basem vs RHP 0-6 7 8-10	BA: OBF SLG T EWS an-1B BR M	284 2: 348 3: 429 hrows: R
88-96 97 98 99 Bats: R	FO-LF LO-2B ROE/LO BK/WP HU Seco HR 3B 2B 1B	78-87 88-96 97 98 99 Glen BBA ndbas vs RHP 0 1-5 6-19	BA: 2 OBP: 3 SLG: 5 Thro ARD seman BR F S SBC 45 S	328 540 ows: R	75-85 86-96 97 98 99 Bats: R	FO-CF FO-LF LO-3B ROE/LO BK/WP	75-85 86-96 97 98 99 Joe COO Sasem vs RHP 0-3 4 5-9 10-26	BA: OBP SLG: TH CK an-LF BR S SBC 49	323 : 380 : 512 nrows: R SHC 89 SBO D	85-96 97 98 99 Bats: L Vs LHP 0-5 6 7-19	FO-CF FO-LF LO-2B ROE/LO BK/WP MAT Third	81-91 92-96 97 98 99 Eddie THE basem vs RHP 0-6 7 8-10 11-28	BA: OBF SLG T EWS an-1B BR M SBC 77	284 2: 348 3: 429 hrows: R
88-96 97 98 99 Bats: R	FO-LF LO-2B ROE/LO BK/WP Seco HR 3B 2B 1B BB	78-87 88-96 97 98 99 Glen BBA ndbas vs RHP 0 1-5 6-19 20-29	BA: 2 OBP: 3 SLG: 5 Three	328 540 ows: R	75-85 86-96 97 98 99 Bats: R Vs LHP 0-7 8-11 12-26 27-36	FO-CF FO-LF LO-3B ROE/LO BK/WP	75-85 86-96 97 98 99 Joe COO Sasem vs RHP 0-3 4 5-9 10-26	BA: OBP SLG: TI	323 : 380 : 512 nrows: R SHC 89 SBO D	85-96 97 98 99 Bats: L Vs LHP 0-5 6 7-19 20-30	FO-CF FO-LF LO-2B ROE/LO BK/WP MAT Third	81-91 92-96 97 98 99 Eddie THE basem vs RHP 0-6 7 8-10 11-28 29-39	BA: OBF SLG T EWS an-1B BR M	284 2: 348 3: 429 hrows: R
88-96 97 98 99 Bats: R VS LHP 0-1 2-5 6-24 25-33 34-36	FO-LF LO-2B ROE/LO BK/WP HU Seco HR 3B 2B 1B BB HBP ROE/PO	78-87 88-96 97 98 99 Glen BBA ndbas vs RHP 0 1-5 6-19 20-29 30 31	BA: 2 OBP: 3 SLG: 5 Thro ARD seman BR F S SBC 45 S	328 540 ows: R	75-85 86-96 97 98 99 Bats: R VS LHP 0-7 8-11 12-26 27-36 37-38	FO-CF FO-LF LO-3B ROE/LO BK/WP AI Firsts HR 3B 2B 1B BB HBP ROE/PO	75-85 86-96 97 98 99 Joe Oco Oco Oco Oco Oco Oco Oco Oco Oco Oco	BA: OBP SLG: TH CK an-LF BR S SBC 49	323 : 380 : 512 nrows: R SHC 89 SBO D	85-96 97 98 99 Bats: L VS LHP 0-5 6 7-19 20-30 31 32	FO-CF FO-LF LO-2B ROE/LO BK/WP MAT Third HR 3B 2B 1B BB HBP ROE/PO	81-91 92-96 97 98 99 Eddie THE basem vs RHP 0-6 7 8-10 11-28 29-39 40 41	BA: OBF SLG T EWS an-1B BR M SBC 77	284 2: 348 3: 429 hrows: R
88-96 97 98 99 Bats: R VS LHP 0-1 2-5 6-24 25-33 34-36 37-44	FO-LF LO-2B ROE/LO BK/WP Seco HR 3B 2B 1B BB HBP ROE/PO SO	78-87 88-96 97 98 99 Glen BBA ndbas vs RHP 0 1-5 6-19 20-29 30 31 32-42	BA: 2 OBP: 3 SLG: 5 Three ARD BER F S SBC 45 S INJ 57D	328 540 ows: R	75-85 86-96 97 98 99 Bats: R VS LHP 0-7 8-11 12-26 27-36 37-38 39-56	FO-CF FO-LF LO-3B ROE/LO BK/WP AI Firsts HR 3B 2B 1B BB HBP ROE/PO SO	75-85 86-96 97 98 99 Joe COO COO COO COO COO COO COO COO COO CO	BA: OBP SLG: TH CK an-LF BR S SBC 49 INJ 23C	323 : 380 : 512 nrows: R SHC 89 SBO D	85-96 97 98 99 Bats: L VS LHP 0-5 6 7-19 20-30 31 32 33-48	FO-CF FO-LF LO-2B ROE/LO BK/WP MAT Third HR 3B 2B 1B BB HBP ROE/PO SO	81-91 92-96 97 98 99 Eddie THE basem vs RHP 0-6 7 8-10 11-28 29-39 40 41 42-50	BA: OBF SLG T EWS an-1B BR M SBC 77 INJ 22B	284 2: 348 3: 429 hrows: R
88-96 97 98 99 Bats: R VS LHP 0-1 2-5 6-24 25-33 34-36 37-44 45-47	FO-LF LO-2B ROE/LO BK/WP Seco HR 3B 2B 1B BB HBP ROE/PO SO GO-1B	78-87 88-96 97 98 99 Glen BBA ndbas vs RHP 0 1-5 6-19 20-29 30 31 32-42 43-46	BA: 2 OBP: 3 SLG: 5 Thro ARD seman BR F S SBC 45 S	328 540 ows: R	75-85 86-96 97 98 99 Bats: R Vs LHP 0-7 8-11 12-26 27-36 37-38 39-56 57-59	FO-CF FO-LF LO-3B ROE/LO BK/WP AI Firsts HR 3B 2B 1B BB HBP ROE/PO SO GO-1B	75-85 86-96 97 98 99 Joe COO COO COO COO COO COO COO COO COO CO	BA: OBP SLG: TH CK an-LF BR S SBC 49	323 : 380 : 512 nrows: R SHC 89 SBO D	85-96 97 98 99 Bats: L Vs LHP 0-5 6 7-19 20-30 31 32 33-48 49-53	FO-CF FO-LF LO-2B ROE/LO BK/WP MAT Third HR 3B 2B 1B BB HBP ROE/PO SO GO-1B	81-91 92-96 97 98 99 Eddie THE basem vs RHP 0-6 7 8-10 11-28 29-39 40 41 42-50 51-54	BA: OBF SLG T EWS an-1B BR M SBC 77	284 2: 348 3: 429 hrows: R
88-96 97 98 99 Bats: R Vs LHP 0-1 2-5 6-24 25-33 34-36 37-44 45-47 48-52 53	FO-LF LO-2B ROE/LO BK/WP HU Seco HR 3B 2B 1B BB HBP ROE/PO SO GO-1B GO-2B GO-P	78-87 88-96 97 98 99 Glen BBA ndbas vs RHP 0 1-5 6-19 20-29 30 31 32-42 43-46 47-53 54	BA: 2 OBP: 3 SLG: 5 Three ARD BER F S SBC 45 S INJ 57D	328 540 ows: R SHC 80 SBO E	75-85 86-96 97 98 99 Bats: R VS LHP 0-7 8-11 12-26 27-36 37-38 39-56 57-59 60-64 65	FO-CF FO-LF LO-3B ROE/LO BK/WP AL Firsts HR 3B 2B 1B BB HBP ROE/PO SO GO-1B GO-2B GO-P	75-85 86-96 97 98 99 Joe OCOO Oasem vs RHP 0-3 4 5-9 10-26 27-32 	BA: OBP SLG: TH CK an-LF BR S SBC 49 INJ 23C	323 : 380 : 512 nrows: R SHC 89 SBO D Arm W	85-96 97 98 99 Bats: L Vs LHP 0-5 6 7-19 20-30 31 32 33-48 49-53 54-60 61	FO-CF FO-LF LO-2B ROE/LO BK/WP MAT Third HR 3B 2B 1B BB HBP ROE/PO SO GO-1B GO-2B GO-P	81-91 92-96 97 98 99 Eddie THE basem vs RHP 0-6 7 8-10 11-28 29-39 40 41 42-50 51-54 55-61 62	BA: OBF SLG T EWS an-1B BR M SBC 77 INJ 22B	284 2: 348 3: 429 hrows: R SHC 89 SBO E
88-96 97 98 99 Bats: R Vs LHP 0-1 2-5 6-24 25-33 34-36 37-44 45-47 48-52 53 54-60	FO-LF LO-2B ROE/LO BK/WP HU Seco HR 3B 2B 1B BB HBP ROE/PO SO GO-1B GO-2B GO-P GO-SS	78-87 88-96 97 98 99 Glen BBA ndbas vs RHP 0 1-5 6-19 20-29 30 31 32-42 43-46 47-53 54 55-62	BA: 2 OBP: 3 SLG: 5 Thro RD seman BR F S SBC 45 S INJ 57D RG P	328 540 ows: R 6HC 80 6BO E	75-85 86-96 97 98 99 Bats: R Vs LHP 0-7 8-11 12-26 27-36 37-38 39-56 57-59 60-64 65 66-71	FO-CF FO-LF LO-3B ROE/LO BK/WP AL Firstk HR 3B 2B 1B BB HBP ROE/PO SO GO-1B GO-2B GO-P GO-SS	75-85 86-96 97 98 99 Joe COO Sasem vs RHP 0-3 4 5-9 10-26 27-32 33-34 35-51 52-55 56-61 62 63-69	BA: OBP SLG: TH CK an-LF BR S SBC 49 INJ 23C RG N N	323 : 380 : 512 nrows: R SHC 89 SBO D Arm W	85-96 97 98 99 Bats: L Vs LHP 0-5 6 7-19 20-30 31 32 33-48 49-53 54-60 61 62-67	FO-CF FO-LF LO-2B ROE/LO BK/WP MAT Third HR 3B 2B 1B BB HBP ROE/PO SO GO-1B GO-2B GO-P GO-SS	81-91 92-96 97 98 99 Eddie THE basem vs RHP 0-6 7 8-10 11-28 29-39 40 41 42-50 51-54 55-61 62 63-67	BA: OBF SLG T EWS an-1B BR M SBC 77 INJ 22B RG N G	284 2: 348 3: 429 hrows: R SHC 89 SBO E
88-96 97 98 99 Bats: R Vs LHP 0-1 2-5 6-24 25-33 34-36 37-44 45-47 48-52 53 54-60 61-66	FO-LF LO-2B ROE/LO BK/WP Seco HR 3B 2B 1B BB HBP ROE/PO SO GO-1B GO-2B GO-P GO-SS GO-3B	78-87 88-96 97 98 99 Glen BBA ndbas vs RHF 0 1-5 6-19 20-29 30 31 32-42 43-46 47-53 54 55-62 63-68	BA: 2 OBP: 3 SLG: 5 Thro RD seman BR F S SBC 45 S INJ 57D RG P	328 540 ows: R 6HC 80 6BO E EC 4	75-85 86-96 97 98 99 Bats: R Vs LHP 0-7 8-11 12-26 27-36 37-38 39-56 57-59 60-64 65 66-71 72-76	FO-CF FO-LF LO-3B ROE/LO BK/WP AI Firstk HR 3B 2B 1B BB HBP ROE/PO SO GO-1B GO-2B GO-P GO-SS GO-3B	75-85 86-96 97 98 99 Joe COO 23Sem vs RHP 0-3 4 5-9 10-26 27-32 33-34 35-51 52-55 56-61 62 63-69 70-75	BA: OBP SLG: TH CK an-LF BR S SBC 49 INJ 23C RG N N	323 : 380 : 512 nrows: R SHC 89 SBO D Arm W	85-96 97 98 99 Bats: L Vs LHP 0-5 6 7-19 20-30 31 32 33-48 49-53 54-60 61 62-67 68-70	FO-CF FO-LF LO-2B ROE/LO BK/WP MAT Third HR 3B 2B 1B BB HBP ROE/PO SO GO-1B GO-2B GO-P GO-SS GO-3B	81-91 92-96 97 98 99 Eddie THE basem vs RHP 0-6 7 8-10 11-28 29-39 40 41 42-50 51-54 55-61 62 63-67 68-70	BA: OBF SLG T EWS an-1B BR M SBC 77 INJ 22B RG N G	284 2: 348 3: 429 hrows: R SHC 89 SBO E EC 4
88-96 97 98 99 Bats: R Vs LHP 0-1 2-5 6-24 25-33 34-36 37-44 45-47 48-52 53 54-60 61-66 67-72 73-84	FO-LF LO-2B ROE/LO BK/WP Seco HR 3B 2B 1B BB HBP ROE/PO SO GO-1B GO-2B GO-P GO-SS GO-3B FO-RF FO-CF	78-87 88-96 97 98 99 Glen BBA ndbas vs RHP 0 1-5 6-19 20-29 30 31 32-42 43-46 47-53 54 55-62	BA: 2 OBP: 3 SLG: 5 Thro RD seman BR F S SBC 45 S INJ 57D RG P	328 540 ows: R 6HC 80 6BO E EC 4	75-85 86-96 97 98 99 Bats: R Vs LHP 0-7 8-11 12-26 27-36 37-38 39-56 57-59 60-64 65 66-71	FO-CF FO-LF LO-3B ROE/LO BK/WP AL Firstk HR 3B 2B 1B BB HBP ROE/PO SO GO-1B GO-2B GO-P GO-SS	75-85 86-96 97 98 99 Joe COO Sasem vs RHP 0-3 4 5-9 10-26 27-32 33-34 35-51 52-55 56-61 62 63-69	BA: OBP SLG: TH CK an-LF BR S SBC 49 INJ 23C RG N N	323 : 380 : 512 nrows: R SHC 89 SBO D Arm W	85-96 97 98 99 Bats: L Vs LHP 0-5 6 7-19 20-30 31 32 33-48 49-53 54-60 61 62-67	FO-CF FO-LF LO-2B ROE/LO BK/WP MAT Third HR 3B 2B 1B BB HBP ROE/PO SO GO-1B GO-2B GO-2B GO-PO GO-SS GO-3B FO-RF FO-CF	81-91 92-96 97 98 99 Eddie THE basem vs RHP 0-6 7 8-10 11-28 29-39 40 41 42-50 51-54 55-61 62 63-67	BA: OBF SLG T EWS an-1B BR M SBC 77 INJ 22B RG N G	284 2: 348 3: 429 hrows: R SHC 89 SBO E
88-96 97 98 99 Bats: R Vs LHP 0-1 2-5 6-24 25-33 34-36 37-44 45-47 48-52 53 54-60 61-66 67-72 73-84 85-96	FO-LF LO-2B ROE/LO BK/WP Seco HR 3B 2B 1B BB HBP ROE/PO SO GO-1B GO-2B GO-P GO-SS GO-3B FO-RF FO-CF FO-LF	78-87 88-96 97 98 99 Glen BBA ndbass vs RHP 0 1-5 6-19 20-29 30 31 32-42 43-46 47-53 54-62 63-68 69-73 74-84 85-96	BA: 2 OBP: 3 SLG: 5 Thro RD seman BR F S SBC 45 S INJ 57D RG P Year: 19 Team: BA: 2	328 540 ows: R 6HC 80 6BO E EC 4 982 Atl	75-85 86-96 97 98 99 Bats: R Vs LHP 0-7 8-11 12-26 27-36 37-38 39-56 57-59 60-64 65 66-71 72-76 77-80 81-88 89-96	FO-CF FO-LF LO-3B ROE/LO BK/WP AL Firsth HR 3B 2B 1B BB HBP ROE/PO SO GO-1B GO-2B GO-9 GO-9 GO-9 GO-9 GO-9 GO-9 GO-9 GO-9	75-85 86-96 97 98 99 Joe COO COO COO COO COO COO VS RHP 0-3 4 5-9 10-26 27-32 33-34 35-51 52-55 56-61 62 63-69 70-75 76-79 80-88 89-96	BA: OBP SLG: TH CK an-LF BR S SBC 49 INJ 23C RG N N Year: Tean BA:	323 : 380 : 512 nrows: R SHC 89 SBO D Arm W EC 3	85-96 97 98 99 Bats: L Vs LHP 0-5 6 7-19 20-30 31 32 33-48 49-53 54-60 61 62-67 68-70 71-80 81-91 92-96	FO-CF FO-LF LO-2B ROE/LO BK/WP MAT Third HR 3B 2B 1B BB HBP ROE/PO SO GO-1B GO-2B GO-P GO-SS GO-SS GO-SS GO-3B FO-RF FO-CF FO-LF	81-91 92-96 97 98 99 Eddie THE basem vs RHP 0-6 7 8-10 11-28 29-39 40 41 42-50 51-54 55-61 62 63-67 68-70 71-81 82-92 93-96	BA: OBF SLG T EWS an-1B BR M SBC 77 INJ 22B RG N G Year Tear BA:	284 2: 348 3: 429 2: 429 3: 429
88-96 97 98 99 Bats: R Vs LHP 0-1 2-5 6-24 25-33 34-36 37-44 45-47 48-52 53 54-60 61-66 67-72 73-84 85-96 97	HU Seco HR 3B 2B 1B BB HBP ROE/PO SO GO-1B GO-2B GO-2B GO-9S GO-3S GO-3S FO-RF FO-CF FO-LF LO-3B	78-87 88-96 97 98 99 Glen BBA ndbass vs RHP 0 1-5 6-19 20-29 30 31 32-42 43-46 47-53 54 55-62 63-68 69-73 74-84 85-96	BA: 2 OBP: 3 SLG: 5 Thro RD seman BR F S SBC 45 S INJ 57D RG P Year: 19 Team: BA: 2 OBP: 3	328 540 ows: R 6HC 80 6BO E EC 4 982 Atl	75-85 86-96 97 98 99 Bats: R Vs LHP 0-7 8-11 12-26 27-36 37-38 39-56 57-59 60-64 65 66-71 72-76 77-80 81-88 89-96 97	FO-CF FO-LF LO-3B ROE/LO BK/WP AL Firstk HR 3B 2B 1B BB HBP ROE/PO SO GO-1B GO-2B GO-2B GO-9S GO-3B FO-RF FO-CF FO-LF LO-3B	75-85 86-96 97 98 99 Joe COO COO COO COO COO COO COO COO COO CO	BA: OBP SLG: TH CK an-LF BR S SBC 49 INJ 23C RG N N Year: Tean BA: OBP	323 : 380 : 512 nrows: R SHC 89 SBO D Arm W EC 3	85-96 97 98 99 Bats: L Vs LHP 0-5 6 7-19 20-30 31 32 33-48 49-53 54-60 61 62-67 68-70 71-80 81-91 92-96 97	FO-CF FO-LF LO-2B ROE/LO BK/WP MAT Third HR 3B 2B 1B BB HBP ROE/PO SO GO-1B GO-2B GO-2B GO-P GO-SS GO-3B FO-RF FO-CF FO-LF LO-1B	81-91 92-96 97 98 99 Eddie THE basem vs RHP 0-6 7 8-10 11-28 29-39 40 41 42-50 51-54 55-61 62 63-67 68-70 71-81 82-92 93-96 97	BA: OBF SLG T EWS an-1B BR M SBC 77 INJ 22B RG N G Year Tear BA: OBF	284 2: 348 3: 429 2: 429 3: 429 3: 429 4: 429 5: 429 5: 429 5: 429 6: 1959 6: 390
88-96 97 98 99 Bats: R Vs LHP 0-1 2-5 6-24 25-33 34-36 37-44 45-47 48-52 53 54-60 61-66 67-72 73-84 85-96	FO-LF LO-2B ROE/LO BK/WP Seco HR 3B 2B 1B BB HBP ROE/PO SO GO-1B GO-2B GO-P GO-SS GO-3B FO-RF FO-CF FO-LF	78-87 88-96 97 98 99 Glen BBA ndbass vs RHP 0 1-5 6-19 20-29 30 31 32-42 43-46 47-53 54-62 63-68 69-73 74-84 85-96	BA: 2 OBP: 3 SLG: 5 Thro RD seman BR F S SBC 45 S INJ 57D RG P Year: 19 Team: BA: 2	328 540 ows: R 6HC 80 6BO E EC 4 982 Atl	75-85 86-96 97 98 99 Bats: R Vs LHP 0-7 8-11 12-26 27-36 37-38 39-56 57-59 60-64 65 66-71 72-76 77-80 81-88 89-96	FO-CF FO-LF LO-3B ROE/LO BK/WP AL Firsth HR 3B 2B 1B BB HBP ROE/PO SO GO-1B GO-2B GO-9 GO-9 GO-9 GO-9 GO-9 GO-9 GO-9 GO-9	75-85 86-96 97 98 99 Joe COO COO COO COO COO COO VS RHP 0-3 4 5-9 10-26 27-32 33-34 35-51 52-55 56-61 62 63-69 70-75 76-79 80-88 89-96	BA: OBP SLG: TH CK an-LF BR S SBC 49 INJ 23C RG N N Year: Tean BA:	323 : 380 : 512 nrows: R SHC 89 SBO D Arm W EC 3	85-96 97 98 99 Bats: L Vs LHP 0-5 6 7-19 20-30 31 32 33-48 49-53 54-60 61 62-67 68-70 71-80 81-91 92-96	FO-CF FO-LF LO-2B ROE/LO BK/WP MAT Third HR 3B 2B 1B BB HBP ROE/PO SO GO-1B GO-2B GO-P GO-SS GO-SS GO-SS GO-3B FO-RF FO-CF FO-LF	81-91 92-96 97 98 99 Eddie THE basem vs RHP 0-6 7 8-10 11-28 29-39 40 41 42-50 51-54 55-61 62 63-67 68-70 71-81 82-92 93-96	BA: OBF SLG T EWS an-1B BR M SBC 77 INJ 22B RG N G Year Tear BA: OBF	284 2: 348 3: 429 2: 429 3: 429

Bats: B	oth	Т	hrows: R	
		Chipper	•	
			0	
	J	ONE	3	
	Third	basem	an-LF	
vs LHP		vs RHP	_	
0-2	HR	0-5		
3	3B	6	BR M	SHC 59
4-8	2B	7-13	CDC 07	SBO E
9-24	1B	14-30	SBC 87	3BU E
25-34	BB	31-46	INJ 37D	Arm A
	HBP			
35-37	ROE/PO	47-48		
38-50	so	49-60		
51-54	GO-1B	61-63	RG N G	EC 4
55-58	GO-2B	64-69		
59	GO-P	70		
60-65	GO-SS	71-73	V	. 2007
66-71	GO-3B	74-76		: 2007 n: Atl
72-76 77-87	FO-RF FO-CF	77-85 86-93	rear	n: Au
88-96	FO-LF	94-96	BA:	337
97	LO-1B	94-96 97		337 1: 425
98	ROE/LO	98		: 604
99	BK/WP	99		

	Al	l Timers	Atl				
Bats: R	Bats: R Throws:						
		Marcus					
		·II = 0	•				
	G	SILES	•				
	Seco	ndbas	eman				
vs LHP		vs RHP					
0-1	HR	0-1					
2	3B		BR M	SHC 69			
3-5	2B	2-7	SBC 74	SBO D			
6-20	1B	8-23	000 74	ODO D			
21-27	BB	24-34	INJ 33C	;			
28	HBP	35					
29-30	ROE/PO	36					
31-46	so	37-53					
47-51	GO-1B	54-57	RG N	EC 5			
52-56	GO-2B	58-61					
57	GO-P	62					
58-66	GO-SS	63-68					
67-72	GO-3B	69-73		r: 2006			
73-77	FO-RF	74-77	Tea	m: Atl			
78-87	FO-CF	78-87					
88-96	FO-LF	88-96		262			
97	LO-3B	97	~	P: 341			
98	ROE/LO	98	SLC	G: 387			
99	BK/WP	99					

	Yunel							
	ESCOBAR							
	Sho	ortstop	-3B					
vs LHP		vs RHP						
0	HR	0-1						
1	3B		BR M	SHC 75				
2-3	2B	2-6	SDC 40	SBO D				
4-23	1B	7-25	3DC 49	3BU D				
24-31	BB	26-36	INJ 32C					
32	HBP	37						
33	ROE/PO	38-39						
34-40	so	40-51						
41-42	GO-1B	52-54	RG N G	EC 5				
43-47	GO-2B	55-58	NG N G	EC 3				
48-49	GO-P	59						
50-59	GO-SS	60-65						
60-68	GO-3B	66-71	Year	: 2008				
69-75	FO-RF	72-76	Tea	m: Atl				
76-86	FO-CF	77-87						
87-96	FO-LF	88-96	BA:	288				
97	LO-SS	97		P: 366				
98	ROE/LO	98	SLG	i: 401				
99	BK/WP	99						
Bats: L			Т	hrows: L				

Bats: R

Copyright 2014-2020 by LIS Games

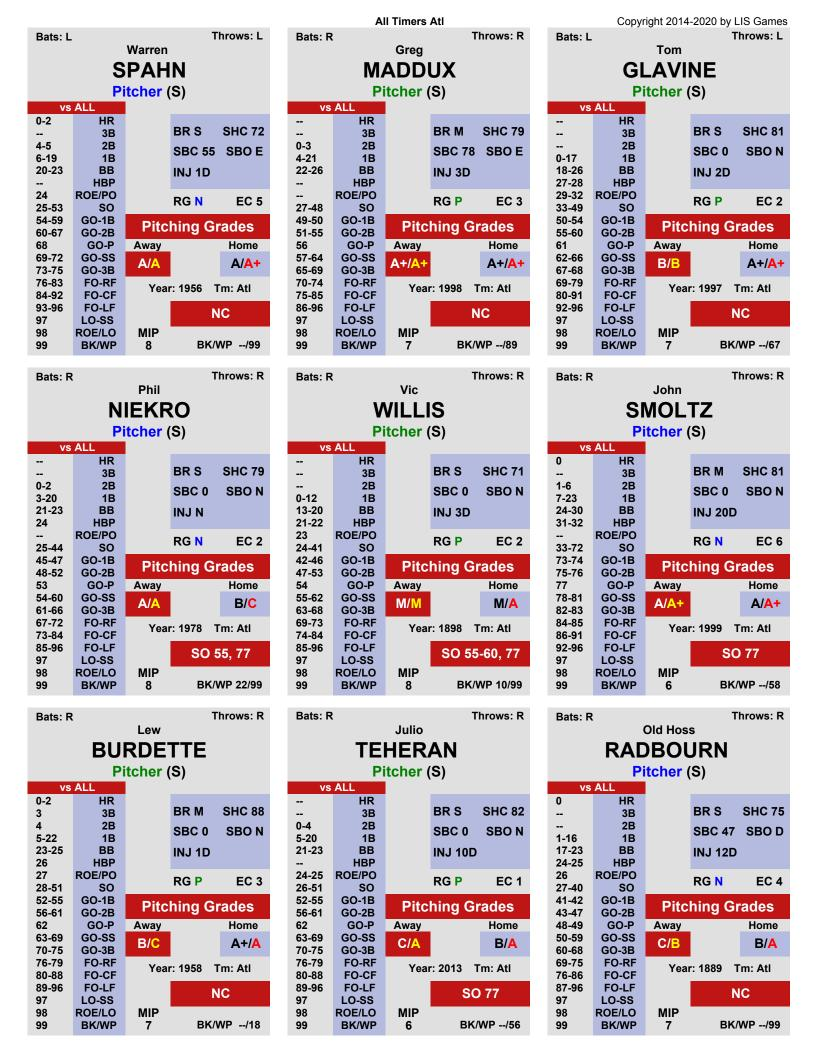
Throws: R


Bats: R			Throws: R
		Dale	
	MU	JRPI	ΗY
	Centerfi	elder- <mark>F</mark>	RF-1B-LF
vs LHP		vs RHP	
0-7	HR	0-3	
	3B	4-5	BR M SHC 74
8-12	2B	6-9	SBC 79 SBO C
13-26	1B	10-24	00010 0000
27-41	BB	25-34	INJ N Arm E
	HBP	35	
42	ROE/PO	36	
43-61	so	37-56	
62-63	GO-1B	57-59	RG G N N P EC 5
64-66	GO-2B	60-64	NO ON NI LOO
67	GO-P	65	
68-72	GO-SS	66-71	
73-77	GO-3B	72-76	Year: 1984
78-80	FO-RF	77-80	Team: Atl
81-89	FO-CF	81-88	
90-96	FO-LF	89-96	BA: 290
97	LO-SS	97	OBP: 372
98	ROE/LO	98	SLG: 547
99	BK/WP	99	

Bats: R			Throws: R					
		Andruw						
	14	ONE	C					
	J	ONE	3					
	Center	fielder	-RF-LF					
vs LHP		vs RHP						
0-1	HR	0-5						
	3B		BR M SHC 85					
2-6	2B	6-10	SBC 70 SBO D					
7-17	1B	11-22	0D0 70 0D0 D					
18-36	BB	23-34	INJ 19A Arm E					
	HBP	35-36						
	ROE/PO	37						
37-58	so	38-57						
59-61	GO-1B	58-59	RGPPN EC 3					
62-66	GO-2B	60-64	KOTT K LOS					
67	GO-P	65						
68-72	GO-SS	66-71						
73-77	GO-3B	72-76	Year: 2002					
78-80	FO-RF	77-80	Team: Atl					
81-88	FO-CF	81-88						
89-96	FO-LF	89-96	BA: 264					
97	LO-3B	97	OBP: 366					
98	ROE/LO	98	SLG: 513					
99	BK/WP	99						

Data. L						
JUSTICE						
Righ	tfielde	er-LF				
	vs RHP					
HR	0-4					
3B	5	BR M SHC 49				
2B	6-9	SBC 57 SBO C				
1B		OBO OF OBO O				
	22-33	INJ 46C Arm W				
so	34-53					
		RGNG EC5				
		NONO LOO				
GO-P	66					
GO-SS	67-71					
	72-75	Year: 1990				
FO-RF	76-82	Team: Atl				
FO-CF	83-90					
FO-LF	91-96	BA: 282				
LO-1B	97	OBP: 373				
ROE/LO	98	SLG: 535				
BK/WP	99					
	HR 3B 2B 1B BB HBP ROE/PO SO GO-1B GO-2B GO-P GO-SS GO-3B FO-RF FO-CF FO-LF LO-1B ROE/LO	Rightfields vs RHP HR 0-4 3B 5 2B 6-9 1B 10-21 BB 22-33 HBP ROE/PO 50 34-53 GO-1B 54-58 GO-2B 59-65 GO-P 66 GO-SS 67-71 GO-3B 72-75 FO-RF 76-82 FO-CF 83-90 FO-LF 91-96 LO-1B 97 ROE/LO 98				

Leftfielder-CF- vs LHP vs RHP	- 2 D
0-4 HR 0-5	RF SHC 70
- 35	ir эпс / 0
5-8 2B 7-9 SB	C 73 SBO B
9-24 1B 10-23	
	J 35B Arm A
HBP 32	
39 ROE/PO 33-35	
40-46 SO 36-55	
47-51 GO-1B 56-58 RG	NNN EC 5
52-56 GO-2B 59-63	NIN LOO
57 GO-P 64-65	
58-66 GO-SS 66-72	
67-72 GO-3B 73-78	Year: 1993
73-77 FO-RF 79-82	Team: Atl
78-87 FO-CF 83-90	
88-96 FO-LF 91-96	BA: 274
97 LO-2B 97	OBP: 345
98 ROE/LO 98	SLG: 510
99 BK/WP 99	





98

99

ROE/LO

BK/WP

MIP

98

99

BK/WP --/99

ROE/LO

BK/WP

MIP

1*

98

99

BK/WP --/99

ROE/LO

BK/WP

MIP

1*

BK/WP 29/99

TURNER Thirdbasoman-2B VELHP VSRIP 0-3 HR VSRIP 0-3 HR VSRIP 0-3 HR 0-2 BR N SHC 70 4 56 32 SB 3-7 SBC 77 SBC 0 4 58 3-7 SBC 77 SBC 0 4 28 5-7 SBC 44 SBC 8 7-720 HB 11-27 SBC 77 SBC 0 21-32 BB 2-33 INJ 47C 21-32 BB 2-33 INJ 47C 21-32 BB 2-33 INJ 47C 21-32 BB 2-34 INJ 26B 21-33 HBP 34-37 21-32 BB 2-34 INJ 26B 21-35 BB 2-35 SBC 28 SBC 2	Thirdbasman								All	Timers L	A N			Copyri	ight 2014	-2020 by L	IS Games
TURNER Thirdbaseman-2B Set HP	TURNER Thirdbaseman 2B VELUE VERTE 0.3 HR 0.2 BR M SHC 70 4 2B 8.2 SHR M SHC 90 7.720 18 11-27 SBC 77 SBO D 5.73 BB 2-32 SHR M SHC 70 4 2B 8-27 SBC 44 SBO E 5.73 SBC 78 SBO C 5.73 SBC 78 SBO C 5.740 18 11-27 SBC 77 SBO D 5.73 SBC 78 SBO C 5.740 18 11-27 SBC 77 SBO D 5.740 18 2-33 INJ 31B Arm A 4.2 BB 6.2 SBC 77 SBC 78 SBO C 5.740 18 11-27 SBC 77 SBC 78 SBC 78 SBC C 5.740 18 11-27 SBC 77 SBC 78 SBC 78 SBC C 5.740 18 11-27 SBC 77 SBC 78 SBC 78 SBC C 5.740 18 11-27 SBC 77 SBC 78 SBC 78 SBC C 5.740 18 11-27 SBC 77 SBC 78 SBC 78 SBC C 5.740 18 11-27 SBC 77 SBC 78 SB						Bats: R		D 14/-		hrows: R						
Thirdbaseman-2B Statip Visiting State	Thirdbaseman-ZB VS BILLY																
Value	VS RHP																
0-3 HR 0-2 BR M SHC 70 5-6 2B 3 10 SBC 77 SBO D 5-6 2B 3 10 SBC 77 SBO D 5-7 SBC 75 SBC D 5-8 2B 3 10 SBC 77 SBO D 5-8 2B 3 10 SBC 77 SBO D 5-9 3B 3 10 SBC 77 SBO D 5-9 3B 3B 3 10 SBC 77 SBO D 5-9 3B 3B 3- 10 SBC 77 SBO D 5-9 3B 3B 3- 10 SBC 77 SBO D 5-9 3B 3B 3- 10 SBC 77 SBO D 5-9 3B 3B 3- 10 SBC 77 SBO D 5-9 3B 3B 3- 10 SBC 77 SBO D 5-9 3B 3B 3- 10 SBC 77 SBO D 5-9 3B 3B 3- 10 SBC 77 SBO D 5-9 3B 3B 3- 10 SBC 77 SBO D 5-9 3B 3B 3- 10 SBC 77 SBO D 5-9 3B 3B 3- 10 SBC 77 SBO D 5-9 3B 3B 3- 10 SBC 77 SBO D 5-9 3B 3B 3- 10 SBC 77 SBO D 5-9 3B 3B 3- 10 SBC 77 SBO D 5-9 3B 3B 3- 10 SBC 77 SBO D 5-9 3B 3B 3- 10 SBC 77 SBO D 5-9 3B 3B 3- 10 SBC 77 SBO D 5-9 3B 3B 3- 10 SBC 77 SBO D 5-9 3B 3B 3- 10 SBC 77 SBO D 5-9 3B 3B 3- 10 SBC 77 SBO D 5-9 3B 3B 3B 3- 10 SBC 77 SBO D 5-9 3B 3B 3B 3- 10 SBC 77 SBO D 5-9 3B 3B 3B 3- 10 SBC 77 SBO D 5-9 3B 3B 3B 3- 10 SBC 77 SBO D 5-9 3B 3B 3B 3- 10 SBC 77 SBO D 5-9 3B 3B 3B 3- 10 SBC 77 SBO D 5-9 3B 3B 3B 3B 3- 10 SBC 77 SBO D 5-9 3B 3B 3B 3B 3- 10 SBC 77 SBO D 5-9 3B 3B 3B 3B 3- 10 SBC 77	1-3			Third					Thir					Sho			
4	4		HP	HR					HR					HR			
7.20	1-20	4		3B		BR M	SHC 70		3B	4	BR M	SHC 89	1-2	3B	2	BR F	SHC 72
21-32 BB 28-33 INJ 47C	24-39 BB 23-36 INJ 25B 21-36 BB 23-36 INJ 25B 23		0			SBC 77	SBO D				SBC 44	SBO E				SBC 76	SBO C
		21-3		ВВ	28-33	INJ 47C		24-39	ВВ	23-36	INJ 25B			ВВ	23-35	INJ 26B	
34-53 SO 39-53 SC-6 SC-7 SDC-18 S-6-6 SC-7 SDC-18 S-6-6 SC-7 SDC-18 S-6-6 SC-7 SDC-18 S-6-6 SC-7 SDC-7	34-57 GO-18 34-57 GO-18 34-57 GO-18 54-57 GO-18 52-55 GO - 28 54-75 GO-18 54-57 GO-18 52-55 GO - 28 54-75 GO - 28 54-7																
Section GO-2B Section Sectio	Section Go.28 Section Go.28 Section Go.29 Section Go.29 Section Go.29 Section Go.28 Section Go.29 Section Go.29 Section Go.29 Section Go.29 Section	34-		so	39-53			40-53	so	40-51			39-46	so	39-48		
62	Second S					RG N N	EC 3				RG N	EC 3				RG N N	EC 4
Section Sect	September Sept	62		GO-P	62			62	GO-P	62			57	GO-P	56		
T4-77 FO-RF T4-77 Toam: LAN T3-77 FO-RF T6-79 Toam: LAN T3-77 FO-RF T6-79 Toam: LAN T3-77 FO-RF T6-74 Toam: LAN T8-87 FO-CF T6-87 FO-CF T6-87 FO-CF T6-87 FO-CF T6-87 FO-CF T6-87 FO-CF T6-87 FO-CF F0-CF F0-C	TA-77 FO-RF TA-77 Team: LA N Ta-77 FO-RF Ta-78 Ta-					Year:	2015				Year:	1976				Year	: 1953
Babs	Base FOLF Base	74-7	77	FO-RF	74-77			74-77	FO-RF	76-79			73-77	FO-RF	70-74		
98	Second S					BA·	294				RΔ·	277				BA.	271
Bats: L	Bats: L		,		97	OBP	: 370		LO-SS		OBP:	386		LO-3B	97	OBF	: 374
Bats: L	Bats: L Willie DAYIS CAMPANELLA Roy CAMPANELLA SCIOSCIA Catcher VS RTP O					SLG:	: 491				SLG:	462				SLG	: 420
Cambridge	Note	33		DIV/VVP	33			33	DIV/VVP	99			99	DIV/VVP	99		
Campanism	Campain Catcher Cat	Bat	s: L			Tł	rows: L	Bats: R			Th	rows: R	Bats: L			Т	hrows: R
Centerfielder	VSLHP			_						•							
VS LHP	VS_LHP)AVI	S			CAM	PAN	ELLA			SC	IOS	CIA	
0 HR 0-1 1-2 BR F SHC 61	O			Cer	nterfie	lder				Catche	er				Catche	r	
1-2 3B	1-2 3B 2 3B 7-2 BR F SHC 61		HP	LID					LID					UD			
10-28 1B 7-29 SBC 78 SBU C 14-28 1B 9-22 SBC 53 SBU E 2-10 1B 6-24 SBU E 29-31 BB 30-33 INJ 15B Arm A 39 HBP - 1	10-28 1B					BR F	SHC 61				BRM S	SHC 69				BR S	SHC 84
10-28	19-28 1B	3-9		2B		SBC 76	SBO C		2B		SBC 54	SBO E		2B		SBC 55	SBO E
ROE/PO 34-35 32-38 SO 36-42 39-45 GO-18 43-49 40 ROE/PO 35 36-47 SO 36-47 39-45 GO-28 52-56 GO-28 5	HBP										IN.I 34C					INJ 50C	
32-38 SO 36-42 39-45 GO-1B 43-49 46-55 GO-2B 50-58 56-57 GO-P 59 58-63 GO-SS 60-64 64-66 GO-3B 65-69 Year: 1971 67-72 GO-3B 65-69 Year: 1950 63-66 GO-3B 66-69 Year: 1984 67-78 FO-RF 70-79 Team: LAN 73-77 FO-RF 70-74 Team: LAN 67-78 FO-RF 70-79 GO-9 91-96 FO-LF 91-96 BA: 309 88-96 FO-LF 86-96 BA: 281 91-96 FO-LF 91-96 BA: 309 98 ROE/LO 98 SLG: 448 98 ROE/LO 98 SLG: 448 99 BK/WP 9	32-38 SO 36-42 39-45 GO-1B 43-49 46-55 GO-1B 43-49 46-55 GO-1B 50-58 66-67 GO-P 59 58-63 GO-S 60-64 64-66 GO-S 60-64 64-67-72 GO-S 60-69 7-8-7-7-7-7-7-7-7-7-7-7-7-7-7-7-7-7-7-7					110 102	Anna										
39-45 GO-1B 43-49	39-45 GO-18 43-49 46-55 GO-28 50-56 GO-28 50-55 52-56 GO-28 50-57 GO-P 59 58-63 GO-85 50-58 52-56 GO-85 51-55 GO-P 59 58-63 GO-85 51-56 GO-95 51-56 GO		38								,	AR -20					AR -4
56-57	56-57 GO-P 59 58-63 GO-SS 60-64 64-66 GO-SS 60-64 64-66 GO-SS 60-64 67-78 FO-RF 70-79 Team: LA N 73-77 FO-RF 70-74 Team: LA N 79-90 FO-CF 80-90 91-96 FO-LF 91-96 BA: 309 88-96 FO-LF 86-96 BA: 281 91-96 FO-LF 91-96 BA: 309 97 ROBP: 330 97 ROBP: 330 97 ROBP: 340 99 BK/WP 99					RG N	EC 2		GO-1B		RG P	EC 3				RG P	EC 4
58-63 GO-SS 60-64 64-66 GO-3B 65-69 Year: 1971 67-78 FO-RF 70-79 Team: LA N 79-90 FO-CF 80-90 91-96 FO-LF 91-96 BA: 309 97 LO-1B 97 OBP: 330 97 LO-3B 97 OBP: 364 99 BK/WP 99 BK/WP 99 BAS: Both Throws: R Maury Bats: Both Throws: R Maury WILLS Shortstop-3B VS LHP WRIP	58-63 GO-SS 60-64 64-66 GO-SB 65-69																
FO-RF	67-78 FO-RF 70-79 Team: LA N 73-77 FO-RF 70-74 Team: LA N 79-90 FO-CF 80-90 P1-96 BA: 309 88-96 FO-LF 86-96 BA: 281 91-96 FO-LF 91-96 BA: 309 91-96 FO-LF 91-96 BA: 309 97 LO-3B 97 OBP: 364 97 LO-2B 97 OBP: 367 98 ROE/LO 98 SLG: 448 98 ROE/LO 98 SLG: 551 99 BK/WP 99 SLG: 551 99 BK/WP 99 SLG: 551 99 BK/WP 99 SLG: 370 99 S					V	4074		GO-SS		V	1050				V	4004
79-90 FO-CF 80-90 91-96 FO-LF 91-96 BA: 309 97 LO-1B 97 OBP: 330 98 ROE/LO 98 SLG: 448 99 BK/WP 99 SLG: 551 98 ROE/LO 98 SLG: 448 98 ROE/LO 98 SLG: 551 99 BK/WP 99 SLG: 551 98 ROE/LO 98 SLG: 370 99 BK/WP 99 SLG: 551 98 ROE/LO 98 SLG: 370 99 BK/WP 99 SLG: 551 98 ROE/LO 98 SLG: 370 99 BK/WP 99 SLG: 551 98 ROE/LO 98 SLG: 370 99 BK/WP 99 SLG: 551 98 ROE/LO 98 SLG: 370 99 BK/WP 99 SLG: 551 98 ROE/LO 98 SLG: 370 99 BK/WP 99 SLG: 551 98 ROE/LO 98 SLG: 370 99 BK/WP 99 SLG: 551 98 ROE/LO 98 SLG: 370 99 BK/WP 99 SLG: 551 98 ROE/LO 98 SLG: 370 99 BK/WP 99 SLG: 551 98 ROE/LO 98 SLG: 370 99 BK/WP 99 SLG: 551 98 ROE/LO 98 SLG: 370 99 BK/WP 99 SLG: 551 98 ROE/LO 98 SLG: 370 99 BK/WP 99 SLG: 370 99 BK/WP 99 SLG: 551 98 ROE/LO 98 SLG: 370 99 BK/WP 99 SLG: 551 98 ROE/LO 98 SLG: 370 99 BK/WP 99 SLG: 370 98 ROE/LO 98 SLG: 370 99 BK/WP 99 SLG: 370 99 BK/WP 99 SLG: 370 98 ROE/LO 98 SLG: 370 99 BK/WP 99 SLG: 370 98 ROE/LO 98 SLG: 370 99 BK/WP 99 SLG: 370 98 BC/LO 98 SLG: 370 99 BK/WP 99 SLG: 370 99 BK/WP	79-90 FO-LF 80-90 91-96 BA: 309 91-96 FO-LF 91-96 BA: 309 97 OBP: 330 97 LO-3B 98 ROE/LO 98 SLG: 448 98 ROE/LO 98 SLG: 448 98 ROE/LO 98 SLG: 551 98 ROE/LO 98 SLG: 370 99 BK/WP 99 SLG: 551 98 ROE/LO 98 SLG: 370 99 BK/WP 99 SLG: 370 97 97 OBP: 381																
97 LO-1B 97 OBP: 330 98 ROE/LO 98 SLG: 448 98 ROE/LO 98 SLG: 551 98 ROE/LO 98 SLG: 370 99 BK/WP 99 SLG: 551 98 ROE/LO 98 SLG: 370 99 BK/WP 99 SLG: 370	97 LO-1B 97 OBP: 330 98 ROE/LO 98 SLG: 448 99 88 ROE/LO 98 SLG: 448 99 88 ROE/LO 98 SLG: 370 99 BK/WP 99 SLG: 370 99 SLG: 3	79-9	90	FO-CF	80-90	D.4.	000	78-87	FO-CF	75-85	DA.	004	79-90	FO-CF	80-90	D.4.	070
98 ROE/LO 98 BK/WP 99 SLG: 448 99 BK/WP 99 SLG: 551 98 ROE/LO 98 BK/WP 99 SLG: 370 99 BK/WP 9	98		96														
Bats: Both	Bats: Both Maury WILLS Shortstop-3B VS LHP HR HR HR BR F SHC 75 SBC 77 SBO A SBC 69 SBO B SBC 69 SBO D	98		ROE/LO	98			98	ROE/LO	98			98	ROE/LO	98		
Name	Name	99		BK/WP	99			99	BK/WP	99			99	BK/WP	99		
Name	Name	Bat	s: Bo	oth		Tł	rows: R	Bats: R			Th	rows: R	Bats: R			Т	hrows: R
Shortstop-3B VS LHP	Shortstop-3B VS LHP				Maury					Gil					Steve		
Shortstop-3B Vs LHP 3B 0 3-25 1B	Shortstop-3B			V	VILL	S			HC	DDG	ES			G/	ARV	EY	
vs LHP vs RHP	VS LHP VS RHP HR 3B 0 0 0 0-8 HR 0-3																
3B 0 BR F SHC 75 3B 4 BR M SHC 42 3 3B 2 BR M SHC 66 0-2 2B 1-3 3-25 1B 4-27 26-34 BB 28-34 INJ 31B 28-41 BB 23-33 INJ 39C 31-33 BB 30-33 INJ 7A HBP 35 ROE/PO 35 36-46 SO 36-42 47-51 GO-1B 43-49 52-56 GO-2B 50-58 RG N N EC 5 59-61 GO-2B 60-64 RG G EC 3 GO-2B 60-64 RG GO-2B 60-64	3B 0 BR F SHC 75 3B A 9-15 2B 5-7 3-25 1B 4-27 3B C 77 SBO A 4-27 1B 8-22 5B 5-7 1B 8-29 1D-30 1B 8-29 3B 3D-30 1B 3D-30 1B 8-29 3B 3D-30 1B 3D-30 1B 8-29 3B 3D-30 1B 3D-30	vs LI	HP							vs RHP					vs RHP		
0-2 2B 1-3 3-25 1B 4-27 3-25 1B	0-2 2B 1-3 3-25 1B 4-27 3-25 1B 4-27 3-25 1B 28-34 INJ 31B 28-41 BB 23-33 HBP 34-27 1B 32-33 HBP 34-27 1B 32-33 HBP 34-27 1B 34-27 1B 34-28 HBP 34				 0	BR F	SHC 75			0-3 4	BRM S	SHC 42				BR M	SHC 66
26-34 BB 28-34 INJ 31B 28-41 BB 23-33 INJ 39C 31-33 BB 30-33 INJ 7A	26-34 BB 28-34 INJ 31B 28-41 BB 23-33 INJ 39C 31-33 BB 30-33 INJ 7A				1-3				2B	5-7					3-7		
HBP 34 HBP 34 HBP 35	HBP 34 35 ROE/PO 35 36-46 SO 36-42						OBOA										ODO D
36-46 SO 36-42 47-51 GO-1B 43-49 52-56 GO-2B 50-58 RG N N EC 5 59-61 GO-2B 60-64 RG G EC 3 37-48 SO 37-45 49-50 GO-1B 46-47 48-52 RG N N EC 2	36-46 SO 36-42 47-51 GO-1B 43-49 GO-2B 50-58 GO-2B 50-58 GO-2B 50-58 GO-2B 60-64 GO-2B 67-72 GO-3B 65-69 Year: 1963 73-77 GO-3B 73-77 FO-RF 70-79 Team: LA N 78-87 FO-CF 80-90 81-88 FO-CF 81-88 89-96 FO-LF 91-96 BA: 302 89-96 FO-LF 89-96 BA: 319 97 OBP: 351		,	HBP		INJ 31B			HBP	34	INJ 39C			HBP	34	INJ /A	
47-51 GO-1B 43-49 50-58 RG N N EC 5 59-61 GO-2B 60-64 RG G EC 3 49-50 GO-1B 46-47 48-52 RG N N EC 2	47-51 GO-1B 43-49 FG N N EC 5 59-61 GO-1B 62-66 GO-2B 60-64 FG GO-2B FG GO-2B FG GO-2B 60-64 FG GO-2B FG		16														
52-56 GO-2B 50-58 62-66 GO-2B 60-64 51-55 GO-2B 48-52	52-56 GO-2B 50-58 60-64 60-2B 60-64 51-55 GO-2B 48-52 57 GO-P 59 67 GO-P 65 56 GO-P 53 58-66 GO-SS 60-64 68-72 GO-SS 66-71 57-64 GO-SS 54-60 67-72 GO-3B 65-69 Year: 1963 73-77 GO-3B 72-76 Year: 1959 65-69 GO-3B 61-66 Year: 1975 73-77 FO-RF 70-79 Team: LA N 78-80 FO-RF 77-80 Team: LA N 70-74 FO-RF 67-72 Team: LA N 78-87 FO-CF 80-90 81-88 FO-CF 81-88 75-85 FO-CF 73-84 88-96 FO-LF 91-96 BA: 302 89-96 FO-LF 89-96 BA: 276 86-96 FO-LF 85-96 BA: 319 97 LO-3S 97 OBP: 351					PG N N	EC 5				PG G	EC 3				PG N N	EC 2
	58-66 GO-SS 60-64 68-72 GO-SS 66-71 57-64 GO-SS 54-60 67-72 GO-3B 65-69 Year: 1963 73-77 GO-3B 72-76 Year: 1959 65-69 GO-3B 61-66 Year: 1975 73-77 FO-RF 70-79 Team: LA N 78-80 FO-RF 77-80 Team: LA N 70-74 FO-RF 67-72 Team: LA N 78-87 FO-CF 80-90 81-88 FO-CF 81-88 FO-CF 75-85 FO-CF 73-84 88-96 FO-LF 91-96 BA: 302 89-96 FO-LF 89-96 BA: 276 86-96 FO-LF 85-96 BA: 319 97 LO-SS 97 OBP: 355 97 OBP: 351 OBP: 351		56			NO N N	LC 3				NO O	LC 3				KG N N	LC Z
58-66 GO-SS 60-64 68-72 GO-SS 66-71 57-64 GO-SS 54-60	73-77 FO-RF 70-79 Team: LA N 78-80 FO-RF 77-80 Team: LA N 78-87 FO-CF 80-90 81-88 FO-CF 81-88 FO-CF 75-85 FO-CF 73-84 88-96 FO-LF 91-96 BA: 302 89-96 FO-LF 89-96 BA: 276 86-96 FO-LF 85-96 BA: 319 97 LO-SS 97 OBP: 355 97 LO-3B 97 OBP: 367 97 LO-3B 97 OBP: 351	58-6		GO-SS					GO-SS					GO-SS			
	78-87 FO-CF 80-90 81-88 FO-CF 81-88 75-85 FO-CF 73-84 88-96 FO-LF 91-96 BA: 302 89-96 FO-LF 89-96 BA: 276 86-96 FO-LF 85-96 BA: 319 97 LO-SS 97 OBP: 355 97 LO-3B 97 OBP: 367 97 LO-3B 97 OBP: 351																
78-87 FO-CF 80-90 81-88 FO-CF 81-88 75-85 FO-CF 73-84	97 LO-SS 97 OBP: 355 97 LO-3B 97 OBP: 367 97 LO-3B 97 OBP: 351	78-8	87	FO-CF				81-88	FO-CF	81-88				FO-CF	73-84		
			96														
		98		ROE/LO	98			97 98	ROE/LO	97 98			97 98	ROE/LO	97 98		
	99 BK/WP 99 99 BK/WP 99	99		BK/WP	99			99	BK/WP	99			99	BK/WP	99		

Bats: R Throws: R Jackie **ROBINSON** Secondbaseman-3B-1B-LF vs LHP vs RHP HR 3B 0-2 0-1 2 BRF **SHC 55** 3 4-9 2B 3-8 SBC 77 SBO C 10-26 **1B** 9-27 27-37 вв 28-41 INJ 26A Arm A 38 **HBP** 42 39 ROE/PO 43-44 40-41 SO 45-49 GO-1B 42-46 50-53 RGNNNNEC3 47-53 GO-2B 54-58 54 GO-P 59 55-62 GO-SS 60-66 63-68 GO-3B 67-72 Year: 1950 69-73 FO-RF Team: LA N 73-77 74-84 FO-CF 78-87 FO-LF BA: 328 85-96 88-96 **OBP: 423** 97 LO-SS 97 SLG: 500 98 ROE/LO 98

Secondbaseman-CF						
vs LHP		vs RHP				
0-1	HR	0-2				
2-3	3B		BR F SHC 82			
4-7	2B	3-6	SBC 87 SBO B			
8-26	1B	7-23	ODO OF ODO D			
27-35	BB	24-34	INJ 20B Arm A			
	HBP					
36	ROE/PO	35				
37-41	so	36-47				
42-46	GO-1B	48-51	RGNG EC5			
47-53	GO-2B	52-56	NONO LOO			
54	GO-P	57				
55-62	GO-SS	58-66				
63-68	GO-3B	67-72	Year: 1978			
69-73	FO-RF	73-77	Team: LA N			
74-84	FO-CF	78-87				
85-96	FO-LF	88-96	BA: 278			
97	LO-3B	97	OBP: 355			
98	ROE/LO	98	SLG: 421			
99	BK/WP	99				

All Timers LA N

Davey

LOPES

Throws: R

Throws: L

Bats: L

Bats: R

Bats: L

Throws: R

SNIDER							
Centerfielder-RF							
vs LHP		vs RHP					
0	HR	0-6					
1	3B		BR M	SHC 67			
2-9	2B	7-11	SBC 49	SBOE			
10-19	1B	12-24	300 43	3DO L			
20-28	BB	25-40	INJ 24A	Arm A			
	HBP						
29	ROE/PO	41					
30-52	so	42-55					
53-59	GO-1B	56-60	RG G G	EC 4			
60-67	GO-2B	61-67	NG G G	LC 4			
68	GO-P	68					
69-72	GO-SS	69-71					
73-75	GO-3B	72-73	Year	: 1956			
76-83	FO-RF	74-81	Team	: LA N			
84-92	FO-CF	82-92					
93-96	FO-LF	93-96	BA:	292			
97	LO-1B	97	OBP	P: 399			
98	ROE/LO	98	SLG	: 598			
99	BK/WP	99					
Bats: L			Т	hrows: L			

Copyright 2014-2020 by LIS Games

Duke

Throws: R

GUERRERO							
	Thirdba	asemai	n-LF-RF				
vs LHP		vs RHP					
0-5	HR	0-4					
6	3B	5	BR M SHC 89				
7-9	7-9 2B 6-9 SBC 69 SBO						
10-24	1B	10-25	300 09 300 0				
25-33	BB	26-37	INJ 16B Arm W				
3/1	LIDD						

99

99

Bats: R

BK/WP

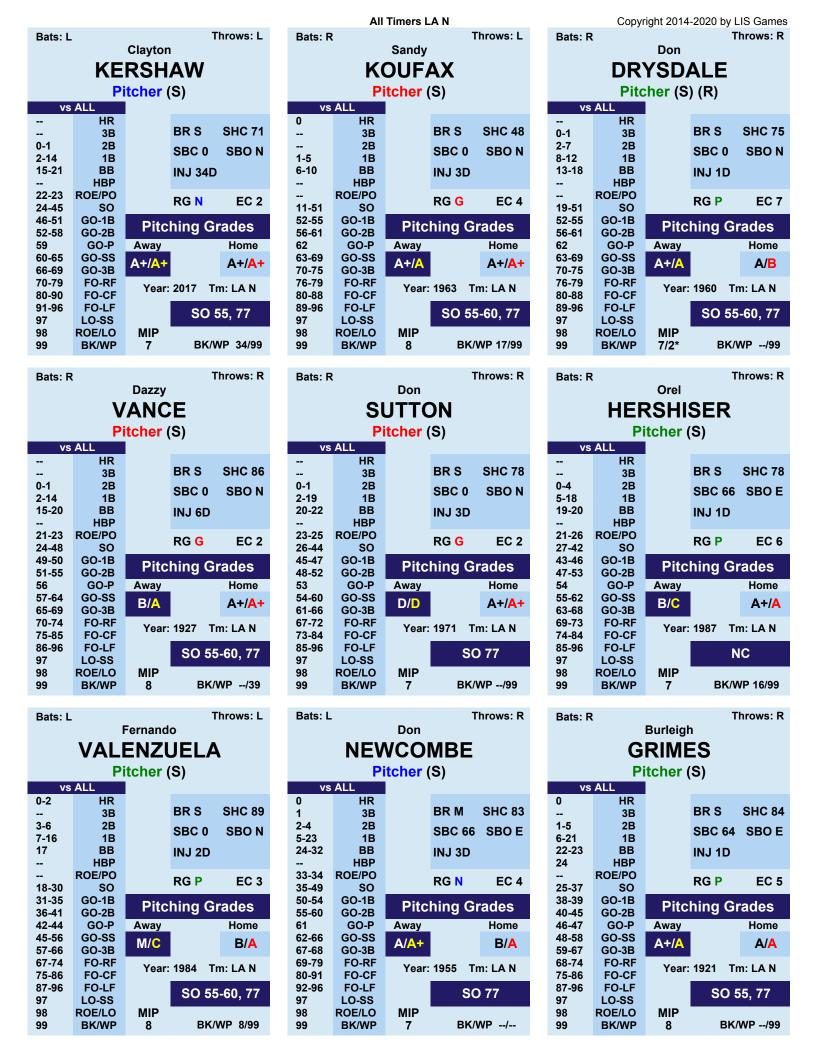
vs LHP		vs RHP	
0-5	HR	0-4	
6	3B	5	BR M SHC 89
7-9	2B	6-9	SBC 69 SBO C
10-24	1B	10-25	360 03 360 0
25-33	BB	26-37	INJ 16B Arm W
34	HBP		
	ROE/PO	38-39	
35-59	so	40-54	
60-61	GO-1B	55-57	RGNNN EC7
62-66	GO-2B	58-61	KONNN LO7
67	GO-P	62	
68-72	GO-SS	63-68	
73-77	GO-3B	69-73	Year: 1983
78-80	FO-RF	74-77	Team: LA N
81-88	FO-CF	78-87	
89-96	FO-LF	88-96	BA: 298
97	LO-3B	97	OBP: 373
98	ROE/LO	98	SLG: 531
99	BK/WP	99	

Cody							
	BELLINGER						
	Righ	ntfielde	er-1B				
vs LHP		vs RHP					
0-6	HR	0-6					
7	3B	7	BR M SHC 14				
8-11	2B	8-12	SBC 78 SBO D				
12-23	1B	13-22	0D0 70 0D0 D				
24-32	BB	23-35	INJ 29B Arm E				
33	HBP						
	ROE/PO	36					
34-57	so	37-64					
58-61	GO-1B	65-66	RGNN EC3				
62-68	GO-2B	67-71	KONN LOS				
69	GO-P	72					
70-73	GO-SS	73-76					
74-75	GO-3B	77-78	Year: 2017				
76-83	FO-RF	79-86	Team: LA N				
84-92	FO-CF	87-93					
93-96	FO-LF	94-96	BA: 267				
97	LO-2B	97	OBP: 352				
98	ROE/LO	98	SLG: 581				
99	BK/WP	99					

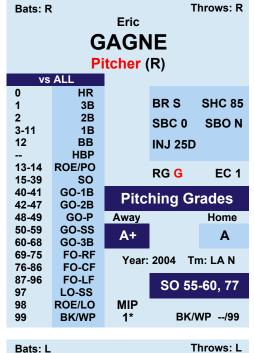
HERMAN						
	Rightf	fielder-	1B-LF			
vs LHP	vs LHP vs RHP					
0-1	HR	0-2				
2-3	3B	3-5	BR M SHC 61			
4-11	2B	6-10	SBC 64 SBO C			
12-26	1B	11-29	300 04 300 0			
27-32	BB	30-38	INJ 16A Arm A			
	HBP					
33	ROE/PO	39				
34-44	so	40-47				
45-51	GO-1B	48-53	RGNNN EC7			
52-58	GO-2B	54-60	KONNN LO7			
59	GO-P	61				
60-65	GO-SS	62-67				
66-69	GO-3B	68-70	Year: 1931			
70-79	FO-RF	71-80	Team: LA N			
80-90	FO-CF	81-91				
91-96	FO-LF	92-96	BA: 313			
97	LO-1B	97	OBP: 365			
98	ROE/LO	98	SLG: 525			
99	BK/WP	99				

Babe

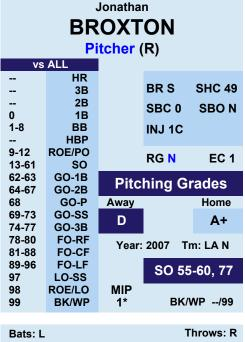
Bats: R Throws: R					
		Matt			
	L	/ E N / I	n		
	ľ	KEMI			
	Cent	erfielde	er-OF		
vs LHP		vs RHP			
0-3	HR	0-3			
4-5	3B		BR M SHC 32		
6-8	2B	4-11	SBC 73 SBO D		
9-23	1B	12-26	3BC 73 3BC D		
24-31	BB	27-35	INJ 44C Arm A		
	HBP				
32-33	ROE/PO				
34-51	so	36-62			
52-55	GO-1B	63-64	RG G G EC 5		
56-61	GO-2B	65-67	KOOO LOO		
62	GO-P	68			
63-69	GO-SS	69-73			
70-75	GO-3B	74-77	Year: 2014		
76-79	FO-RF	78-80	Team: LA N		
80-88	FO-CF	81-88			
89-96	FO-LF	89-96	BA: 287		
97	LO-2B	97	OBP: 346		
98	ROE/LO	98	SLG: 506		
99	BK/WP	99			







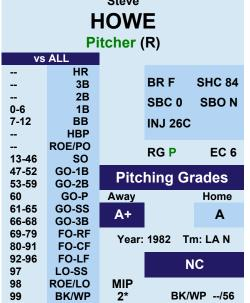
All Timers LA N

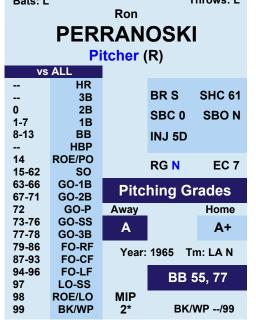


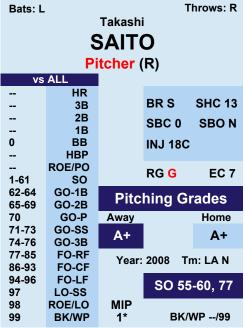
Copyright 2014-2020 by LIS Games

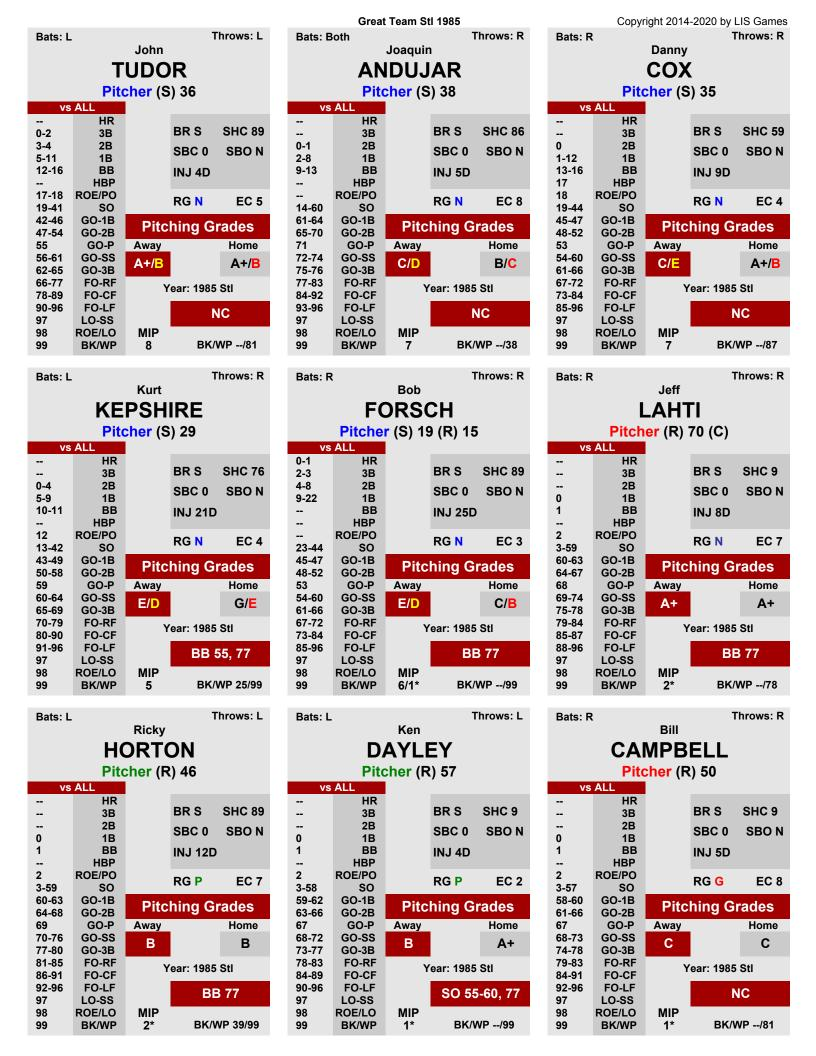
Bats: R

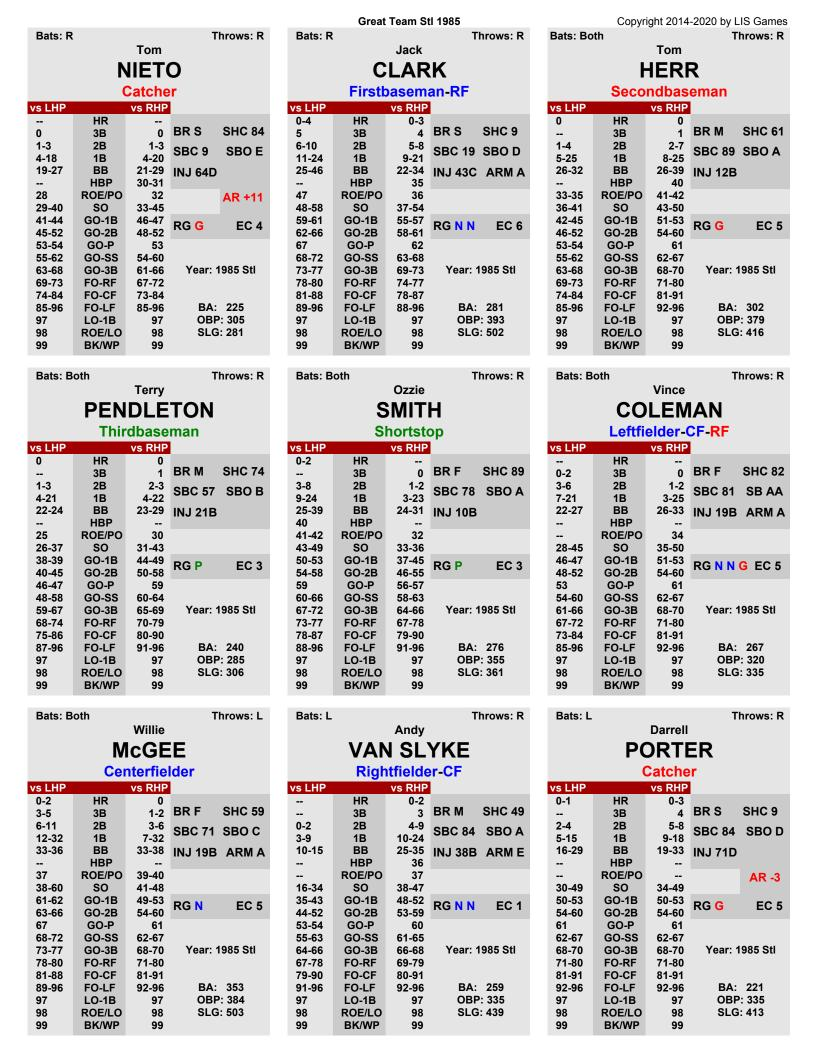
Throws: R

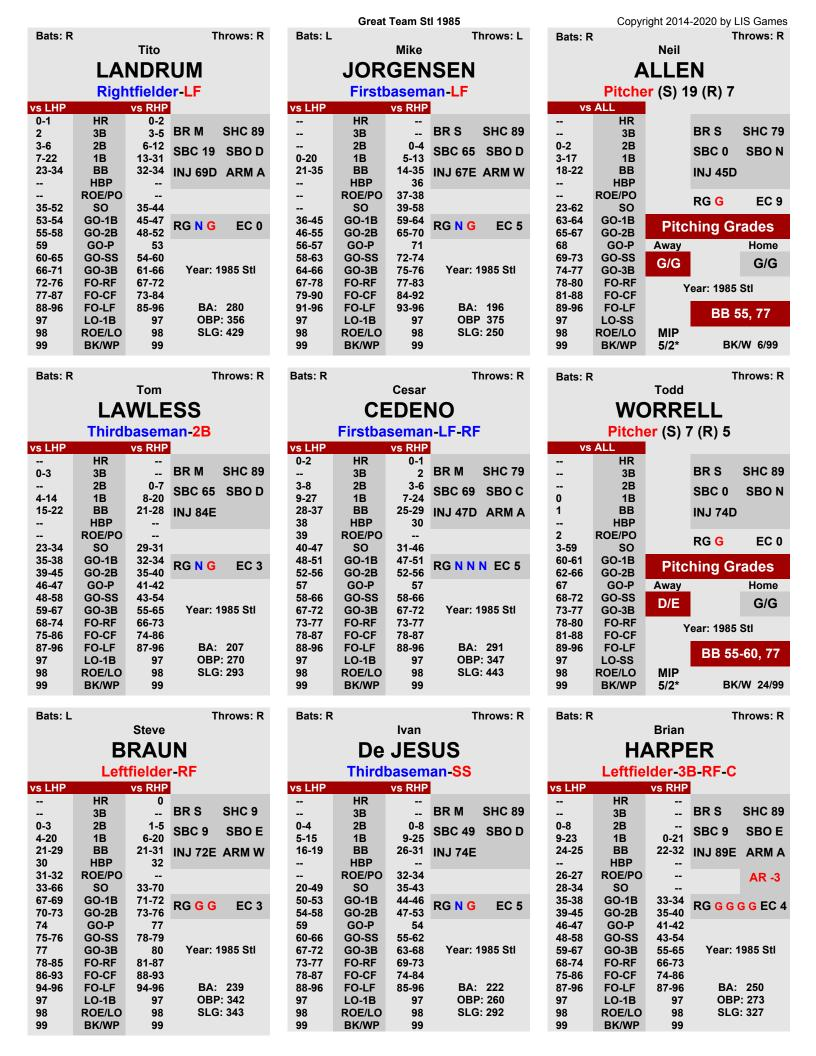






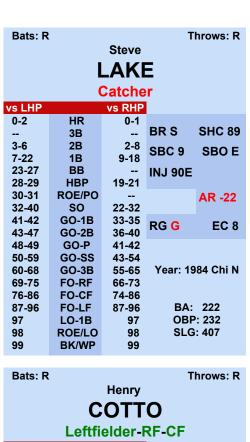








Great Team Chi N 1984 Copyright 2014-2020 by LIS G							-2020 by LIS Games				
Bats: R Throws: R Bobby			Bats: R	Bats: R Throws: R			Bats: R	Bats: R Throws: R			
	DERNIER				SANDBERG				Gary MATTHEWS		
					Secondbaseman				Leftfielder		
vs LHP vs RHP			vs LHP	Seco	vs RHP	_	vs LHP	L	vs RHP		
	HR	0		0	HR	0-2		0-2	HR	0-1	
0 1-3	3B 2B	1 2-5	BR F SHC 89 SBC 71 SBO A	1-5 6-10	3B 2B	3-4 5-9	BR F SHC 82 SBC 81 SBO A	 3-5	3B 2B	2 3-5	SBC 67 SBO C
4-21 22-34	1B BB	6-24 25-34		11-32 33-39	1B BB	10-26 27-34		6-27 28-38	1B BB	6-20 21-40	
	HBP	35	INJ 41B ARM A		HBP	35	INJ 15B		HBP	41	INJ 39B Arm A
35 36-43	ROE/PO SO	36-37 38-46		40 41-50	ROE/PO SO	36-37 38-53		39-41 42-54	ROE/PO SO	42 43-59	
44-47	GO-1B	47-51	RGP EC 3	51-53	GO-1B	54-55	RG P EC 1	55-57	GO-1B	60-61	RG G EC 9
48-52 53	GO-2B GO-P	52-56 57		54-58 59	GO-2B GO-P	56-61 62		58-61 62	GO-2B GO-P	62-66 67	
54-60	GO-SS GO-3B	58-66	Year: 1984 Chi N	60-66 67-72	GO-SS GO-3B	63-69 70-75	Year: 1984 Chi N	63-68 69-73	GO-SS GO-3B	68-72 73-77	Year: 1984 Chi N
61-66 67-72	FO-RF	67-72 73-77	rear: 1904 Cili N	73-77	FO-RF	70-75 76-79	tear: 1904 Cili N	74-77	FO-RF	78-80	rear: 1904 Cili N
73-84 85-96	FO-CF FO-LF	78-87 88-96	BA: 278	78-87 88-96	FO-CF FO-LF	80-88 89-96	BA: 314	78-87 88-96	FO-CF FO-LF	81-88 89-96	BA: 291
97	LO-1B	97	OBP: 356	97	LO-1B	97	OBP: 367	97	LO-1B	97	OBP: 410
98 99	ROE/LO BK/WP	98 99	SLG: 362	98 99	ROE/LO BK/WP	98 99	SLG: 520	98 99	ROE/LO BK/WP	98 99	SLG: 428
	2.011.				2.000				2.000		
Bats: R		17 - !41-	Throws: R	Bats: R		D	Throws: R	Bats: L			Throws: L
	MOI	Keith	AND			Ron	7		DI	Leon	A RA
			AND		The	CEY				JRH	
vs LHP	Rightile	vs RHP	IB-3B-C	vs LHP	Inir	dbase vs RHP	_	vs LHP	FIFS	tbase vs RHP	_
0-3	HR	0-2		0-5	HR	0-3		0	HR	0-4	
4 5-8	3B 2B	3 4-5	BR S SHC 65	 6-8	3B 2B	 4-8	BR S SHC 09	1 2-6	3B 2B	5 6-10	BR M SHC 9
9-25 26-35	1B BB	6-24	SBC 19 SBO D	9-19 20-34	1B BB	9-20	SBC 59 SBO D	7-21	1B BB	11-23	SBC 74 SBO C
26-35 	HBP	25-29 30	INJ 43B ARM A	35-36	HBP	21-29 30	INJ 36B	22-34 35	HBP	24-36 	INJ 46B
 36-48	ROE/PO SO	31-32 33-45	AR +5	37 38-52	ROE/PO SO	31 32-51		36-37 38-64	ROE/PO SO	37-38 39-51	
49-50	GO-1B	46-47	RG G N G G EC 5	53-54	GO-1B	52-54	RG G EC 2	65-69	GO-1B	52-59	RG N EC 3
51-55 56	GO-2B GO-P	48-52 53		55-58 59	GO-2B GO-P	55-58 59		70-73 74	GO-2B GO-P	60-67 68	
57-64 65-60	GO-SS GO-3B	54-60	Year: 1984 Chi N	60-65 66-71	GO-SS GO-3B	60-65	Year: 1984 Chi N	75-76	GO-SS GO-3B	69-72	Year: 1984 Chi N
65-69 70-74	FO-RF	61-66 67-72	Teal. 1904 Cill N	72-76	FO-RF	66-71 72-76	real. 1904 Cill N	77 78-85	FO-RF	73-75 76-83	Teal. 1904 Cill N
75-85 86-96	FO-CF FO-LF	73-84 85-96	BA: 279	77-87 88-96	FO-CF FO-LF	77-87 88-96	BA: 240	86-93 94-96	FO-CF FO-LF	84-92 93-96	BA: 279
97	LO-1B	97	OBP: 326	97	LO-1B	97	OBP: 324	97	LO-1B	97	OBP: 369
98 99	ROE/LO BK/WP	98 99	SLG: 422	98 99	ROE/LO BK/WP	98 99	SLG: 442	98 99	ROE/LO BK/WP	98 99	SLG: 505
Bats: R		Jody	Throws: R	Bats: B	oth	Larry	Throws: R	Bats: R		Tom	Throws: R
	г	AVI	e		_	BOW	'Λ		VERYZER		
		Catche				hortst				tstop :	
vs LHP		vs RHP		vs LHP	3	vs RHP		vs LHP	31101	vs RHP	
0-3 4	HR 3B	0-2 	BR S SHC 74		HR 3B	 0	BR M SHC 89		HR 3B		BR M SHC 89
5-10	2B	3-6	SBC 44 SBO D	0-6	2B	1-2	SBC 70 SBO C		2B	0-1	SBC 9 SBO E
11-23 24-34	1B BB	7-22 23-29	INJ 16B	7-26 27-30	1B BB	3-17 18-25	INJ 39C	0-14 15-19	1B BB	2-16 17-20	INJ 89E
	HBP	30			HBP		1140 090	20-24	HBP	21-24	1143 03L
 35-49	ROE/PO SO	31 32-47	AR -1	31-32 33-39	ROE/PO SO	26 27-30		 25-29	ROE/PO SO	25-26 27-42	
50-53 54-58	GO-1B GO-2B	48-50 51-55	RG N EC 5	40-41 42-47	GO-1B GO-2B	31-33 34-40	RG N EC 3	30-33 34-40	GO-1B GO-2B	43-46 47-53	RG G G EC 5
59	GO-P	56		48-49	GO-P	41-42		41-42	GO-P	54	
60-66 67-72	GO-SS GO-3B	57-64 65-69	Year: 1984 Chi N	50-59 60-68	GO-SS GO-3B	43-54 55-65	Year: 1984 Chi N	43-54 55-65	GO-SS GO-3B	55-62 63-68	Year: 1984 Chi N
73-77	FO-RF	70-74		69-75	FO-RF	66-73		66-73	FO-RF	69-73	
78-87 88-96	FO-CF FO-LF	75-85 86-96	BA: 256	76-86 87-96	FO-CF FO-LF	74-86 87-96	BA: 223	74-86 87-96	FO-CF FO-LF	74-84 85-96	BA: 189
97 98	LO-1B ROE/LO	97 98	OBP: 315 SLG: 421	97 98	LO-1B ROE/LO	97	OBP: 274 SLG: 269	97	LO-1B ROE/LO	97 98	OBP: 259 SLG: 203
98	BK/WP	98	JEG. 421	99	BK/WP	98 99	JLG. 209	98 99	BK/WP	98	JLG. 203



Rightfielder-LF						
vs LHP		vs RHP				
	HR					
0	3B	0-2	BR M SHC 89			
1-4	2B	3-4	SBC 9 SBO E			
5-21	1B	5-28	3DC 9 3DO L			
22-26	BB	29-35	INJ 80E ARM W			
27	HBP					
28-29	ROE/PO	36-38				
30-45	so	39-59				
46-51	GO-1B	60-63	RG G G EC 3			
52-58	GO-2B	64-69	NOUG LOU			
59	GO-P	70				
60-65	GO-SS	71-73				
66-69	GO-3B	74-76	Year: 1984 Chi N			
70-79	FO-RF	77-85				
80-90	FO-CF	86-93				
91-96	FO-LF	94-96	BA: 288			
97	LO-1B	97	OBP 350			
98	ROE/LO	98	SLG: 370			
99	BK/WP	99				
Bats: R			Throws: R			
		Gary				
		- a.,				

Great Team Chi N 1984

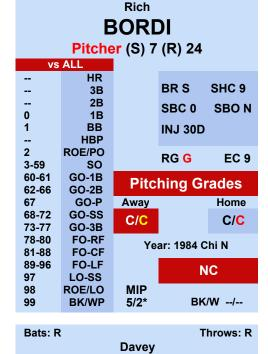
Jay

JOHNSTONE

Throws: R

Bats: R

Bats: L



Copyright 2014-2020 by LIS Games

Throws: R

СОТТО							
	Leftfi	elder-F	RF-CF				
vs LHP	vs LHP vs RHP						
	HR						
	3B		BR F SHC 89				
0-4	2B	0-1	SBC 74 SBO C				
5-26	1B	2-26	00014 0000				
27-30	BB	27-30	INJ 52D ARM A				
	HBP	31					
31-35	ROE/PO	32-34					
36-51	so	35-48					
52-53	GO-1B	49-50	RGPPP EC 4				
54-58	GO-2B	51-55	110111 204				
59	GO-P	56					
60-66	GO-SS	57-64					
67-72	GO-3B	65-69	Year: 1984 Chi N				
73-77	FO-RF	70-74					
78-87	FO-CF	75-85					
88-96	FO-LF	86-96	BA: 274				
97	LO-1B	97	OBP: 325				
98	ROE/LO	98	SLG: 308				
99	BK/WP	99					

WOODS						
Leftfielder-CF-RF						
vs LHP vs RHP						
0-3	HR					
4-5	3B		BR M	SHC 86		
6-11	2B		SBC 65	SBO D		
12-24	1B	0-18	3BC 03	350 5		
25-34	BB	19-29	INJ 68D	ARM A		
	HBP					
35	ROE/PO	30-31				
36-51	so	32-52				
52-53	GO-1B	53-55	RG P G	C EC 1		
54-58	GO-2B	56-61	KG P G	G EC I		
59	GO-P	62				
60-66	GO-SS	63-69				
67-72	GO-3B	70-75	Year: 19	84 Chi N		
73-77	FO-RF	76-79				
78-87	FO-CF	80-88				
88-96	FO-LF	89-96	BA:	235		
97	LO-1B	97	OBP	: 333		
98	ROE/LO	98	SLG	: 388		
99	BK/WP	99				

Bats: Both

WOODS

	Rightfielder-2B-LF-CF						
vs	vs LHP vs RHP						
0-	3	HR	0				
4		3B		BR F SHC 89			
5-	8	2B	1-5	SBC 89 SBO C			
9-	24	1B	6-21	360 09 360 0			
25	-35	BB	22-32	INJ 71E ARM W			
		HBP	33				
36	3-37	ROE/PO	34				
38	3-47	so	35-52				
48	3-51	GO-1B	53-55	RG N G N G EC 7			
52	2-56	GO-2B	56-61	NG N G N G EC 1			
57	•	GO-P	62				
58	3-66	GO-SS	63-69				
67	-72	GO-3B	70-75	Year: 1984 Chi N			
73	3-77	FO-RF	76-79				
78	8-87	FO-CF	80-88				
88	-96	FO-LF	89-96	BA: 255			
97	7	LO-1B	97	OBP: 351			
98	3	ROE/LO	98	SLG: 421			
99)	BK/WP	99				

Throws: R

Bats: L

Throws: R

LOPES

Bats: L			Т	hrows: L			
		Thad					
	BOSLEY						
	Righ	ntfielde	r-LF				
vs LHP		vs RHP					
	HR	0-1					
	3B	2-3	BR M	SHC 9			
0	2B	4-5	SBC 92	SBO D			
1-20	1B	6-25	3DC 02	3000			
21-26	BB	26-36	INJ 72E	ARM W			
	HBP						
27-28	ROE/PO						
29-49	so	37-55					

56-60

61-67

72-73

74-81

82-92

93-96

97

98

99

68 69-71 RG N N

Year: 1984 Chi N

BA: 296

OBP: 375

SLG: 418

EC 5

GO-1B

GO-2B

GO-P

GO-SS

GO-3B

FO-RF

FO-CF

FO-LF

LO-1B

ROE/LO

BK/WP

50-54

55-60

62-66 67-68

69-79

80-91

92-96

97

98

99

61

OWEN							
Shortstop-2B-3B							
vs LHP	vs LHP vs RHP						
	HR	0					
	3B	1-2	BR M SHC 89				
	2B	3-4	SBC 32 SBO D				
0-4	1B	5-15	0D0 32 0D0 D				
5-29	BB	16-23	INJ 91E				
	HBP	24-25					
30-33	ROE/PO						
34-52	so	26-39					
53-55	GO-1B	40-48	RG G G EC 5				
56-61	GO-2B	49-57	1.0000				
62	GO-P	58					
63-69	GO-SS	59-65					
70-75	GO-3B	66-70	Year: 1984 Chi N				
76-79	FO-RF	71-80					
80-88	FO-CF	81-91					
89-96	FO-LF	92-96	BA: 194				
97	LO-1B	97	OBP: 269				
98	ROE/LO	98	SLG: 290				
99	BK/WP	99					

Dave

HEBNER							
Thirdbaseman-1B-LF-RF							
vs LHP vs RHP							
	HR	0-1					
	3B		BR S SHC 89				
	2B	2-5	SBC 49 SBO E				
0-21	1B	6-30	3DC 49 3DO E				
22-35	BB	31-38	INJ 89E ARM W				
36-37	HBP						
	ROE/PO	39-40					
38-59	so	41-55					
60-63	GO-1B	56-60	RG G G G EC 3				
64-69	GO-2B	61-67	NO 0 0 0 0 LC 0				
70	GO-P	68					
71-73	GO-SS	69-71					
74-76	GO-3B	72-73	Year: 1984 Chi N				
77-85	FO-RF	74-81					
86-93	FO-CF	82-92					
94-96	FO-LF	93-96	BA: 333				
97	LO-1B	97	OBP: 407				
98	ROE/LO	98	SLG: 444				
99	BK/WP	99					

Richie

HODGES

Team: SF Career: 1929 to 1970 Broadcast Announcer

Home run call: Bye bye baby!

Factoids: Hodges had one of the most famous calls in baseball history during the 1951 NL Pennant. His call of Bobby Thomson's at bat.: "There's a long drive, it's gonna be, I believe.... THE GIANTS WIN THE PENNANT! THE GIANTS WIN THE PENNANT! THE GIANTS WIN THE PENNANT!

His signature home run call, "Bye-Bye Baby!" was set to music as the team's theme song during the 1960's

In 1975 he was inducted into the Natl. Sportscasters and Sportswriters Association Hall of Fame.

Greg

Team: Pit Career: 1989 to present **Broadcast Announcer**

Home run call: Clear the deck,

Factoids: Greg became a fan of Pittsburgh from listening to KDKA radio broadcasts.

Brown spent 5 seasons doing 'play by

broadcast partner, Steve Blass, host members of the 65 Roses Club (part of the Cystic Fibrosis Foundation).

He is known for his "Raise the Jolly Roger" call after every Pittsburgh win.

Ken KORACH

Team: Oak Career: 1992 to present Broadcast Announcer

Home run call: Swung on, launched deep....watch it fly!

Factoids: Korach authored the book titled, 'Holy Toledo, Lessons from Bill King, Renaissance Man of the Mic'.

On May 9, 2010, he called the conclusion of Dallad Braden's perfect

Korach is the founder of the A's 'Winning for the Community' program.

He was named the 2001 Nevada Sportscaster of the Year.

CHEEK

Team: Tor Career: 1974 to 2004 **Broadcast Announcer**

Home run call: Swing and a belt, way back.....touch em all!

Factoids: Cheek once announced 4,306 consecutive regular season games, plus 41 postseason games for the Jays.

He was a member of the ABC Sports broadcast team that covered the 1980 Winter Olympics in Lake Placid.

Canada's Sports HOF established the "Tom Cheek Media Leadership Award"

He was inducted into the Blue Javs Level of Excellence in 2004.

BROWN

cannonball coming!

play' for Pits AAA affiliate in Buffalo, NY.

During the season, Brown and his

Earl **GILLESPIE**

Team: Atl Career: 1953 to 1963 Broadcast Announcer

Home run call: Swung on and a drive, it may be It's back at the wall... home run! Holy Cow!

Factoids: Along with Harry Carey and Phil Rizzuto, Earl was known for the phrase "Holy Cow!"

He called both Braves' World Series appearances in Milwaukee (57, 58) on NBC radio.

He was named Wisconsin Sportscaster of the Year 8 times.

He decided to be a broadcaster while serving as a WWII fighter pilot.

Dave **NIEHAUS**

Team: Sea Career: 1977 to 2010 **Broadcast Announcer**

Home run call: It will fly away!

Factoids: The team chose him to throw out the 1st pitch at the opening of its new ball park, Safeco Field.

His call on grand slams was; "Get out the rye bread and mustard, Grandma it is grand salami time!"

He was the first broadcaster to call Alex Rodriguez 'A-Rod".

"The Kid' was Niehaus's name for Ken Griffey, Jr.

On 9/16, 2011. A bronze statue of Niehaus was unveiled at Safeco Field.

John ROONEY

Team: Stl Career: 1983 to present **Broadcast Announcer**

Home run call: it's a goner!

Factoids: Rooney was the first baseball team announcer to broadcast back to back championships. The seasons were 2005 for the White Sox and 2006 for the Cardinals.

Rooney 's first MLB game call was alongside HOF broadcaster Jack Buck.

John has worked 20 MLB All Star Games on National Radio.

He began his broadcasting career at the AAA level, calling Oklahoma City 89er's games.

Jeff **KINGERY**

Team: Col Career: 1993 to 2009 Broadcast Announcer

Home run call: That ball's going and it ain't coming back!

Factoids: Jeff was in Colorado's radio booth since its 1993 inaugual season. He retired in 2009 after broadcasting games for 17 years.

All tolled, Kingery broadcasted for 30 years, including 11 in the NBA. He called basketball games when the team had Alex English and Dan Issel.

After retirement, he directed the movie titled 'Table 47'. It is a murder mystery.

He was with Colorado for their first playoff run in 1995.

Michale REGHI

Team: Bal Career: 1997 to 2004 **Broadcast Announcer**


Home run call: See you later!

Factoids: He announced NBA games for Cleveland from 1993-2006. He then announced baseball games for Baltimore from 1997-2004 duing the basketball offseason.

His call after a win was, "You can book this one'.

Reghi also broadcast football and basketball at the Mid-American Conference and SportsTime Ohio.

He also broadcast the 2007 FIBA Americas Championship.



Pine Tar Baseball

Game Rules Manual - version 2.1

A dice simulation game ~ copyright 2015-2017 by LIS Games

Introduction to Pine Tar Baseball

Pine Tar baseball is intended to be a game that can be played in an average of 25-30 minutes while still giving reliable sabermetric results. Game play is simple and lends to a short learning curve. A single die roll determines the play resolution 90% of the time (not including error checks) when the bases are empty. From this single roll, both hit location and base runner advancement are determined. This is what makes game play so easy and fun!

Game Components Checklist:

- ❖ 3 ten sided dice (one each of red, white, & blue) and 1 six sided die.
- ❖ 3 game pawns and 1 disk marker
- 4 blank score sheets and 2 scoring pencils.
- Player stats. (varies by edition) The <u>Legend of Baseball</u> series is currently the only sets that come on individual cards. The remainder of season sets come printed on sheets.
- ❖ 1 game mat.
- 1 instruction manual that includes both main rules and optional rules.
- **❖** 1 card stock sheet of game tables printed front and back.

Player Cards

Each modern team roster has at least three, 8 and 1/2" x 11" sheets containing a total of 23 or more player stats. The sheet titled 'starters' contains nine position players that corresponds to lineup 1 for that team. Players listed on the sheet titled 'bullpen' are pitchers. These are divided into starters, relievers and one closer. The third sheet contains the team's 'bench' players. Some seasons contain up to 30 players per team.

Historical seasons from the 1800's and very early 1900's often only have two 8 and 1/2" x 11" sheets. These contain anywhere from 10 to 18 player stats. This is due to smaller roster sizes from vintage eras.

Pitching Cards

The bullpen sheet for modern teams will contain at least 4 starting pitchers, and usually has 5. The starters are always shown first. The relievers are shown next followed by the closer. Some teams will have dual role pitchers that can be used as both a starter or reliever. Vintage seasons may only have 3 pitchers because starters would pitch more games years ago. Some teams from the 1800's did not use specialty pitchers such as relievers or closers.

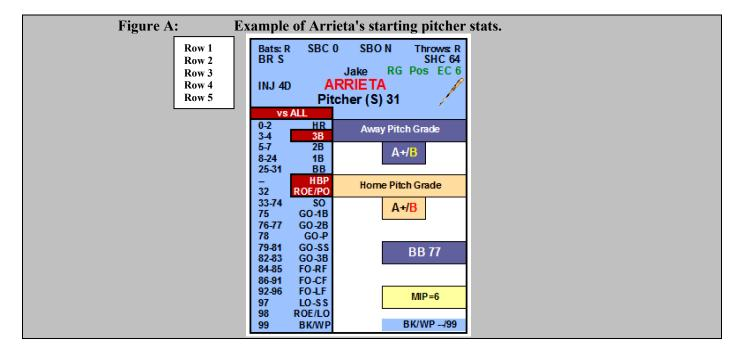
Starters are easily identified by the (S) listed just to the right of their position title of 'Pitcher'. Relief pitchers will have an (R) just to the right of their position title. The closer will have a (C) instead. Closers are a specialized reliever that finishes games. Most of a pitcher's ratings are located in the 5 rows at the top of his stat 'card'. Refer to Arrieta's stats (shown in figure A) to see how rows 1 through 5 are laid out. Please note that certain seasons stats have a slightly different layout. Appearance of stat layout may change based on which season the player set is for. Some season sets have a number right after the pitchers (S). This shows how many games he started for that season.

- **Row 1-** The top row shows which side the pitcher bats from. The far right of row 1 will show which side the player throws from. This row also shows the SBC and SBO values on most sets.
- **Row 2-** This row gives the players BR, and SHC values.
- **Row 3-** This row shows the players first name. Towards the far right is the defensive range (RG) and error chance. (EC) The higher the EC value, the greater opportunity that the player will be charged with an error.
- **Row 4-** This row gives the players injury rating followed by his last name.

Row 5- This row shows the pitchers role by letter S, R, or C. Since Arrieta is a starter, an (S) is displayed here. The number 31 right after the (S) shows how many games Arrieta started for that season.

Below the top 5 rows and to the right are the pitching grades. Each pitcher has a separate grade for when he pitches either at home or away. Starters are unique in that they have another split type. This 2nd split type is for when he faces the batting order for the 3rd time. The 3rd time through the order split is the grade following the /. So for Arrieta, when he starts an away game his grade is A+/B. This means that the first two times through the batting order his grade is A+. Then when he faces the batting order for the 3rd time, his grade becomes a B. His grade remains as a B if he faces the batting order a 4th or 5th time.

Note: Some pitchers may be used as both a starter or a reliever. The grade split for the 3rd time through the order doesn't apply when that pitcher is used in a relief situation.



Batting Outcomes for Pitchers

The batting outcomes are located in the far left column of a pitcher's card for most seasons. Batting outcomes are handled the same way for pitchers as they are for position players with one major difference. Pitchers use the same hitting column regardless of what side the pitcher they face throws from. This differs from position players which use 2 separate hitting outcome columns depending on the situation.

Pitcher Card Abbreviations

Abbreviation	Long Form	Represents
BR	Base running	Running modifier
SBC	Stolen base chance	Chance of a successful steal
SBO	Stolen base opportunity	How often a runner may attempt a stolen base
SHC	Sacrifice hit chance	Chance for a successful sacrifice
INJ	Injury	Players injury rating
Pitcher (S)	Starter	Starting Pitcher
Pitcher (R)	Reliever	Relief Pitcher
Pitcher (C)	Closer	Closing Pitcher
RG	Defensive Range	Can be either positive, negative, or neutral
EC	Error Chance	Used to see if an error is made on special plays
BK/WP	Balk/Wild Pitch ratings	Determines when a balk or WP occurs

Position Player Cards

The top portion of a position player card (see Rizzo's stats in figure B) contains much the same data as a pitcher's card does. The only new rating for a position player is for arm strength (Arm). Outfielders will have an 'Arm' value listed at the start of row 3. Catchers will have AR in place of arm, followed by either a positive or negative value. Players that are exclusive to infield positions do not have an arm rating.

Row 5 will show all the positions that the player may field. These are given in the order from most played to least played for that given year. Just below row 5 are two separate columns that make up the Hitting Outcome Table. This table is referred to when a player bats. The columns are titled; 'vs LHP', and 'vs RHP'. Players from historical seasons will not have batting splits since those splits were not tracked back then.

Fi	gure B: Rizzo's position p	layer stats
Row 1 Row 2 Row 3 Row 4 Row 5	INJ 13B RIZZÓ Firstbasen	SHC 39 RG Neu EC 4
	vsLHP	vs RHP
	0-3 HR	HR 0-4
	- 3B 4-9 2B	3B 5 2B 6-11
	10-21 1B	1B 12-25
	22-30 BB	BB 26-37
	31-35 HBP	HBP 38-39
	- ROE/PO	ROE/PO 40
	36-48 SO	SO 41-57
	49-53 GO-1B	GO-1B 58-61
	54-60 GO-2B	GO-2B 62-68
	61 GO-P 62-67 GO-SS	GO-P 69 GO-SS 70-73
	68-70 GO-3B	GO-3B 74-75
	71-80 FO-RF	FO-RF 76-83
	81-91 FO-CF	FO-CF 84-92
	92-96 FO-LF	FO-LF 93-96
	97 LO-1B	LO-2B 97
	98 ROE/LO	ROE/LO 98
	99 BK/WP	BK/WP 99

Beginning a Game

A batter roll is performed at the beginning of each players at bat. The batter roll uses 2 ten sided dice. The red die is read first, then the white die is read last, giving a result from 0 to 99. Find the outcome for the die result in the proper batting column. Use a hitters 'vs RHP' column when he is facing a right handed pitcher. When a batter is facing a left handed pitcher, use his 'vs LHP' column. Not all seasons will have batting splits.

The result from this same die roll is also used to find a hits location and determine any potential base runner advancement. There are only 3 batter outcomes that may require an additional roll when the bases are empty. These are ROE/PO, ROE/LO, and BK/WP. Reach on error batting outcomes will be covered later. All the batter outcomes are obvious. Hits are 1B through HR, BB is a walk, SO is a strike out. GO, FO, and LO refer to ground outs, fly outs, and line outs. These all list the fielder the play goes to.

Balks and wild pitches are unique plays in baseball. Each pitcher has a **BK/WP** rating in the bottom right corner of his card. For demonstration purposes, lets use a pitcher who has a BK/WP rating of 21/99. The / separates the BK value from the WP one. So 21 is the top value of this pitchers BK range, while 99 is the top value of his WP range. The WP range starts where the BK range ended. Since the BK range is 0-21, the WP range would then be, 22-99.

Handling balks and wild pitches varies depending on whether the bases are empty, or if there are runners on. Each situation is covered below.

BK/WP's with bases empty: There can be no balks or wild pitches when the bases are empty. For this reason, whenever a batting outcome is BK/WP and no runners are on, the outcome is changed to 'ball 1'. Then a new batter roll is performed for the same hitter.

BK/WP's with runners on: When the batting roll outcome is BK/WP with runners on, a new 2 die roll is performed. This is a standard 2 die (red/white) roll. There are two exceptions where a new roll is not needed. If the pitcher has a BK/WP --/-- rating. That would indicate that the pitcher never made a balk or wild pitch during the season. If a pitcher is rated as BK/WP --/--, the outcome is 'ball 1' and a new batter roll is performed. The other time a roll is not required is if the pitcher has a --/99 rating. Since this pitcher issued no balks and has the maximum value of 99 under wild pitches, any BK/WP batter outcome would automatically become a wild pitch. When a WP occurs, all base runners advance one base and the batter has a ball 1 count. Then a new batter roll is performed for the same at bat.

Special Rules for Walks

For A+, A, and B graded pitchers, a BB (walk) is only recorded when 1st base is open. Anytime 1st base is occupied, a BB result for the pitcher grades previously listed is changed to 'ball 2'. Then another batter roll is performed for the same batter. A walk may still occur in the same at bat if another BB result occurs while a batter already has a count of 2 balls.

For C, D, E, G, and M grade pitchers, a BB is always recorded as a walk regardless of whether or not 1st base is open.

Note: Any pitching modifiers are always applied first before changing a BB result into a ball 2 outcome. This is because a BB could be modified into a 1B or SO based on the pitchers grade. Please refer to the pitcher modifiers section on page 10.

Game Walk Through

This section will show a brief walk through of a half inning to give an idea of game play. All aspects of play resolution are explained in detail in the sections that follow the walk through. Refer to the player stats for Rizzo (pg 3), Zobrist (pg 5), and Soler for the walk through. To save space, other players at bats will just be described but their stats are not shown here. The two teams are Chicago and Cleveland. Cleveland is the home team and has a right handed grade C pitcher on the mound.

Top of the 1st

Rizzo leads off for Chicago and the batting outcome roll is red 1 and white 4. The result is a single to right field. The location of the hit is found from referencing the die result of 14 on the hit location table. Zobrist now bats and the batting roll is red 1 and white 6. The value of 16 falls within Zobrist's 'vs RHP' range of 8-20, which results in another single. This time to left field. Since Rizzo is a slow (S) base runner, Rizzo advances just 1 base on the single and winds up on 2nd.

There are now runners on 1st (Zobrist) and 2nd (Rizzo) with no one out. Soler steps up to the plate and the batter roll result is 78. The die result of 78 falls within Soler's 78-80 'vs RHP' range which indicates FO-RF. A tag roll is performed to see if Rizzo is able to tag from 2nd on the fly out to right field. This 2 die roll results in a 43. Since 43 is less than the 45 value shown in the fly out table for RF (with a runner on 2nd base), Rizzo does indeed tag from 2nd and advances to 3rd base.

Bats: Both SBC 55 SBO D Throws: R BR M SHC 66 Arm A Ben RG Neg EC 4 INJ 29B ZOBRIST Secondbaseman-RF-LF-SS				
	LHP		vs R	
0-1	HR		HR	0-2
_	3B		3B	3
2-7	2B		2B	4-7
8-24	1B		1B	8-20
25-36	BB		BB	21-36
37-38	HBP		HBP	
39-41	ROE/PO		ROE/PO	37
42-60	SO		SO	38-48
61-62	GO-1B		GO-1B	49-53
63-66	GO-2B		GO-2B	54-60
67	GO-P		GO-P	61
68-72	GO-SS		GO-SS	62-67
73-77	GO-3B		GO-3B	68-70
78-80	FO-RF		FO-RF	71-80
81-89	FO-CF		FO-CF	81-91
90-96	FO-LF		FO-LF	92-96
97	LO-1B		LO-2B	97
98	ROE/LO		ROE/LO	98
99	BK/WP		BK/WP	99

Bats: F BR M Arm V INJ 70	v D Le	0 SBC Jorge SOLER ftfielder-	RG Neg	ows R HC 38 EC 5
VS	LHP		vsR	HP
0-4	HR		HR	0-4
	3B		3B	_
5-8	2B		2B	5-7
9-23	1B		1B	8-19
24-32	BB		BB	20-31
33-34	HBP		HBP	32
	ROE/PO		ROE/PO	33-34
35-58	so		SO	35-60
59-61	GO-1B		GO-1B	61-62
62-66	GO-2B		GO-2B	63-66
67	GO-P		GO-P	67
68-72	GO-SS		GO-SS	68-72
73-77	GO-3B		GO-3B	73-77
78-80	FO-RF		FO-RF	78-80
81-88	FO-CF		FO-CF	81-89
89-96	FO-LF		FO-LF	90-96
97	LO-1B		LO-2B	97
98	ROE/LO		ROE/LO	98
99	BK/WP		BK/WP	99

There is now 1 out with one runners on 1st and 3rd base. Russell steps to the plate and his batting outcome roll results in a GO-SS on a die roll of 68. Because there is a runner on 1st base the 'GO Table w/runner on 1st' is used to determine the ground out. The value from the white die (8) is referenced under the GO-SS row of this table. Eight falls under the 'PO-3 RA' column of the ground out table. This means that the batter is out at first with the firstbaseman getting the put out. (as the PO-3 refers to the firstbaseman). RA stands for runners advance. So Rizzo scores from 3rd base, while Zobrist advances to second on the ground out.

There are now 2 outs with Zobrist on 2nd base and 1 run in. The next batter is Montero. The batting outcome results in a 1B on a roll of 15. Since 15 is one of the rolls that requires the pitching modifier to be applied, the opposing pitchers grade is noted. The pitcher is a grade C, which according to the 'Pitcher Modifier Table' changes the result from 1B to 2B. The original die roll of 15 determines that the double goes to right field. Zobrist, who was on 2nd base automatically scores. This is because a base runner always advances at least the same number of bases as the hit type. In this case 2 bases.

There are still 2 outs with 2 runs batted in and Montero now at second base. The next batter is Baez who strikes out on a batter outcome die result of 34. This ends the top of the first with 2 runs scored.

Hit Location

The batter roll not only determines the play outcome, but it is also used to find the hit location by referring to the 'Hit Location' table. (see table on next page) It is as simple as finding the die value in the roll column of the table and reading across to see the field that corresponds to that value. In the majority of cases, the hit will go to either right field, left field, or center field. On hits that occur on a batter roll of 19, the hit is an infield hit (except if the batter is a slow (S) runner), in which case it turns into a GO-SS outcome instead. If you play using the optional defensive rolls, a positive defensive roll is performed on batter rolls of 11 and 22. Whenever a defensive roll takes place, the defensive table is used in place of the hit location table to find which field the hit goes to. Refer to the 'Optional Rules Section' for details on defensive rolls.

Hit Location Table

Hit Location		
Roll	Loc	
0-1	CF	
2	RF	
3-6	LF	
7-10	CF	
11-15	RF	
16-18	LF	
19 IH*		
20-25	CF	
26-27	RF	
28-29	LF	
30-50	CF	

^{*}S runner = GO-SS

Base Advancement

There are 3 separate situations when base runners may advance. These are on base hits, ground outs, and fly outs. A separate roll on base hits is <u>not</u> needed to determine base runner advancement. Simply refer to the die result from the batter roll. When it is odd, any base runners that are slow or medium advance the same number of bases as the hit type. IE. Runners advance one base on a single, and two bases on a double. Fast runners always advance one more base than the hit type on both odd and even batter roll results. This means that Fast runners advance 2 bases on a single and 3 bases on a double.

Base Advancement Table			
Roll Type Runner/Bases			
Odd BODR	S/1, M/1, F/2		
Doubled Die Roll	AII/1		
Even BODR	S/1, M/2, F/2		

When the batter die result is even, slow runners advance the same number of bases as the hit type, while both medium and fast runners advance one more base than the hit type. Base runner speed is located to the right of the players BR section. S will signify a slow runner, F signifies fast, while the letter M is assigned to a medium speed base runner.

Note that on the 'Base Advancement Table', either a 1 or a 2 will appear to the right of the players speed rating of S, M, or F. The 1 indicates that the runner advances the same number of bases as the batters hit type. The number 2 following the base runners speed type, indicates that the runner advances one more base than the batters hit type. The only exception to the even/odd base advancement rule is on doubled die rolls. Whenever a hit occurs on a doubled die roll, all runners may only advance the same number of bases as the hit type.

Ground Outs With Runners On

When the bases are empty or with runners on when there are 2 outs, a ground out is simply recorded as it appears in the batters outcome table. When a runner is on base (and there are less than 2 outs) when a batter hits a ground out, one of the 3 ground out tables are used to resolve the play. This will determine base runner advancement and any potential double play outcomes.

If a runner is on 1st base, refer to the 'w/runner on 1st' GO table. If there is no runner on 1st base, then refer to the 'no runner on 1st' GO table. When the bases are loaded and there are less than 2 outs, refer to the 'GO w/bases loaded table'. To use either table, read across from the correct GO type in the player column (farthest left on the chart) and locate which column the white die value from the batter roll falls into. Lets take an example

where a runner is on 1st base and the batter outcome was GO-2B on a batter roll of 47. The white die value of 7 would fall into the 5-8 range of the FC R3A column across from the GO-2B row on the 'GO w/runner on 1st' table.

Interpreting the Results of GO Resolutions

'Go w/runner on 1st' table- There are 4 possible ground out results for this table. These are Ground into Double Play (GDP), Fielders Choice - runner on 3rd holds (FC R3H), Fielders Choice - runner on 3rd advances (FC R3A), and Put Out (PO – 3). Each outcome will be explained within its own section.

	GO Table w/runner on 1st add 4 to white die (max value is 9) on H & R plays					
Player	layer GDP FC R3H FC R3A PO-3 RA					
GO-C	0-4	5-7		8-9		
G0-1B	0-2		3-7	8-9		
GO-2B	0-3	4	5-8	9		
GO-P	0-6	7		8-9		
GO-3B	0-2	3-5	6-7	8-9		
GO-SS	0-3	4-6	7	8-9		

GDP Outcomes - using the 'w/runner on 1st' table

Since the 'Go w/runner on 1st' table applies to multiple base running situations, the ground out result needs to be interpreted to apply to the current situation. GDP's are only possible when a runner may be forced out at 2nd base. In other words, a runner needs to occupy first base at the start of the play. The other requirement for a GDP is that there are less than 2 outs. If both of these conditions are met, and the white die value from the batter roll falls into the GDP column, then a double play occurs. The runner that was on 1st is forced at second, and the batter is doubled off at first base. Note that any other runner that started the play on 2nd or 3rd would advance 1 base while the GDP is completed. However, if the GDP results in the 3rd and final out of the inning, no player advancement is possible.

❖ In the 8th inning or later, the player controlling the defensive team has the option to refuse the GDP opportunity when there are 0 outs and a runner scoring from 3rd would either tie the game, or extend the lead of the offensive team. In this case, only 1 out is recorded on the play, but it is the runner on 3rd who is out at home, with the batter reaching first on a fielders choice.

Fielders Choice Outcomes

Similar to GDP outcomes, a FC outcome may only occur when a runner is on 1st base at the start of the play. When this is the case, the runner on 1st is forced out at second base, with the batter reaching 1st on a fielders choice. Any runner that started on 2nd base would **always** advance to 3rd base on all FC plays.

After the ranges shown for FC's appears either R3H or R3A. These stand for Runner on 3rd Holds and Runner on 3rd advances. These only apply when a runner is on 3rd base at the start of the play. They show whether or not the runner that was on 3rd would either advance and score, or remain at 3rd base during the fielders choice.

In addition, R3H only applies when there is not a force play at home plate. This is because if the bases are loaded, the runner on 3rd does not have a choice to hold. For this reason, on all FC plays with the bases loaded, the runner on 3rd would automatically advance and score provided that the fielders choice did not make the 3rd and final out of the inning.

PO-3 Outcomes

Put out-3 outcomes are recorded exactly as they appear on the players batting column results. ie. A GO-3B is exactly that, with the batter retired at 1st base. All 'PO-3' results are followed by RA (Runner Advances). This means that any and all base runners advance one base on the ground out.

Ground Out Outcomes - using the 'no runner on 1st' table

Ground outs with no runner on 1st are handled in the same way as above. The only two differences are that the 'no runner on 1st' table is used instead and there are no GDP opportunities. There are two different PO-3 results. Both result in the batter being retired at 1st base. PO-3 RH requires any base runners to hold while PO-3 RA allows any runners to advance 1 base. LR Out is a type of fielders choice where the lead runner is out, no matter what base the lead runner occupied at the start of play.

GO Table no runner on 1st					
Player	Player LR Out PO-3 RH PO-3 RA				
GO-C	0-1	2-7	8-9		
GO-1B			0-9		
GO-2B		0	1-9		
GO-P	0-1	2-8	9		
GO-3B	0	1-6	7-9		
GO-SS	0	1-5	6-9		

Ground Out Outcomes - using the 'GO table w/bases loaded' table

This table is on back side of the chart sheet. The only different column in this table is the GO-2 column. A GO-2 result is the runner on 3rd base getting forced out at home by the catcher. There are two different types of double plays on this ground out table. Double plays started by the catcher or pitcher both force the runner on 3rd out at home and double off the batter at first. Double plays to any other infielder forces the runner on 1st base out at 2nd, and doubles the batter off at first. On this latter double play type, the player/manager has the option to get a single out with a force at home instead of the double play. These options are indicated with '*' and '**' symbols with explanations at the bottom of the table.

Limits on Base Runner Advancement- It should be noted that in no instance will any base runner on 3rd be allowed to score when either a GDP, FC, or PO-3 results in the 3rd and final out of an inning.

Note: GO-C results only come as a result of a redirect from the Positive Defensive check table. They are not listed on the batters card. Refer to the Positive defensive check table in the optional rules section.

Fly Outs with Runners On

Fly outs are one of the few plays that require a second roll, but only with less than 2 outs and a base runner either on 2nd or 3rd. In this case, the second roll is referred to as a tag roll. The red and white dice are used with the red die once again being read first.

When the fly out is to center field or right field, a tag roll is performed when a base runner is on 2nd or 3rd. For fly outs to left field, a tag roll is only required when a runner is on 3rd base.

Tag Table- used on fly outs with runners on 2nd or 3rd with less than 2 outs.

Fly Out/Tag Table					
LF CF CF RF RF					
3rd base	3rd base 2nd base 3rd base 2nd base 3rd base				
70 25 70 45 65					
Lead runner is out on rolls of 77, 88, & 99.					

Whenever the tag roll die result is less than or equal to the value listed under the outfield and base situation, the runner is allowed to tag. (advance one base) For example; If base runners were on both 2nd and 3rd base on a fly out to right field, and the tag roll die result was 49, the runner on 3rd would tag and score, while the runner on 2nd would not be allowed to tag. Anytime a 77, 88, or 99 are rolled, the lead runner attempting to tag would be thrown out. Because of the risk of being thrown out, the choice to attempt to tag is optional.

Sacrifice Bunts

The object of the standard sacrifice bunt is to move a runner over into better scoring position. Standard sacrifices can be put on when a runner is either on 1st or 2nd, or with runners on both 1st and second. Any sacrifice with a runner on 3rd base falls into the special play category of suicide squeeze play. Sacrifice attempts can only be put on when there are less than 2 outs.

Standard Sacrifice Play			
Use batter's base SHC value			
Roll Result			
Succeeds on even roll	SH 5-4		
Succeeds on odd roll	SH 3-4		
Succeeds with doubles	IH		
Roll = batters SHC value	ROE-3		
Fails on even roll	FC Lead R out, 1-6		
Fails on odd roll	FC Lead R out, 3-6		
Fails with doubles Pop out, PODP 1-4			

Sacrifice plays do not use the hitter's batting outcome columns. Instead a standard 2 die roll is performed and the batters SHC value is referred to using the sacrifice table for the outcome. The sacrifice succeeds if the die roll is less than the batter's SHC value. Refer to the outcomes listed below for clarification on all potential results shown within the sacrifice table. A batter with a rating of N for his SHC can not perform a sacrifice bunt of any kind. N in this case means never. There are 5 general outcomes possible for a standard sacrifice. These are listed below:

Outcome 1: SH (sacrifice hit) is recorded when the sacrifice attempt is successful. The base runner(s) advance one base, with the batter out at 1st. A sacrifice attempt succeeds when the roll is less than the batters SHC value. If a batter had an SHC of 89, rolls of 0-88 would be successful. On even successful rolls, the SH is scored as SH 5-4. On odd successful rolls, the SH is scored as SH 3-4. Successful sacrifices allow the base runner(s) to advance while the batter is retired at 1st base.

Outcome 2: The sacrifice attempt turns into an infield hit scored as I-Hit. This occurs on a successful roll that also has a doubled die result. For example, for a batter with a 89 SHC value, these rolls would include; 00, 11, 22, 33, 44, 55, 66, 77, and 88. In addition to the batter being safe on the I-hit, any base runner(s) advance one base.

Outcome 3: A throwing error is made on the play by the position player that fields the bunt. This only happens when the die roll result is equal to the SHC value for the batter. For example, If the batter's SHC was 89, an error would occur on a roll of 89. Which fielder is charged with the error is listed on the sacrifice tables. The batter and runner(s) only advance one base on this error.

Outcome 4: The sacrifice attempt fails and the lead runner is forced out. This happens when the die roll is higher than the batters SHC value. For example, if the batter has a SHC of 89, rolls of 90-99 would result in a failed sacrifice attempt. The scoring depends on whether the die roll was even or odd and is given under the result column of the sacrifice table. Any trailing runners would be allowed to advance one base. For example, if runners were on 1st and 2nd base and the sacrifice failed, the lead runner is out at 3rd base, while the trailing runner would advance to 2nd base. The batter is safe at 1st on the fielders choice.

Outcome 5: Lastly, on failed sacrifice attempts that also have a doubled die result, the outcome is a Pop Out Double Play (PODP). For example, if the batter has a SHC rating of 89, the only possible roll that would give this result would be a roll of 99. The lower a batters SHC value, the more opportunities for this result. The lead runner is always the runner doubled off when there is more than one base runner. The pitcher is always considered the fielder that makes the catch on a pop out. Suggested scoring is given for the PODP in the sacrifice tables. In situations with

runners on first and second, the trailing runner would be safe and remain at first base, while the batter is out on the pop up.

Suicide Squeeze Plays- Suicide squeeze bunts have a unique table assigned to them. The main difference is that 25 is subtracted from the batters SHC value. This makes it harder to execute a suicide squeeze play.

Pitcher Grade Modifiers

Pitching grades are given as letter values that include; A+, A, B, C, D, E, G, and M. On batter roll die results of 0, 5, 10, 15, 20, 25, 30, 35, 40, 45, and 50, the 'Pitcher Modifier' table is referred to. To use this table, find the outcome from the batter roll on the bottom row of the table, just above the title '**Original Result'**. Then scroll up until you find the opposing pitchers letter grade. Once you locate the pitcher's letter grade, cross reference to the '**New Result'** outcome on the far left that is on the same row as the grade. For original results that list no A+ grade, simply use the A grade for that outcome. In a few instances, for certain grade pitchers, batting outcomes remain unchanged by the table. The pitching modifier table is not used on batter roll die results that are <u>not</u> 0, 5, 10, 15, 20, 25, 30, 35, 40, 45 or 50. Any batting outcomes below GO (ground out) on a batters outcome table also are not modified. These include fly outs, and line outs.

Example 1: The opposing pitcher is grade B. The batter outcome is 1B on a roll of 15. Locate the 1B outcome on the **original result** row. Scroll up until you find the B grade. The B grade is shown 5 rows up where the value A, B, M is listed. Now scan over to the left for the **new result.** The new outcome becomes a BB. Note that special rules for walks (see page 4) still applies for pitcher grades of A+, A, and B.

Example 2: The opposing pitcher is grade A+. The batter outcome is a triple on a roll of 5. Using the method described above, the triple turns into a 1B instead.

Original result on the bottom gets converted to new result on far left Pitcher Modifier Table Apply on batter rolls of 0, 5, 10, 15, 20, 25, 30, 35, 40, 45, 50 GO A-C SO A-B A-C.M Α+ A+ Α+ ROE A-D HBP вв M A +.M A,B,M B, M М М D D-E, N G 1B A+ C-D G 2B C-E E-G В Α 3B В-Е HR G C-G C-G G HR 3B 2B 1B BB **HBP** ROE GO Original When A+ doesn't appear in a column, A+ has the same result as A

Pitcher Modifier Table

Example 3: The opposing pitcher is grade C. The batter outcome is a HR on a roll of 0. Using the method described above, the HR remains unchanged.

Example 4: The opposing pitcher is grade G. The batter outcome is a 2B on a roll of 10. Using the method described above, the 2B is changed instead into a HR.

Pitcher Fatigue System

The limit on number of innings that any given pitcher may pitch during one game is referred to as Maximum Innings Pitched. (MIP) This inning limitation is found on a pitchers card just below his grade splits. For an example; refer to Arrieta's card on page 2. His MIP of 6 is shown in a shaded yellow box. For dual role pitchers, their card will give two values for MIP like this; 5/2*. The first value would be their MIP when they pitch as a starter. The second value after the slash and with an asterisk, would be their MIP when they enter the game in relief.

Maximum innings pitched represents when a pitchers arm fatigue level is reached. Modern managers protect pitchers arms by limiting pitch counts which is represented by innings for simplicities sake. Make a notation on the opposing teams score card above the inning that corresponds to the pitchers MIP limit.

One Extra Inning Pitcher Bonus - For Starters Only

Starting pitchers can potentially pitch one inning over their MIP limit. They qualify for one extra inning if, after reaching their last inning, they have only allowed two runs or less. Unearned runs count towards this two run cut off. The +1 MIP bonus can only be applied one time.

Error Determination Rolls on ROE/PO and ROE/LO Outcomes

Refer to figure C below. Whenever a ROE/PO or ROE/LO is the outcome of a batter roll, an 'Error Check Roll' is performed. The results of the error check can be either an error, a PO, (pop up) or a LO (line out). The error check is a 3 die roll.

The red/white combo is read separately. (red die first) Then the blue die is read individually. The value from the red/white combo determines which fielder the play goes to. The fielder is found by using the die range listed under the roll column of the **'Error Results'** table, then reading across to the corresponding position shown in the POS (position) column. ie. If the red/white combo was 68, find the fielder in the POS column just to the right of the 67-76 range. In this instance, the play would go to the SS. (shortstop)

Error Check Portion - Once the fielder is determined, the blue die is compared to the fielders EC value to see if he commits an error on the play. If the blue die is equal to, or less than the players EC value, an error occurs on the play. Once an error occurs, how many bases the batter takes on the error is found by reading across from the roll range to the RS (result) column. Values listed in the RS column are either 1* or 2. The RS value gives the number of bases the batter advances on the error. The * means that when there are 2 outs, all base runners advance 1 more base than the displayed RS value. This one base bonus does not apply to the batter. With one out for the range of 67-76, the batter would advance 1 base and any base runners would also advance 1 base. If there had been 2 outs, the batter would still advance 1 base, while any base runner(s) would advance 2 bases.

Figure C: Error Results Table

Error Results			
Pos	RS		
С	1*		
Р	1*		
Р			
1B	2 1*		
1B	2		
1B	1*		
2B	1*		
2B			
2B	1*		
3B	1*		
3B			
3B	1*		
3B			
SS	1*		
SS			
SS	1*		
LF			
LF	1*		
CF	1*		
CF			
CF	1*		
RF	1*		
RF	2		
	P P 1B 1B 1B 2B 2B 3B 3B SS SS LF LF CF CF RF		

If the blue die is higher than the players EC value, then no error occurs on the play. If this is the case the play is simply recorded as a pop out for original batting outcomes of ROE/PO, or a line out if the batting outcome had been ROE/LO. As it happens, any player that has an EC 9 rating will always make an error.

Optional Rules Section

This section contains supplemental rules. It is recommended to that you play several games using the main rules before adding in any optional rules. On the game charts, tables that apply to optional rules will have a blue header, while tables for 'required' rules have a brown header.

Base Stealing

Limits are placed on players so that they may only make so many attempts per series and only during certain points in the game. This is to make their steal attempts more true to life. Every player in game is rated with a letter grade for his SBO (stolen base opportunity). Those rated as N may never attempt to steal. Players rated AA through E may steal but are subject to the limitations given within the 'Steal Opportunity Table'. This table shows the players SBO grade, followed by the stolen base points it costs for him to attempt a steal. Each team has a maximum of 4 steal points per 9 inning game. Once those points are used, no more steal attempts may be made by that team for the remainder of the current game. Stolen Base points may be tracked on the scorecard by crossing off points as they are used. If the game goes into extra innings, each team is awarded 2 additional steal points. Not that AA grade pitchers have zero point cost during extra innings.

Steal Opportunity Table						
Grade	SB Pts	Opportunity	H & R			
AA	1/0*	Any time - once per 9 innings, once more in extras	Yes			
Α	1	Any time - twice per series	Yes			
В	2	Any time - once per series	Yes			
С	2	6th inn or later - once per series	Yes			
D	3	7th inn or later - once per series	Yes			
Е	3	8th inn or later - 1 every other series	No			
N	NA	Never	No			

In the middle of the 'Steal Opportunity Table' is given the limits as to when and how often a player may attempt a stolen base. To the far right of the table is a column titled 'H & R'. This shows, either by yes or no, whether or not that particular steal grade may participate as a base runner in a hit and run play. Notice that both E and N grades may not have a hit and run put on for them. When these players bat, the hit and run play may be put on. Its only when they are on the base paths that this H & R restriction applies.

Resolving a Steal Attempt

Once the player/manager decides to attempt to steal a base, its simply a matter of performing a standard 2 die roll and comparing the die result with the players adjusted SBC (stolen base chance) value. The adjusted SBC of a player is found by taken his actual SBC value and adding the opposing catchers AR value to it. Adding a minus AR is the same as subtraction. Note that catchers with the strongest arms have minus AR values as they reduce the chance the runner has of a successful steal. If the 2 die roll is less than or equal to the adjusted SBC, that runner steals the base. If the die roll is higher than the adjusted SBC, the runner is thrown out at the base he was attempting to steal. Only 2nd or 3rd base may be stolen.

Example: The opposing catcher has an AR of -9. The base runner on 1st has a SBC of 82. Adding -9 AR to the runners 82 SBC results in an adjusted SBC of 73. A 2 die roll is performed with the result of 70. Since 70 is lower than the adjusted SBC of 73, the runner successfully steals 2nd base.

• On steal attempts of 3rd base, subtract 5 from the runners base SBC. In the example above, if the runner was attempting a steal of 3rd, his final adjusted SBC would have been 68.

Positive Defensive Rolls

Defensive Rolls are optional. If the player/manager chooses to use them, both positive and negative rolls should then be used. This is to ensure that just as many hits are taken away as are added over the course of a season. This section will describe how to implement positive defensive rolls.

Any time a single, double, or triple occurs on a batter roll die result of either 11 or 22, the 'Positive Defensive Roll' (PDR) table is needed in order to see which fielder the ball is hit towards. First perform a new standard 2 die roll. Find which range the result from this roll falls into on the 'roll' column of the 'Positive Defensive Roll' table. Then find the corresponding fielder for the same row in the 'fielder' column. This is the defensive player that the check applies to. On PDR rolls of 0-3, if the original hit type off the batter card was a 1B, the play goes to the catcher. On 0-3 rolls with an original hit type of 2B or 3B, the play goes to the firstbaseman. All other roll results indicate a specific fielder.

This fielder check acts like an on off switch. If the fielder being checked has Pos RG, then the original hit is changed to the result displayed under the **Pos** (positive) column of the table. The new possible results will either be GO or FO. When the result is changed to a ground out or fly out while runners are on base (with less than 2 outs), the GO or FO is resolved as it normally would be. For ground outs, perform a new 2 die roll to resolve the play using the appropriate ground out table. For fly outs with runners on 2nd or 3rd base, a new tag roll would be performed.

When the fielder being checked has either Neu RG or Neg RG, he is considered to have failed the positive defense roll and is unable to make a play on the ball. In this case, the original hit from the batter roll stands and the location of the hit is found under the Neg/Neu column of the PDR table. Pitchers and catchers that fail a positive defensive roll have the hit changed to an infield hit regardless of what the original type of hit would have been. On plays where the original hit stands, any base runner advancement is determined from the original 11 or 22 batter die roll. In other words, base runners only advance the same number of bases as the hit type on PDR plays.

Positive Defensive Roll Table							
Hits on roll	s of 11 & 22	Pos	Neg/Neu				
Roll	Fielder	Result	Hit-Loc				
0-3*1B	С	GO	I-Hit				
0-3*2B, 3B	1B	GO	RF				
4-14	1B	GO	RF				
15-26	RF	FO	RF				
27-40	2B	GO	CF				
41-55	CF	FO	CF				
56-58	Р	GO	I-Hit				
59-73	SS	GO	CF				
74-87	LF	FO	LF				
88-99	3B	GO	LF				
the play goe)-3, if the orgi s to the catch the firstbaser	er. On 2B, o					

Example 1: A batter roll of 11 gives the result of 2B (double) off the players hitting column. The positive defensive roll is 36. Looking under the roll column of the **PDR** table, 36 falls within the range of 27-40. This indicates the second baseman (2B). The opposing second baseman has a Pos RG rating. Therefore, the new result under the **Pos** (positive) column of the table for a second baseman is GO. If any runner(s) were on base with less than 2 outs, a new 2 die roll is performed with the die result used to resolve the ground out.

Example 2: A batter roll of 11 results in a 1B (single). The positive defensive roll is 49. This indicates the center fielder (CF). The opposing center fielder has a Neu RG rating. So the single will stand and the hit location of CF is shown under the Neg/Neu column of the table. If any base runner(s) were on base, the double die value of the original 11 would be used to resolve base runner advancement.

Negative Defensive Checks

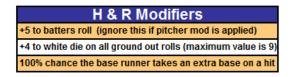
Negative defensive checks do not require an additional roll. Instead, whenever the batter roll is either 66 or 88, the fielder given in the batter outcome is simply checked to see if he has a Neg RG rating. If he does, the original GO or FO is changed to a 1B (single) result. When the defensive player in question has either a Pos RG or a Neu RG rating there is no change to the original batter outcome. The negative defensive check does not apply on batter outcomes of SO. So if a 66 or 88 batter roll were to result in a SO on a players batting column, no check is performed.

When a ground out is changed into a 1B result, it is considered as an infield hit. If a fly out is changed into a 1B result, it is considered as a hit to the outfield that the original FO was listed as. In both cases, any base runner(s) may only advance 1 base on a hit that was either a GO or FO before it was altered by a Neg RG rated defensive player. However, when there are 2 outs, all base runners advance 2 bases on the single. Refer to the 'Negative Defensive' table on the following page.

Negative DefensiveTable							
GO's or FO's on rolls of 66 & 88							
Batter Fielder Result							
Roll Position Pos/Neu Neg							
66 All No Change Hit*							
88 All No Change Hit*							
Base runners only advance 1 base on hits from negative range checks with 0 or 1 out. *Whenever there are 2 outs, base runners advance 2 bases on the batter's single.							

Hit and Run Plays

The player/manager controlling the offensive team can put on a Hit and Run play. This may be done any time there are less than 2 outs and there is either a runner on 1st, runners on 1st and second, or runners on 1st and 3rd. When a pitcher is on base, he can not participate in the Hit and Run. Managers don't put pitchers at risk of injury on the base paths. A hit and run could still be put on if a pitcher was on 1st base, and an additional runner was on 2nd, but only the runner on second would get any of the bonus modifiers associated with the Hit and Run. Hit and runs may also not be put on for a runner that has either an E or N SBO (stolen base opportunity) rating.



It should be noted that any time a H & R is put on and the batter strikes out, the play turns into an attempted steal. In this instance, resolve the steal just the same as you would if it had been a straight steal attempt. All the effects of putting a Hit and Run on are listed in the **'H & R Modifiers'** table shown above. The batter roll modifier of +5 is only added on rolls from 0-90. This is to prevent too many batter rolls being converted to ROE/LO's or BK/WP's. In addition, any roll that requires use of the **'Pitcher Modifier'** table, also does not have the +5 H & R modifier applied. This is because pitcher modifiers supersede the H & R batter roll modifier. The +4 to white die modifier is only applied when the ground out table is used.

Advantages and Disadvantages of Hit and Runs: Hit and Runs have both risks and rewards. They are put on to try to stay out of a double play, and to increase the chance of runners advancing an extra base on base hits. The risks are having a batter strike out and the runner getting caught stealing, for a strike out/throw out double play.

Limits on using H & R's: Hit and Runs are limited to 2 uses per game/per team.

Additional Pitcher MIP Modifiers

Additional MIP modifiers may be used based on the player/managers preference. A quick reference table is shown below.

MIP Modifiers					
Condition	Penalty/Bonus				
Starter allows 5 or more runs	-1 to MIP, -1 grade level				
Starter allows 2 or less runs	+1 to MIP				
Starter allows 8 or more runs	Must be removed				
Reliever allows 3 or more runs	Must be removed				

The penalties and bonuses listed in the MIP table are straight forward. One other suggested bonus is to allow a starting pitcher who has pitched his maximum innings, and still has allowed 2 runs or less, to continuing pitching until a runner reaches base for any reason. With this last bonus, it would be possible for any starting pitcher to pitch a complete game. For example; say a starting pitcher has an MIP of 6. He pitches 6 innings and has only allowed 1 run. He then gets a +1 MIP bonus so he can pitch the 7th inning. He allows an additional run in the 7th but still has only allowed 2 runs total. The +1 MIP bonus may only be applied once, but he may still pitch in the 8th until he allows any type of base runner. As soon as a runner reaches, whether from a hit, error, walk, etc.... the starting pitcher must be removed. If this pitcher were to pitch a 1, 2, 3 eighth inning, he has the opportunity to pitch the 9th until he allows any base runner to reach.

Pitcher Grade penalty for RISP Situations

As an optional rule, whenever a hitter bats in an RISP situation and the pitcher throws from the opposite side that the hitter bats from, the pitchers grade is reduced by 1. For example; a right handed batter faces a grade B left handed pitcher with a runner on 2nd base. In this case, since the righty/lefty match up favors the batter, the pitchers grade is reduced to a C. Pitching grades of M are reduced to C grade.

Season Use Limits for Relief Pitchers

Whenever a relief pitcher pitches 2 innings in a game, he should not be available to pitch in the next game. This adds more realism to pitcher management. It is also suggested to use any relief pitcher no more than 3 consecutive games. After his 3rd consecutive appearance he should be made unavailable.

Plays at the Plate

This optional rule only applies when a runner on 1st would score on a double, or a runner on 2nd would score on a single. In these 2 situations, the outfielder the hit went to has a chance to throw the runner out at home. To resolve this play, do a standard 2 die roll and refer to the outfielders arm rating. Outfielders rated with a \mathbf{W} (weak) arm will throw out runners on rolls of 0-5. An \mathbf{A} (average) arm rating allows an outfielder to throw out runners on rolls of 0-10. Outfielders rated as \mathbf{E} (elite) throw out runners on rolls of 0-20. Base runners on 3rd can never be thrown out because even a single scores them automatically. Runners on second also would score automatically on a double with no throw.



Player Injuries

Every player has an Injury rating. The injury rating is the value to the right of **INJ** on a players card. Injury ratings usually consist of a number followed by a letter. A typical INJ rating would look like 54C. The number value represents the chance that a player will sustain an injury, while the letter value determines the possible length of the injury. When an injury roll is required to check for a potential injury, if the roll is less than or equal to the players injury value, an injury occurs. If the roll is higher, no injury occurs. So for a player with a INJ of 54C, die results of 0-54 would mean that he sustained an injury.

The roll to check for an injury is a standard 2 die roll. The letter value of the injury rating only comes into play if an injury was found to take place according to the initial injury roll. Once an injury takes place, the length of the injury is determined by a 2nd die roll. This time a single die is used and the color of the die makes no difference. The result of this single die is cross referenced on the 'Injury Length' table using the letter value of the players injury rating. See the table below.

Injury Length Table							
Injury	Roll Range						
Type	0-2 3-6 7-9						
Α	1	2	3				
В	2 4 6						
С	4	6	9				
D	6	8	12				
E	7	10	15				

For the player with the INJ 54C rating, the letter C is what applies to this part of the check. The outcome corresponding to the single die roll determines how many games the player must remain out of the lineup. These are games, not days. So in an extended season, days the team has off do not count towards this total.

Limits on Number of Players injured at any Given Time

In order to not make the roster size too small due to injury, there are limits on how many players can be injured at any given time. The limit per team is 2 injuries. Of these, only 1 position player and 1 pitcher may be out due to injury at any point in the season. So once a pitcher is injured, that team is exempt from injury checks to any other pitchers until the injured pitcher returns to the lineup. The same applies to position players. Once a team has a position player injured, the other position players are exempt from injury checks until the injured position player returns.

When are Injury Rolls Performed?

Frequency of injury checks is different for pitchers than it is for position players. Every pitcher that made an appearance in the game, has a Injury check performed at the end of the game. If an injury occurs, it represents tightness that occurred after his performance, and the current game he just pitched in does not count as a game towards his injury length. Check pitchers in the order of their appearance in the game, with the starter getting checked first.

For position players, only 1 position player per team has the potential to be injured. After the game is over roll a single die. The result indicates which player has to have an injury check performed. The die result corresponds to the order of that games starting lineup. If the die result is a 3, then the player that started the game batting 3rd in the lineup has a 2 die injury check roll done. In this way, all the players that started have an equal chance that they require an injury check. If the single die results in a 0, all position players are exempt from an injury check for that game. If the pitcher was in the batting order and the single die corresponds to him, once again all position players are exempt from a check. The pitcher would not need an additional check as they are always required to have one, but would never be subjected to 2 injury checks for the same game.

Alternate Die Randomizer

Instead of simply rolling the red and white dice to get a 2 die result, you can use this optional 4 die roll randomizer to get a more varied 2 die result. First a little background on how this came about. Quite often I play baseball simulations in a public cafe where the table size is small. I put the player sheet inside a sheet protector and roll the dice on top of this as the little bit of padding deadens the dice so they don't bounce off the table. I also roll very fast by hand and don't shake up the dice too well. Rolling dice as I do doesn't give as random a result as using a dice cup or dice tower would. Meaning the way I roll dice was more apt to lend itself to streaky dice. I tested this die randomizer using Pine Tar and found I was getting more random die results that helped even game play.

To use the randomizer to get a 2 die result, you roll all 4 dice included with the game. The 6 sided green die acts as a switch for which 10 sided color die is used. When the 6 sided die is odd, you use the red 10 sided die. When the 6 sided die is even, you use the blue 10 sided die. Of course the white die is always used for the 2nd value of the two die result. Its as simple as that. There is a reference to the randomizer on the score sheet as a reminder.

In testing, I found the randomizer can add some excitement to the rolls as well. You may notice a good batting die result from the blue die such as a 0, only to then notice that the 6 sided die references the 7 on the red die instead.

Of course on situations that the game calls for a 3 die roll, such as on error checks, you would not refer to the 6 sided die.

SO/BB Pitcher Rating Rule

The SO/BB values that appear within pitcher's stats are a 'strike out/base on balls'. For 19th century seasons, this rating appears just to the left of the pitcher's grade. For more modern seasons, the new rating appears at the very bottom of the pitcher's 'card', just below his batting column. Future seasons will all come with these special pitcher ratings.

The new ratings include:

SO 77 SO 55, 77 SO 55-60, 77 NC (no change) BB 77 BB 55, 77 BB 55-60, 77

How it Works

When you begin a game, record the starting pitchers grade and SO/BB rating on the scorecard. Do this for each teams 'opposing' pitcher for quick reference during the game.

Anytime a batter roll of 55-60 or 77 occurs and the opposing pitcher has a BB/SO rating that indicates that roll value, change the initial outcome to the result listed in the pitcher's SO/BB rating. Very few pitchers use the 55-60 range so most checks are for 55 or 77.

Examples

- 1: A pitcher is rated SO 55, 77. The batter roll is a 77 which indicates a FO-RF. Because of the pitchers SO rating that lists the value of 77, this play is turned into a strike out.
- 2: A pitcher is rated SO 55, 77. The batter roll is a 55 which indicates a SO. The play stays as a strike out. If the batter outcome had indicated anything else, such as GO-1B, the play would have been turned into a strike out
- **3:** A pitcher is rated BB 77. The batter roll is a 77 which indicates GO-3B. The play becomes a base on balls because of the pitcher's BB rating that lists 77.
- **4:** A pitcher is rated BB 55-60, 77. The batter roll is a 59 which indicates SO. The play becomes a base on balls instead because the batter roll of 59 falls in the 55-60 range listed for this BB 55-60, 77 rated pitcher.

Straight Steals of Home

Conditions:

- A base runner must have either an A, B, or C SBO rating in order to attempt to steal home.
- There has to be less than 2 outs.
- Neither team may be ahead by more than 2 runs.
- The team must have enough 'steal points' to attempt the steal

If the above conditions are met, the runner may attempt to steal. Opportunity restrictions still apply to the base runner based on his SBO grade. For example, a runner with an SBO of C could only attempt a steal in the 6th inning or later.

To perform the steal attempt, simply subtract 55 from the runners Stolen Base Chance (SBC). So if the runner has an SBC of 89, when he tried to steal home it would become 89-55 = 34. The catcher AR rating doesn't come into play. Each team may only attempt to steal home once a month during the course of a season.

Double Steals of Second & Home

Conditions:

- There must be runners on 1st and 3rd.
- Both base runners must have a C or higher SBO rating.
- There has to be less than 2 outs.
- Neither team may be ahead by more than 2 runs.
- The team must have enough 'steal points' to attempt the steal.

If the above conditions are met, the runners may attempt a double steal. Opportunity restrictions only apply to the runner on 3rd base. For example, if the runner on 3rd base has an SBO of C he could only be involved in a double steal in the 6th inning or later. Double steals always cost 2 points regardless of what SBO grade the base runners involved are.

To perform the steal attempt, simply subtract 45 from the runner on 3rd's Stolen Base Chance (SBC). Then add in 1/2 of the catchers AR rating rounded up to the higher integer. Note that the SBC value for the runner on 1st base is not used in determining double steals.

For example: The runner on 3rd base has an SBC of 89 and the Catcher's AR is -7. Subtracting 45 from 89 gives 44. One half of the catchers -7 AR would be -4 after rounding. 'Adding' -4 to 44 gives 40. So 40 is now the final SBC used to determine if the double steal will succeed. On rolls of 0-40, the double steal would be successful with both base runners advancing 1 base. On rolls of 41-99. The runner on 3rd would be thrown out at home while the runner on 1st would be safe at second base.

For the highest chance of a successful double steal, it is best to attempt these on positive AR rated opposing catchers. If in the same situation above the catcher was rated AR +12, the final SBC would work out to 50. 89-45 + 1/2(AR of 12) = 50.

Rules for Playing In (Close)

Conditions:

- There must be a runner on 3rd base that can't be forced out at home.
- There must be less than 2 outs.
- With 1 out, there can not be a runner on 1st base. In other words, no playing close when a double play would end the inning.

When the conditions above are met, the player/manager controlling the defense may choose to play the infield in. In multi-player games this must be declared before the dice are rolled for the next batter. Playing 'in' increases the chance of cutting down the runner on 3rd on a grounder. The downside is it makes it more likely for a base hit to make it through the infield. When a player declares that his defense is playing close, (in) the modifiers shown below are applied on all ground outs and singles.

Ground Outs: When using ground out tables, subtract 2 from the unmodified white die value. Zero is the lowest value possible. When using the 'GO table w/runner on 1st' table, a GDP result is instead a FC that tags the runner out at home with the batter reaching. No GDP's are possible when the defense is playing close.

Singles: Add 3 to the 1B range on the current hitter's batting column. For example: The current batters 1B range is 7-22. When the defense plays close this batter's new 1B range is extended by 3, making his 1B range 7-25 for this at bat only. If 23-25 had an outcome of BB previously, those are now hits instead.

Rare Play Rules

The use of the 'Rare Play' table is entirely optional. To use rare plays; the first time a 44 is the result on a batter roll, perform another 2 die roll in place of getting the result off of the hitter's column. Reference the result of this new roll on the 'Rare Play' table and use the column to the right that fits the base runner circumstance. There are 2 columns, one for when the bases are empty and one for when at least 1 or more runners are on base.

For example: Say you roll a 44. You roll again and get a 15. If the bases are empty the new result would be a strike out on a wild pitch with the batter reaching first. If there is at least 1 base runner, then the result is a wild pitch with any base runner advancing 1 base. In this latter case the same hitter is still at bat with a count of 1-0.

Note that the 'Rare Play' table is used no more than once per game. Not once per team, but once per game. Therefore, after the first rare play of the game any further batter rolls of 44 are found off of the hitter's stats just like they normally would be.

The location of the rare play table is on the back cover of this optional rule manual.

Rare Play Table

Optional Rule - Applies to first batter roll of 44

Pine Tar Baseball TM

Rare plays may be used to add more variety to game play. Only the first batter roll that results in 44 is used. From then on, the result of every 44 is taken directly from the batter's card. To use the rare play table, a second 2 die roll is performed using the blue/white dice combo. The die roll is found off the chart below with the new outcome given to the right of the die roll. Rare play outcomes vary by whether the bases are empty or runners are on.

Die Roll	Bases Empty	Runner(s) On
0-1	Triple to rightfield. If rightfielder has a pos RG value, the play is instead a fly out to RF.	Line out to 3B, lead runner doubled off. If at least 2 runners were on base, the 2 lead runners are both doubled off for a triple play.
2-7	If batter has an HBP entry = HBP, No HBP entry = ball 2	Passed Ball
8-10	Game delayed for 2 hours due to power failure (rain in open park or before electricity) Current pitchers must be replaced when game resumes.	Game delayed for 2 hours due to power failure (rain in open park or before electricity) Current pitchers must be replaced when game resumes.
11-16	Strike Out/Wild Pitch - batter reaches	Wild Pitch - all base runners advance one base.
17-20	Left fielder loses routine fly ball in the lights/sun. Play is ruled as a double.	Left fielder loses routine fly ball in the lights/sun. Play is ruled as a double. All base runners advance 2 bases.
21-23	Game is delayed for 30 minutes by a swarm of flying insects. Current pitchers have their grade reduced by 1	Game is delayed for 30 minutes by a swarm of flying insects. Current pitchers have their grade reduced by 1.
24-29	Base on Balls	If runners are on 1st and 2nd and both have an SBO rating of at least E, they attempt a double steal. If these conditions are not met then the play is instead Ball 2. This attempt uses no steal points.
30-31	The batter has both a 3B and HR entry = Inside the park home run. If conditions are not met the result is simply a foul ball.	The batter has both a 3B and HR entry = Inside the park home run. If conditions are not met the result is simply a foul ball.
32-41	Strike Out and the batter is ejected for arguing the call.	Strike Out and the batter is ejected for arguing the call
42-48	Batter reaches on catchers interference.	Batter reaches on catchers interference.
49-50	Base on Balls and catcher ejected for arguing	Base on Balls and catcher ejected for arguing the call
51	Strike Out with the catcher injured by hitters back swing. Catcher must miss the next 4 games.	Strike Out with the catcher injured by hitters back swing. Catcher must miss the next 4 games.
52-53	HBP and the umpire ejects the current pitcher for throwing at the batter. Manager is also ejected.	HBP and the umpire ejects the current pitcher for throwing at the batter. Manager is also ejected.
54-70	Infield Hit	Infield Hit
71-74	Batter tries to check his swing but is called out on strikes	Pitcher tries to pick off the lead runner but throws the ball away. E-1 with all runners advancing 1 base.
75-90	Foul Ball	Left handed pitcher picks off the lead runner. If the bases are loaded or the pitcher is right handed the result is instead ball 2.
91-93	Base hit to centerfield	The lead runner is hit by the batted ball and by rule is called out. Any other runners return to the base they occupied at the start of the play. The batter is awarded 1st base.
94-99	Batter is ruled out on fan interference on a pop fly into the first row of the stands on the first base side.	Batter is ruled out on fan interference on a pop fly into the first row of the stands on the third base side.

Pine Tar Baseball

Tables-Front version 2.1

Pine Tar Baseball TM

Copyright 2015-2017 Life is Sport Games

Red/white combo determines fielder.
Blue die tells if its an error, LO or PO.

Error Results

Pos

C

Ρ

Ρ

1B

1B

1B

2B

2B

2B

3B

3B

3B

3B

SS

SS

SS

LF

LF

CF

CF

CF

RF

RF

RS

1*

2 1*

2

1*

1*

2

1*

1*

2

1*

2 1*

2

1*

2

1*

1*

2

1*

1*

Roll

0-3

4-10

12-21

23-25

26-32

34-41

42-43

45-54

56-65

67-76

78-83

84-87

89-92

93-98

11

22

33

44

55

66

77

88

99

Steal Opportunity Table					
Grade SB Pts Opportunity H 8					
AA	1/0*	Any time - once per 9 innings, once more in extras	Yes		
Α	1	Any time - twice per series	Yes		
В	2	Any time - once per series	Yes		
С	2	6th inn or later - once per series	Yes		
D	3	7th inn or later - once per series	Yes		
Е	3	8th inn or later - 1 every other series	No		
N	NA	Never	No		

*SB cost is 1 point for 1st 9 innings and then 0 points when in extra innings	*SB cost is 1	point for 1st 9 inning	as and then 0 points	when in extra innings.
---	---------------	------------------------	----------------------	------------------------

Ball 2 Rule for A+, A, & B pitchers Anytime 1st base is occupied, a BB result is changed to ball 2 instead.

Chart Key by Header Color						
Color	Rule Type					
Brown	Mandatory					
Blue	Optional					

Hit Loc	ation
Roll	Loc
0-1	CF
2	RF
3-6	LF
7-10	CF
11-15	RF
16-18	LF
19*	IH*
20-25	CF
26-27	RF
28-29	LF
30-50	CF

^{*}S runner = GO-SS

	Pitcher Modifier Table									
	Apply on batter rolls of 0, 5, 10, 15, 20, 25, 30, 35, 40, 45, 50									
Ν	GO									A-C
е	SO				A+	Α	A-B	A+	A-C,M	A+
w	ROE							A-D		
	HBP						С-Е			
R	BB	A+	M	A+,M	A,B,M	B, M	M	M	D	D-E, M
е	1B	A, M	A+	A-B		C-D	G	E-G	E-G	G
S	2B	В	Α		C-E	E-G				
u	3B		В-Е							
	HR	C-G	G	C-G	G					
t		HR	3B	2B	1B	BB	НВР	ROE	SO	GO
			0 1	' i g	i n a		Re	e s u	1 t	
W	hen A+	doesn'	t appea	r in a co	lumn, A	+ has th	ne same	result a	as A	

with	2 out	t, bas	se
unne	ers ac	dv 2 t	oases

Base Advancement Table			
Roll Type Runner/Bases			
Odd BODR S/1, M/1, F/2			
Doubled Die Roll All/1			
Even BODR S/1, M/2, F/2			

GO Table						
no runner on 1st						
Player LR Out PO-3 RH PO-3 RA						
GO-C	0-1	2-7	8-9			
GO-1B	GO-1B 0-9					
GO-2B	GO-2B 0 1-9					
GO-P	0-1	2-8	9			
GO-3B 0 1-6 7-9						
GO-SS 0 1-5 6-9						

Fly Out/Tag Table					
LF CF CF RF RF					
3rd base 2nd base 3rd base 2nd base 3rd base					
70	25	70	45	65	
Lead runner is out on rolls of 77, 88, & 99.					

GO Table w/runner on 1st add 4 to white die (max value is 9) on H & R plays						
Player	GDP FC R3H FC R3A PO-3 RA					
GO-C	0-4	5-7		8-9		
GO-1B	0-2		3-7	8-9		
GO-2B	0-3	4	5-8	9		
GO-P	0-6	7		8-9		
GO-3B	0-2	3-5	6-7	8-9		
GO-SS	0-3	4-6	7	8-9		

Pine Tar Baseball

Tables-Back version 2.1





OF Chance to Throw Out Runner A = 0-10W = 0-5E = 0-20Used when a runner would score from 1st on a double, or from 2nd on a single.

Positive Defensive Roll Table			
Hits on roll	s of 11 & 22	Pos	Neg/Neu
Roll	Fielder	Result	Hit-Loc
0-3* 1B	С	GO	I-Hit
0-3*2B, 3B	1B	GO	RF
4-14	1B	GO	RF
15-26	RF	FO	RF
27-40	2B	GO	CF
41-55	CF	FO	CF
56-58	Р	GO	I-Hit
59-73	SS	GO	CF
74-87	LF	FO	LF
88-99	3B	GO	LF
*On rolls of 0-3, if the orginal hit type was 1B,			

the play goes to the catcher. On 2B, or 3B's, the

play goes to the firstbaseman.

GO's or FO's on rolls of 66 & 88 Batter Fielder Result				
Roll	Position Pos/Neu Neg			
66	All No Change Hit*			
88	88 All No Change Hit*			
Base runners only advance 1 base on hits from negative range checks with 0 or 1 out. *Whenever there are 2 outs, base runners advance 2 bases on the batter's single.				

Injury Length Table				
Injury	Ro	Roll Range		
Type	0-2 3-6 7-9			
Α	1	2	3	
В	2	4	6	
С	4	6	9	
D	6	8	12	
E	7	10	15	
N	N No injury occurs			

Suicide Squeeze Play				
Subtract 25 from batter's SHC value				
Roll Result				
Succeeds on even roll	SH 1-4			
Succeeds on odd roll	SH 5-4			
Succeeds with doubles IH				
Roll = batters SHC value ROE-3				
Fails on even roll	FC Lead R out, 5-2			
Fails on odd roll	FC Lead R out, 3-2			
Fails with doubles Pop out, PODP 1-5				

Suicide Squeeze Play				
Subtract 25 from batter's SHC value				
Roll Result				
Succeeds on even roll	SH 1-4			
Succeeds on odd roll SH 5-4				
Succeeds with doubles IH				
Roll = batters SHC value ROE-3				
Fails on even roll	FC Lead R out, 5-2			
Fails on odd roll FC Lead R out, 3-2				
Fails with doubles Pop out, PODP 1-5				

Standard Sacrifice Play			
Use batter's base SHC value			
Roll Result			
Succeeds on even roll	SH 5-4		
Succeeds on odd roll	SH 3-4		
Succeeds with doubles	IH		
Roll = batters SHC value	ROE-3		
Fails on even roll	FC Lead R out, 1-6		
Fails on odd roll	FC Lead R out, 3-6		
Fails with doubles	Pop out, PODP 1-4		

	GO Table Wibases Idaded				
Force at Home					
Player GDP FC R3H PO-2 FC R3A					
GO-C	0*		1-7	8-9	
GO-P	0-6*		7-8	9	
GO-1B	0-5**		6-7	8-9***	
GO-2B	0-2**		3-5	6-9***	
GO-SS	0-3**		4-5	6-9***	
GO-3B	0-4**		5-8	9***	

GO Tahla w/hasas loadad

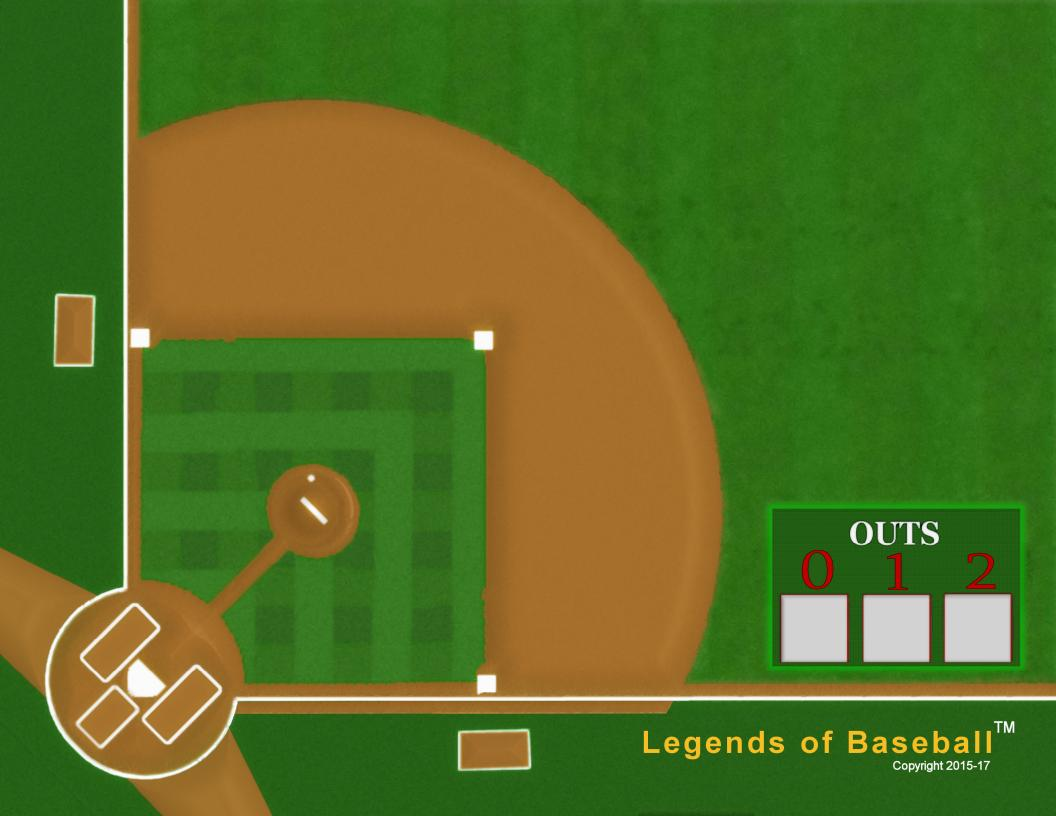
*Runner on 3rd forced out at home with batter doubled up.

**The defense has the choice to get a single out at home in place of the GDP. Otherwise the runner on 1st is out at 2nd and then the batter is doubled off at 1st base.

***Any FC R3A result forces the runner on 1st out at 2nd, while the runner on 3rd scores if the force out did not result in the 3rd out.

MIP Modifiers									
Condition	Penalty/Bonus								
Starter allows 5 or more runs	-1 to MIP, -1 grade level								
Starter allows 2 or less runs	+1 to MIP								
Starter allows 8 or more runs	Must be removed								
Reliever allows 3 or more runs	Must be removed								

H & R Modifiers
+5 to batters roll (ignore this if pitcher mod is applied)
+4 to white die on all ground out rolls (maximum value is 9)
100% chance the base runner takes an extra base on a hit



Date	e:						1	2	3	4	5	6	7	8	9	10	R	Н	Е	LOB	GDP	ВВ	
Aw Hoi	ay																						
Opp Pitcher throws: Opp Catchers AR:							Rando	Even: Blue			SB points left 4 3 2 1 0			Pine Tar Scorecard				Chk	s 11,	22, 6	66, 88		
																		Pitch Chks: 0, 5, 10, 15,					
Gar	me S	Start:			Opp	Pitcher Grade:					Hit & Ru	n's left 2	1 0				Pitc	h Ch	ıks: (), 5, 1	10, 15	,	
																		20, 25, 30, 35, 40, 45, 50 R H 2B 3B HR RBI					
	Fld	Arm		BR		Player	1	2	3	4	5	6	7	8	9	10	R	Н	2B	3B	HR	₹BI	
1					_						1/3												
											11/31												
2										- 40													
3							_																
									_60		-												
		ļ	<u> </u>						A District		-												
4								- 4															
										4119													
-			-																				
5									-														
										1													
•			-																				
6											and the same of												
										7000	100 m												
_		ļ	<u> </u>																				
7										Alternative and the second													
										Jane 1													
0			-				_																
8																							
			-						/	201													
0			-				_		- 4														
9																							
										/			1667										
		<u> </u>	<u>1</u>		 																		
									A				(0)										
									600														
			+		1		10th																
							batter/inn								Gamo	Totals	i						
							Datter/IIII								Game Totals:		© 2015 Life i		fe is S	is Sport Games			
w	L	SV	SV	o CG	GE	Pitcher	ER	ERA	AVG	WHIP	н	R	HR	BB	SO	HLD				WP			
-		37		300	OI	- I ROHEI	LIV	-11/7	AVO	******		- 1	_ IIIX	- 55		1120	וטו		מח	***			
				_		•	_										-						