

Easily converted into a spacious double-bed, this wide track arm sofa will be the ultimate cozy destination in your household. Both beautiful and convenient, the depth paired with the slight curve of the back creates the perfect low-profile, yet high-style sofa.

FRAME CONSTRUCTION

WOOD:

Responsibly harvested engineered hardwood with interlocking glued joints that are corner blocked for durability

SPRINGS:

Heavy gauge wire sinuous springs made of 80% recycled metal

POLY:

All of the foam used in our pieces is CertiPUR-US® certified. None of the foam used in our products contain flame retardants. All of our products are TB117-2013 compliant

CUSHION CONTENT

BACK CUSHION:

Our Plush Back Cushions are made of 100% microfiber. This high end fill provides a resilient back which will help your cushions keep their shape over time. Plush fill is also hypoallergenic and environmentally friendly.

SEAT CUSHION:

Seat cushions feature a high-resilient foam core that is wrapped in a fiber-down blend and sewn into a down-proof ticking.

AVAILABLE CUSTOMIZATIONS

SLIPCOVERED

OR UPHOLSTERED

WOOD FINISHES



WALNUT



WEATHERED
OAK



SIMPLY
WHITE



NATURAL



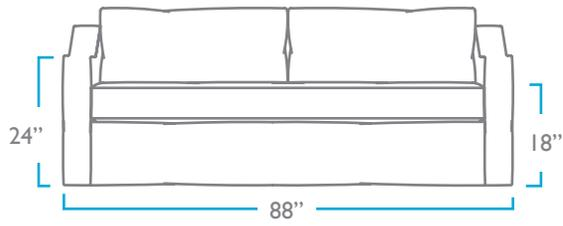
DUNE

QUESTIONS?

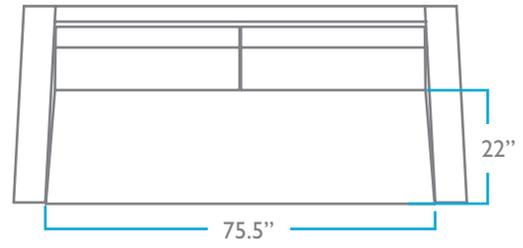
HELLO@COLEYHOME.COM

980.237.9861

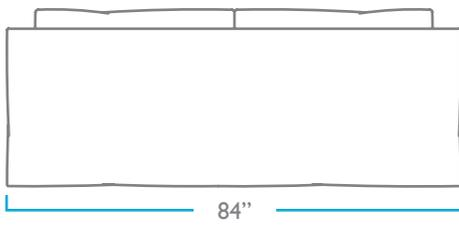
FRONT



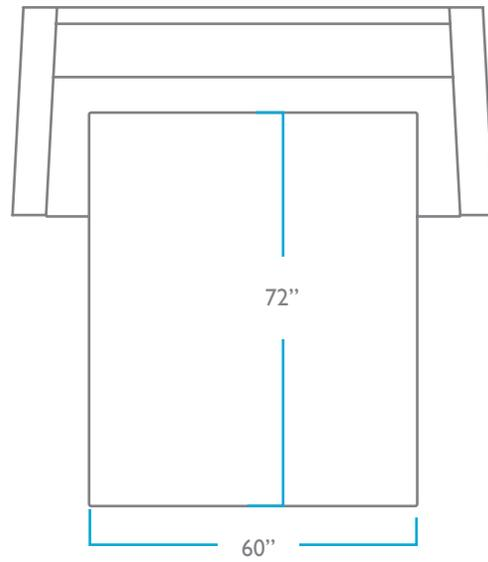
TOP



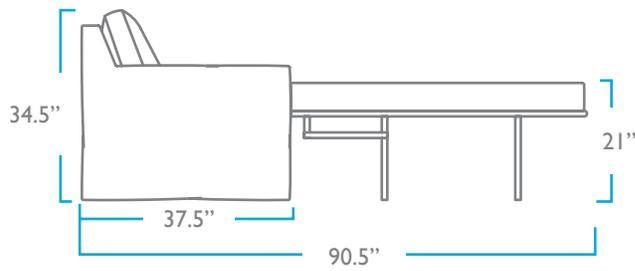
BACK



TOP WITH PULL OUT



SIDE



OVERALL

HEIGHT: 32"
WIDTH: 88"
LENGTH: 90.5"
DEPTH: 37.5"

SEAT

HEIGHT: 18"
DEPTH: 22"

PACK WEIGHT

230 LBS