NORDIC MARINE RUNNER

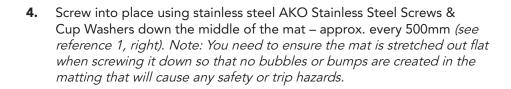
INSTALLATION GUIDE

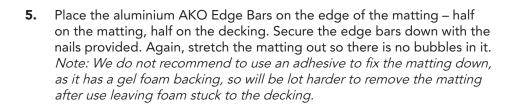


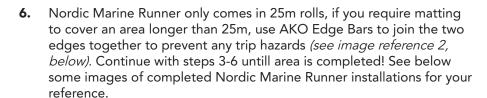
INSTRUCTIONS:

Equipment needed: Tape measure, knife, hammer, drill with square bit.

- Measure area required for the matting.
- Prepare the area; start with a clean surface to remove grit and other debris where the matting will go.
- Lay out the matting in it's desired loction. For best results it is recommended that the matting is rolled out and acclimatised for a few hours.
















Reference 1.



