### WOODWRIGHTS



PRODUCT SHEET

# Nara Coffee Table

### Nara Coffee Table



Crafted from solid timber, Nara is characterised by inset detailing and feature bridle joins. A range of sizes provide functionality, allowing Nara to seamlessly integrate into a range of living spaces.

Designer: Jeremy Evison Year: 2023



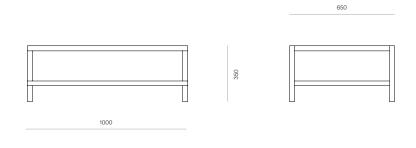
| DIMENSIONS            | Length 1000mm x Height<br>350mm x Depth 650mm  |
|-----------------------|--|
|                       | Length 1500mm x Height<br>350mm x Depth 800mm  |
|                       | Length 1800mm x Height<br>350mm x Depth 900mm  |
| MATERIAL              | Available in a range of Ash and<br>Oak finishes.   |
| SPECIFICATIONS        | <ul> <li>Solid timber construction</li> <li>Feature bridle joins in<br/>surrounding frame</li> <li>Inset top</li> <li>Solid timber shelf</li> <li>Polished in a Matt 2 pack<br/>lacquer</li> </ul> |
| CATEGORY              | Coffee Table   |
| ENVIRONMENT           | Indoor   |
| COUNTRY OF PRODUCTION | New Zealand  |
| PREASSEMBLED          | Yes  |
| CLEANING CARE         | Please refer to our website for care & cleaning instructions.  |
| MADE TO ORDER         | Nara is handcrafted to order in<br>New Zealand by Woodwrights.   |
|                       |  |

# Nara Coffee Table

#### PRODUCT CATEGORY CONFIGURATIONS

#### 1000W

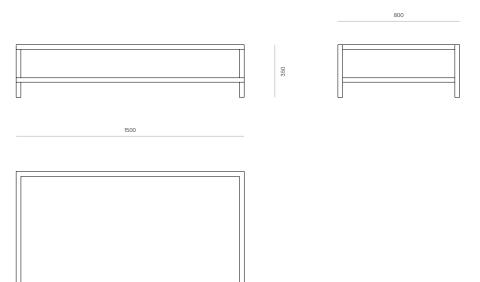
CODE #9160





#### 1500W

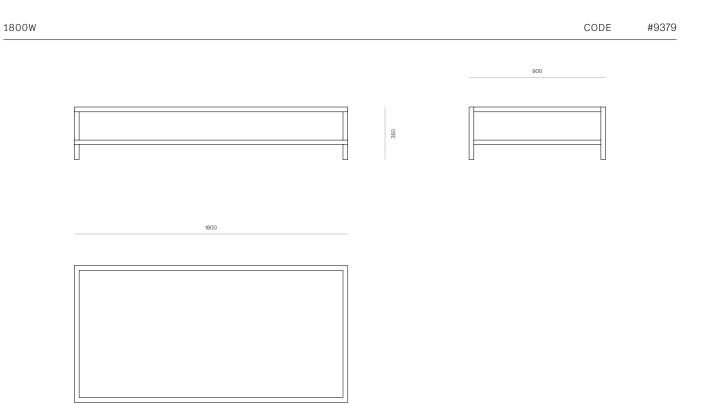
CODE #9378



### WW

# Nara Coffee Table

PRODUCT CATEGORY CONFIGURATIONS



### WW