Aspen Ergo Cot

Assembly Guide







WARNING

KEEP THIS DOCUMENT FOR FUTURE REFERENCE This is not a safety device DO NOT LEAVE CHILDREN UNATTENDED NEVER LEAVE A CHILD UNATTENDED WITH DROPSIDE DOWN TO PREVENT FALLS the mattress base of this cot should be adjusted to the lowest position before the child can sit up. Maximum mattress thickness should not exceed 120mm Keep clean of all foreign substances including those that may be toxic All screws should be check & tightened regularly Manufacturer's assembly instructions must be followed in detail to ensure the safety features of the cot are not

compromised Incorrect installation may result in insability & weakness Ensure that the cot is kept at a safe distance from curtains / blinds, heaters & power outlets. Also ensure that mediaction, string, elastics, small toys & other small items such as money are kept out of reach from any position in the cot Keep plastic bags away from children Do not use the cot if any parts are broken, torn or missing

PRODUCT NOTICE

Always insist on a standard One60 mattress 1000 x 600 x 100mm Ensure the mattress is SIDS tested All TikkTokk products are tested to the available standard Assemble all components only according to TikkTokk's auidelines herein

Product Code TAC01 Australian Standards Test Report: AS/NZS 2172:2013 QDHG1501000193P

EXPORTER

ASCT02

TikkTokk HONG KONG Room 50 45F Premier Centre, No.20 Cheung Shun Street, Cheung Sha Wan, Kowloon,Hong Kong

CONSUMER ASSISTANCE HOTLINE: +61 (0) 2 9980 6633 SKYPE: tikktokk.mb

SKYPE: tikktokk.mb EMAIL: info@tikktokk.com WEB: www.tikktokk.com ADDRESS: Unit 3, 280 New Line Rd Dural, NSW, 2158, Australia

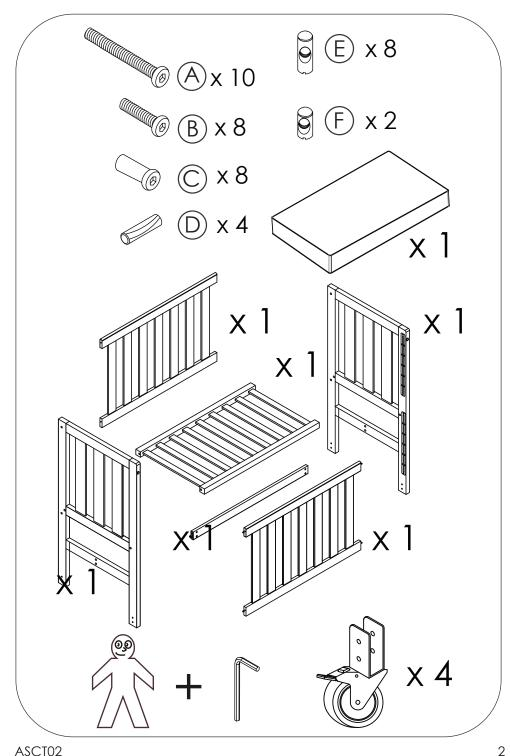
www.tikktokk.com

IMPORTER

TikkTokk Australia Unit 3, 280 New Line Rd Dural, NSW, 2158 Australia

8





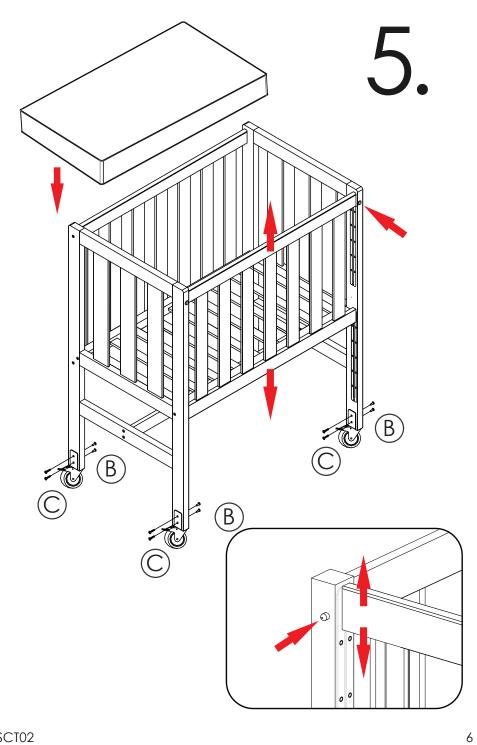


Warranty Registration - Register Your TikkTokk Product Online

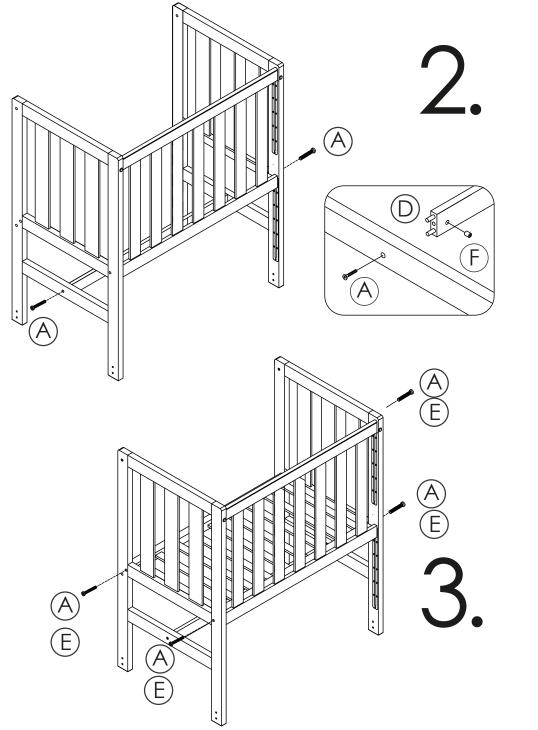
Here's what you need:

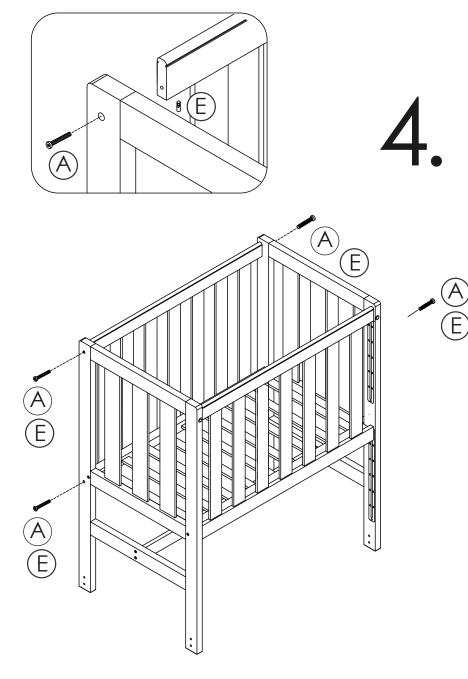
- Receipt
- Date of Purchase (on your receipt)

www.tikktokk.com









4