831-462-3536 WWW.PROVAC.COM

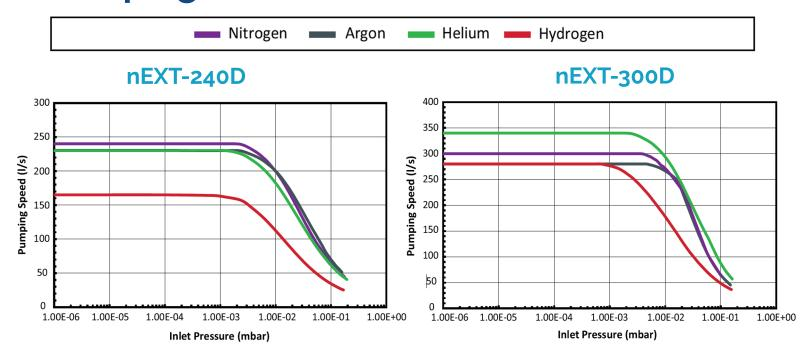
# Edwards nEXT-240D, 300D, 400D Technical Specifications

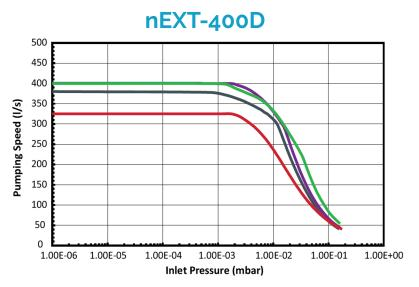
		nEXT240	nEXT300	nEXT400
Inlet flange		DN100 ISO-K or DN100CF	DN100 ISO-K or DN100CF	DN160 ISO-K or DN160-CF
	N2	240	300	400
Inlet Pumping Speed Is <sup>-1</sup>	He	230	340	390
	H <sub>2</sub>	165	280	325
	N <sub>2</sub>	>1 x 10 <sup>11</sup>	>1 x 10 <sup>11</sup>	>1 x 10 <sup>11</sup>
Compression Ratio (D)	Не	3 x 10 <sup>5</sup>	1 x 10 <sup>6</sup>	1 x 10 <sup>8</sup>
	H <sub>2</sub>	1 x 10 <sup>4</sup>	5 x 10⁴	5 x 10 <sup>5</sup>
	N <sub>2</sub>	>1 x 10 <sup>11</sup>	>1 x 10 <sup>11</sup>	>1 x 10 <sup>11</sup>
Compression ratio (T/H)	He	1 x 10 <sup>6</sup>	3 x 10 <sup>6</sup>	>1 x 10 <sup>8</sup>
	H <sub>2</sub>	1.5 x 10 <sup>4</sup>	1 x 10 <sup>5</sup>	1 x 10 <sup>6</sup>
	N <sub>2</sub>	13	13	13
Interstage Pumping Speed (Is-1)	He	13	13	13
	H <sub>2</sub>	11	11	11
Backing/interstage/boost ports		NW25	NW25	NW25
Vent/Purge Port		1/8" BSPP	1/8" BSPP	1/8" BSPP
Critical backing pressure (D)	mbar	9.5	9.5	10
Critical backing pressure (T)	mbar	20	20	20
Maximum Continuous Inlet flow N₂				
Water cooling (40°C ambient)	sccm	45	95	105
Forced air cooling (35°C ambient)	sccm	30	115	90
Natural convection (30°C ambient)	sccm	10	35	45
Maximum system flange temperature during bakeout (CF only)				
Water cooled/forced air cooled	°C	120 / 115°	120 / 115°	120 / 115°
Maximum continuous backing pressure				
Water cooling (40°C ambient)		6	6.8	7.5
Forced air cooling (35°C ambient)		4.8	7	7.5
Natural convection (30°C ambient)		1	2.8	4
Recommended backing pump*		RV12/nXDS10i	RV12/nXDS10i	RV12/nXDS10i
Peak booster speed m³h-¹ (T variants)				
RV12	N <sub>2</sub>	26	26	26
nXDS10i	N <sub>2</sub>	24	24	24
Normal rotational speed (rpm)		60,000	60,000	60,000
Start time to 90% speed (sec) D (T)		115 (150)	145 (190)	180 (210)
Sound pressure level at 1 m (dBA)		<45 (+/-3)	<45 (+/-3)	<45 (+/-3)
AA (I) D /T)	ISO	5.7 (6)	5.7 (6)	6.5 (6.8)
Mass (kg) D (T)	CF	8.8 (9.1)	8.5 (8.8)	9.5 (9.8)

<sup>\*</sup> a smaller backing pump may be used depending on application.

WWW.PROVAC.COM

## Edwards nEXT-240D, 300D, 400D **Pumping Curves**

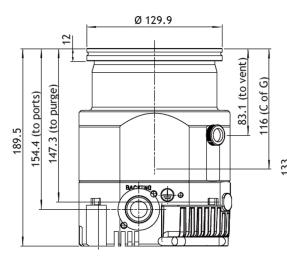


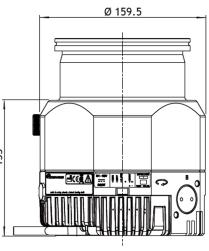


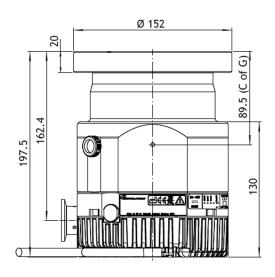
WWW.PROVAC.COM

## Edwards nEXT-240D, 300D, 400D **Dimensions**

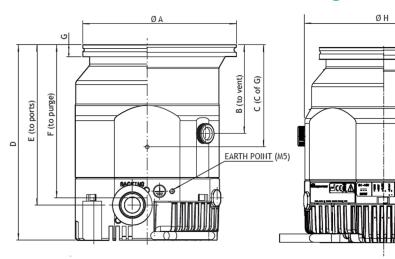
#### nEXT-200D

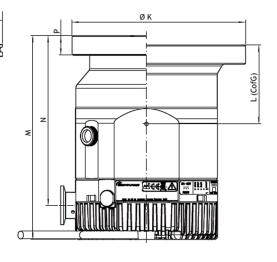






#### nEXT-300D, nEXT-400D





	Α	В	С	D	Е	F	G	Н	J	K	L	М	N	Р
nEXT300	129.9	88.7	117	195	159.5	152.8	12	159.9	87	152	81.1	200	164.9	20
nEXT400	179.9	88.7	102	195	159.5	152.8	12	159.9	87	202.4	100.4	209.5	174.4	20

WWW.PROVAC.COM

## Edwards nEXT-240D, 300D, 400D

### **Features & Benefits**

- · high level of modularity offers maximum flexibility for application
- "D" variant includes turbo & drag stages for improved tolerance to higher backing line pressures
- · compact design allows for close pitch positioning
- backwards compatible with existing EXT & DX ranges
- user replaceable oil cartridge for a speedy interim service
- low cost of ownership

## **Applications**

- research & development chamber evacuation coating systems
- turbo pump systems
  high energy physics
  beam lines
  accelerators
- mobile pump carts
  turbo pump backing
  laser evacuation
- medical systems
  mass spectrometry
  GCMS
  LCMS
  ICPMS
- MALDI · inorganic MS · RGA · surface science · leak detectors
- electron microscopy TEM SEM EPMA sample prep benches
- industrial glove boxes coating systems XRD/XRF systems
- lamp evacuation





