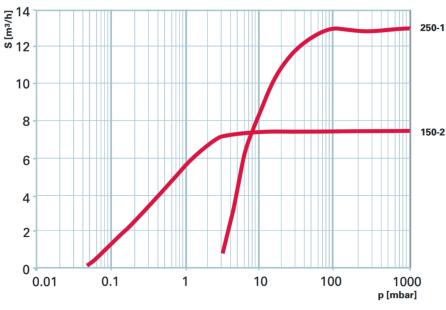
WWW.PROVAC.COM

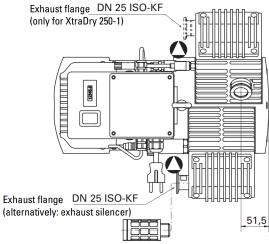
Pfeiffer XtraDry 150-2 **Technical Specifications**

| Size | Unit | XtraDry 250-1 | XtraDry 150-2 |
|--|----------|-------------------------------|-------------------------------|
| Connections | | | |
| Vacuum flange | | DN 25 ISO-KF | DN 25 ISO-KF |
| Exhaust flange | | DN 25 ISO-KF | DN 25 ISO-KF |
| | | exhaust silencer | exhaust silencer |
| | | alternatively | alternatively |
| Pumping speed at 1000 mbar | m³/h | 13 | 7.5 |
| Final pressure without gas ballast | mbar | ≤7 | ≤ 0.1 |
| Final pressure with gas ballast | mbar | 20 | ≤ 0,2 |
| Max. permissible intake pressure | mbar | 1000 | 1000 |
| Max. permissible intake pressure for continous operation | mbar | < 25 | < 25 |
| Max. permissible chamber volume | | hourly or more often < 10 l | hourly or more often < 10 l |
| for cyclic applications | | daily or less frequent < 30 l | daily or less frequent < 30 l |
| Permissible exhaust pressure | mbar | ≤ 1100 | ≤ 1100 |
| Rotation speed | min-1 | 620 / 950 | 620 / 950 |
| Water vapor tolerance | mbar | 2 | 2 |
| Water vapor acceptable capacity | g/h | 20 | 10 |
| Leak rate | mbar I/s | $\leq 1 \bullet 10^{-2}$ | ≤ 1 • 10 ⁻² |
| Max. operating altitude (a. s. l) | m | 2000 | 2000 |
| Ambient permissible temperature range | °C | +12 +40 | +12 +40 |
| | °F | 50°F 100°F | 50°F 100°F |
| Noise level | dB(A) | < 65 | < 65 |
| Motor power supply | | | |
| 50/60 Hz (Europa) | V/AC | 207 253 | 207 253 |
| 50/60 Hz (USA) | V/AC | 103 126 | 103 126 |
| 50/60 Hz (Japan) | V/AC | 90 110 | 90 110 |
| Nominal motor power | W | 550 | 550 |
| Max. input current at nominal voltage | | | |
| 230 V | A | 6 | 6 |
| 115 V 100 V | A | 11 11 5 | 11 5 |
| | A | 11,5 | 11,5 |
| Motor protection | I | IP 32 | IP 32 |
| Weight, approx. | kg | 30 | 30 |

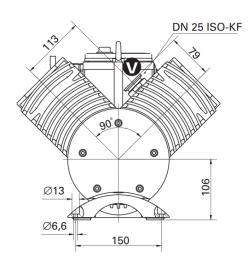
WWW.PROVAC.COM

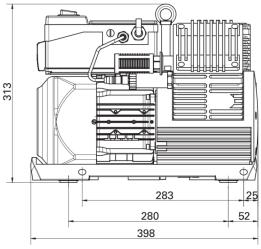
Pfeiffer XtraDry 150-2 **Pumping Curves**

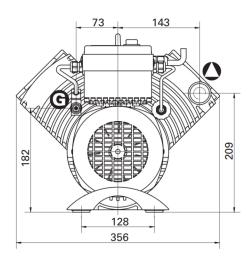




Dimensions







WWW.PROVAC.COM

Pfeiffer XtraDry 150-2 **Features & Benefits**

- oil-free, dry pump chamber
- no process contamination or particle emissions
- soft-start mode eliminates turbulence
- high volume rate independent of the gas type
- low vibration levels for extremely quiet operation
- standby mode increases service life

Applications

- backing pump for high vacuum pumps
 analytical
 leak detectors
- mass spectrometry electron microscopy medical technology
- sterilization
 vacuum packaging
 lamp
 tube production
- coating robotics differential sealing systems

