site lighting solutions

site lighting solutions

QCP collaborated with Linespace and SPJ Lighting to create a beautiful and durable line of concrete site lighting products. Linespace's elegant shapes, SPJ's high-tech LED light engines and QCP's ultra-high-performance concrete

Available in five standard colors and two textures, polished and etched. Bring life to your next project with up-lights, pathway lights and lighted bollards from Stelaris.





STELARIS site lighting solutions

THE STELARIS COLLECTION







LIT AND NON-LIT BOLLARDS

PATHWAY LIGHTS

UP LIGHTS

site lighting solutions

TECHNOLOGY AND FEATURES

Made with Ultra High-Performance Concrete
High-Tech and Efficient LED Lighting Options
Durable and Long Lasting in any Environment

Installation Methods for Multiple Surfaces
Photometrics and UL Approval Pending

COLORS AND FINISHES



The complete Stelaris collection is available in polished and etched textures.



site lighting solutions

Carbon

Concrete

Randomize

BOLLARD STYLES



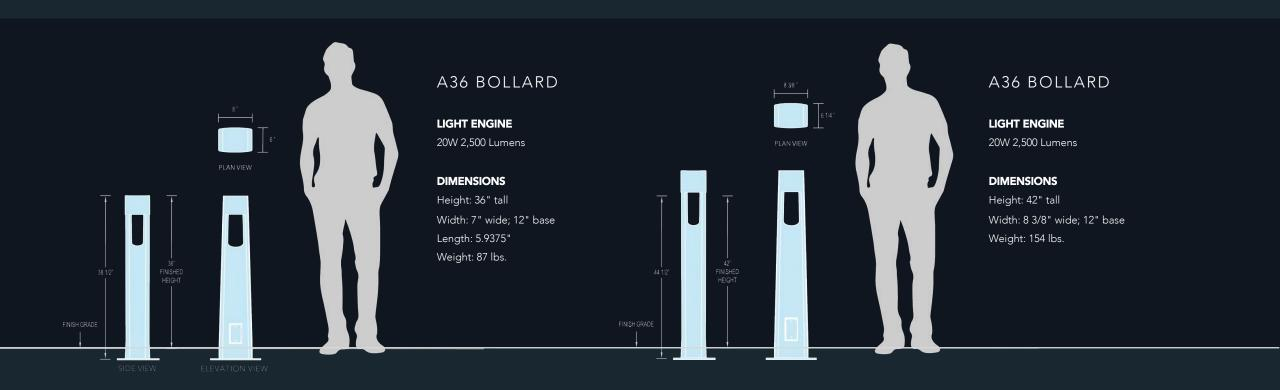
Coast

Clav

Bark

site lighting solutions

LIT BOLLARD TECHNICAL



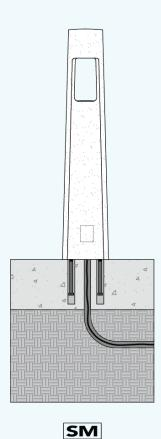
site lighting solutions

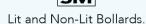
UNLIT BOLLARD TECHNICAL

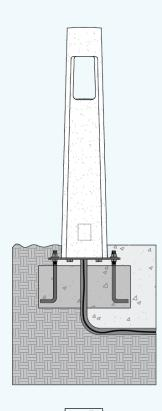


site lighting solutions

BOLLARD INSTALLATION OPTIONS







BGLit and Non-Lit Bollards.



STELARIS site lighting solutions

PATHWAY LIGHTS STYLES



Coast

Concrete

Carbon

Randomize

Clav

Bark

site lighting solutions

PATHWAY LIGHT TECHNICAL



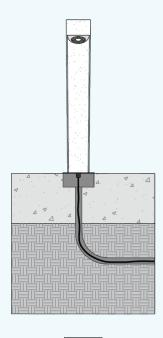
site lighting solutions

PATHWAY LIGHT TECHNICAL

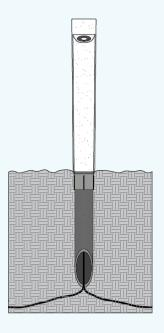


PATHWAY LIGHTING INSTALLATION OPTIONS

site lighting solutions

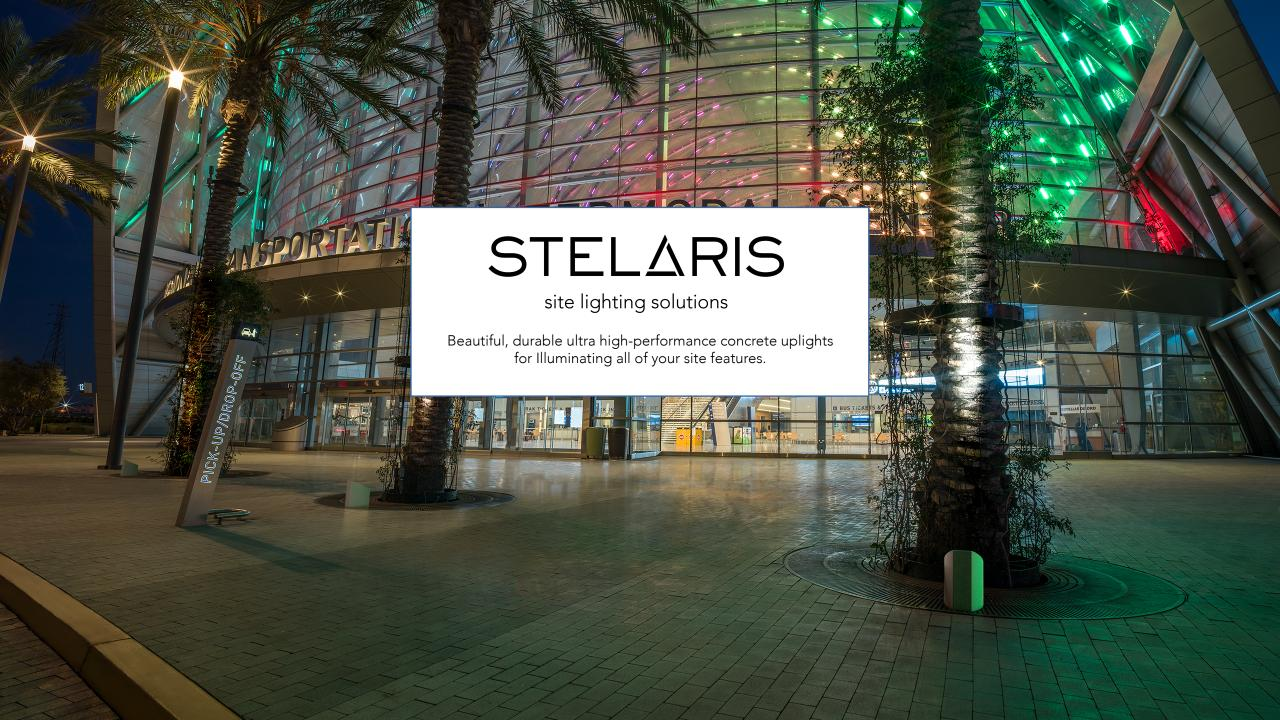






All Pathway Lights.





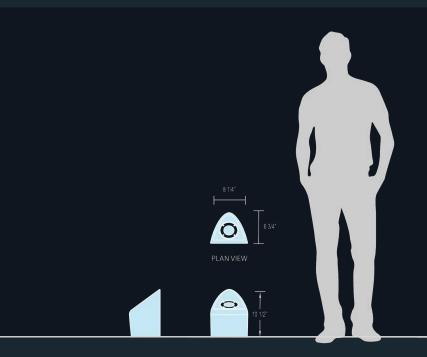
STELARIS site lighting solutions

UPLIGHT STYLES



site lighting solutions

UPLIGHT TECHNICAL



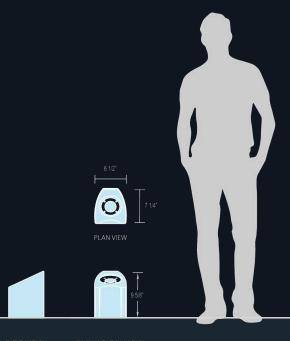
UL-A UPLIGHT

LIGHT ENGINE

2W 125 Lumens 6W 300 Lumens 8W 580 Lumens 16W 1,000 Lumens

DIMENSIONS

Height: 10 1/2" tall Width: 8 1/4" wide Weight: 20 lbs.



UL-B UPLIGHT

LIGHT ENGINE

2W 125 Lumens 6W 300 Lumens 8W 580 Lumens 16W 1,000 Lumens

DIMENSIONS

Height: 9 5/8" tall Width: 6 1/2" tall Weight: 20 lbs.

SIDE VIEW

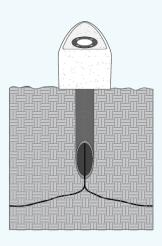
ELEVATION VIEW

SIDE VIEW

ELEVATION VIEW



UPLIGHTING INSTALLATION OPTIONS



IG All Up-Lights.

site lighting solutions

FOR MORE INFORMATION PLEASE VISIT US.

QCP-CORP.COM/STELARIS