

MIOC-1550-22-PG



DEVICE

Multi-functional Integrated Optical Chip, Packaged, 1550 nm, 22 mm Chip Length, w/ PM Fiber Pigtails

OVERVIEW

The Optilab MIOC-1550-22-PG is the key component of Fiber Optic Gyroscope (FOG) for rotational rate sensing and inertial navigation systems. This Integrated Optic Chip (IOC) device is composed of a polarizer, a Y-junction coupler and dual electro optic phase modulators. Based on Lithium Niobate (LiNbO₃), MIOC-1550-22-PG is fabricated with Annealed Proton Exchange (APE) optical waveguides. The MIOC-1550-22-PG features Polarization Extinction Ratio (PER) exceeding 60 dB that can minimize bias drift which results from polarization crosstalk induced non-reciprocity. The MIOC-1550-22-PG assures high reliability and performance over wide temperature range and is fiber pigtailed (input/output) with a variety of PM fiber configurations. Contact Optilab for more information.

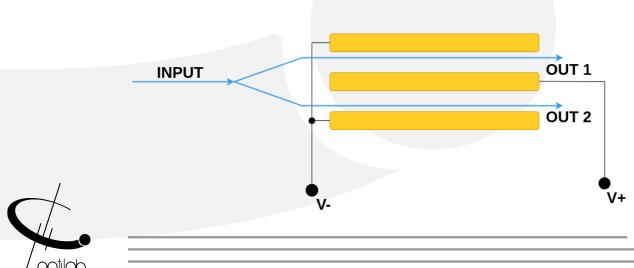
FEATURES

- 1550 ± 20 nm operation
- Low insertion loss
- Polarization extinction ratio > 60 dB
- Low Vπ voltage
- Low Polarization crosstalk
- PM fiber pigtails

USE IN

- Fiber Optic Gyroscope (FOG)
- Fiber Optic Current Sensor (FOCS)
- Hydrophone and other optic sensitive fields
- Research and development

FUNCTIONAL DIAGRAM





MIDC-1550-22-PG

ABSOLUTE MAXIMUM RATING (Tc = 25 °C unless otherwise specified)

Parameter	Symbol	Conditions	Min	Max	Unit
Optical Input Power	OP _{in}	CW		100	mW
Drive Voltage	V_{in}	CW or Pulse	-25	+25	V
Operation Case Temperature	T _c		-45	75	°C
Storage Temperature	T _{st}		-45	85	°C
Soldering Time	T_{sld}	≤ 260 °C		10	sec

GENERAL SPECIFICATIONS at Room Temperature (Tc = 25 °C)

Parameter	Symbol	Unit	P Grade	A Grade	B Grade
Operating Wavelength	λ	nm	1520 ~ 1570		
Insertion Loss	IL	dB	≤ 3.1	≤ 3.6	≤ 4.1
Splitting Ratio	SR	%	50 ± 2	50 ± 3	50 ± 5
Half Wave Voltage	Vpi	V	≤ 4.0	≤ 4.1	≤ 4.3
Pigtail Polarization Crosstalk	XT	dB	≤ -30	≤ -27	≤ -25
Chip Polarization Extinction Ratio	PER	dB		≥ 60	
Residual Intensity Modulation	RIM	%	≤ 0.1	≤ 0.1	≤ 0.2
Optical Back Reflection Loss	OBRL	dB	≥ 50	≥ 47	≥ 45
Fiber Length	Ĺ	m		≥ 0.9	

Performance Over Full Temperature Range (-45 °C ~ + 75 °C)

Parameter	Unit	P Grade	A Grade	B Grade
Insertion Loss Variation	dB	≤ 0.3	≤ 0.5	≤ 0.7
Splitting Ratio	%	50 ± 3	50 ± 5	50 ± 5
Pigtail Polarization Crosstalk	dB	≤ -27	≤ -25	≤ -20





MIDC-1550-22-PG

Ordering Option:

MIOC-1550-LL-FF-G-XX-YY-ZZ

LL: Chip Length

-18: 18 mm

-22: 22 mm

FF: Form Factor -BC: Bare chip

-SB: Bare chip on submount

-SP: Fiber pigtailed w/ submount

-PG: Packaged

G: Grade

-P: Premium grade

-A: A grade

-B: B grade

For each fiber:

First digit: Fiber Type

YY: Output Fiber #1

ZZ: Output Fiber #2

XX: Input Fiber

Second digit: Alignment direction

Fiber Type Option:

-0: No fiber pigtail

-1: Corning RCPM15, 80/165 μm

-2: Corning PM15-U25D, 125/250 μm

Fiber Alignment Direction Option:

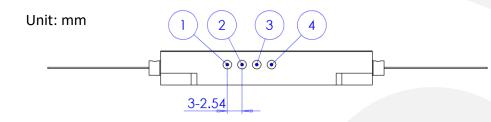
-0: Not applicable

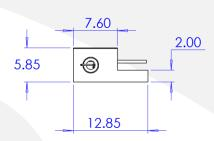
-1: Slow axis aligned to TE mode

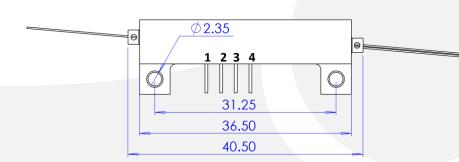
-2: Fast axis aligned to TE mode

-3: 45° alignment

MECHANICAL DRAWING







Pin #	Function
1	N.C.
2	N.C.
3	V+
4	V-

