GRADE 7/8 GEOGRAPHY BUNDLE PDF & DIGITAL FORMATS

Bundle

- 72 Detailed Lessons
- **✓** MP3 Audio Files
- **✓** Student Choice
- ✓ Answer Keys
- ✓ Print & Digital



800 PAGES



2 Peas and a Dog

Middle School Teaching Resources

RESOURCE INCLUDES

- ✓ Ontario Curriculum Aligned
- ✓ 72 Engaging Lessons / 800 Pages
- ✓ MP3 Audio Files
- ✓ Daily Lesson Plans
- ✓ Combined Unit Plans
- ✓ Student Choice
- ✓ Inquiry Learning
- ✓ Graphic Organizers
- ✓ Summative Assessments
- ✓ Rubrics & Answer Keys
- ✓ Group & Independent Work
- ✓ PDF & Google Slides™ Formats

TEACHER FEEDBACK



"A fantastic resource with everything you could ever want or need! Students have enjoyed the variety in activities & I have enjoyed the versatility and options!" - Melissa Z.



"During my first year teaching, I used this product as my school had no resources for Geography. This bundle made course planning SO easy and the 7/8 combined unit plan helped me work through the two separate grades together!! 2peasandadog has the most AMAZING resources!" - Tayler S.



"Being new to the intermediate grades last year, I was overwhelmed by all of the new content I was responsible for teaching. Having this guide allowed me to concentrate more on my other subjects knowing that I was always ready for my next geography class." — Dennis B.

UNIT ORGANIZATION

Curriculum Chart

Lesson	Lesson Name	Ontario Curriculum		
Intro	Why Study Geography? & Vocabulary	Knowledge Building		
1	Mapping Skills Review & Map of Canada Assignment	Review		
2	What is Geography? & World Map <u>Assignment</u>	A1		
3	Spatial Patterns in Human Settlement Part 1	A3.4, A.26		
4	Spatial Patterns in Human Settlement Part 2	A3.1		
5	<u>Settlement Factors</u>	A3.2		
6	<u>Global Settlement Patterns</u>	A1.1		
7	<u>Land Use</u> Case Study: Caledonia, Ontario	A3.3		
8	<u>Mid-Unit Test</u>	See Above		
9	<u>Trends in Human Settlement</u>	A3.4		
9B	Land Reclamation	A3.4		
10	Environmental Impact of Human Settlement	A3.5		
11	<u>Settlement Issues</u>	A1.2		
12	<u>Sustainable Settlements</u>	A3.6		
12B	Personal Plan of Action	A3.6		
13	Community Sustainability Audit	A1.3, A3.6		
14	Land Use Conflicts or	A2.1-A2.6		

CURRICULUM ALIGNMENT

Lesson Overview

>>>>>>>>>>

Lesson	Activity Type	Name	Suggested Length of Time
Intro	Partners, Small Group & Class Discussion	Why Study Geography?	1 Class
#1	Whole Class Lesson	Mapping Skills Review & Map of Canada Assignment	1 – 2 Classes
#2	Whole Class Lesson	What is Geography? & World Map Assignment	1 - 2 Classes
#3	Video & Student Stations & Oral Presentations	Physical Characteristics of Landforms	2 - 4 Classes
#4	Whole Class Reading & Interactive Notetaking	Changes to Landforms	2 Classes
#5	Quiz & Research Assignment	Quiz & Land Reclamation Assignment	3 Classes

DETAILED UNIT PLAN

Introduction Lesson



Examining Quality of Life

Lesson Overview:

Students will start to examine the concept of quality of life as they watch two short videos.

Materials Needed:

- lue Reliable technology (internet, computer, and projector)
- ☐ Class Set of "If The World Were 100 People" sheet
- ☐ Class Set of "The Magic Washing Machine" sheets
- ☐ Videos linked in the teacher instructions

Teacher Instructions:

- 1. Prior to the lesson, photocopy the student notetaking sheets.
- 2. Cue up video #1, "If The World Were 100 People," from Ted Ed or YouTube.
- 3. As a class, you may need to view the video twice in order to be able to fill in the student answer sheet.
- 4. Take up the answers to video #1 as a class.
- 5. Cue up video #2, "The Magic Washing Machine". Select one online video source, <u>Ted Talks</u> or <u>YouTube</u>. I use the Ted Talks website where possible due to their excellent closed captioning in different languages and in English. This helps meet the needs of your IEP and ELL students.
- 6. Provide students with think time after the video to complete the sheet. Some may have been able to work while watching, whereas others will need additional time to process information.
- 7. Take up the answers to video #2 as a class and have a discussion.

LESSON PLANS

WHAT'S INSIDE?

Geography
Vocabulary Word #1





Christmas Tree Choices



Decorating a tree for Christmas is a special moment that many people share with their families. Some families choose to go out and pick their own tree, while others use the same artificial tree year after year. The question that arises every Christmas season is: which tree is better? There is no right or wrong answer. Both a real

ck out this list of

e of the fresh stmas the entire to visit a local he most popular om a Christmas tree farmers. are not cut down ent because it is oil) and can also be prevent further

Station #6

Student Instructions: Watch the video on Christmas tree farms in New Brunswick, then read the article "Christmas Tree Choices." Once you are finished, fill in the different perspectives in the charts below.

Environmentalist Perspective:

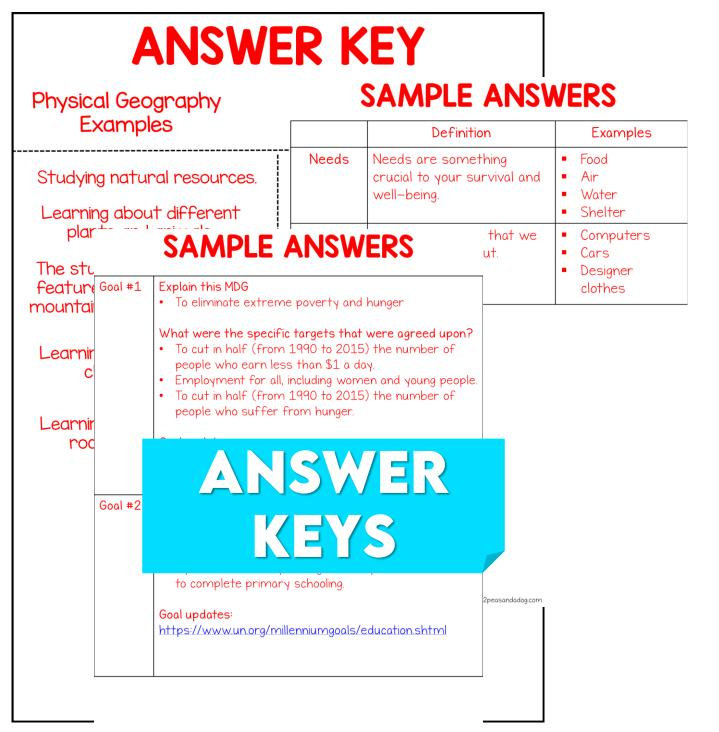
Pros of	Cons of
Real Christmas Trees	Real Christmas Trees

STATIONS ACTIVITIES

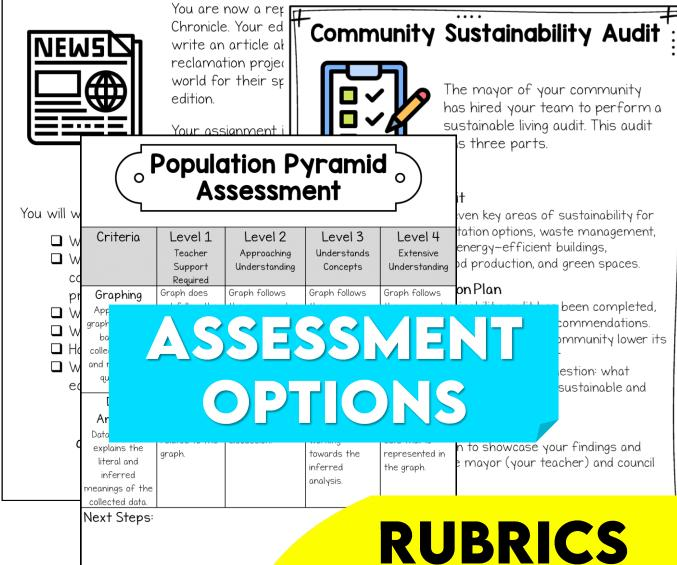
Cons of Christmas Trees

© http://www.2peasandadog.com

WHAT'S INSIDE?



Land Reclamation Newspaper Assignment



INCLUDED

© http://www.2peasandadog.com

LESSON FORMATS





✓ Individual & Whole Unit






✓ Google Slides

RESOURCE CAN BE USED IN-PERSON OR ONLINE

WHAT'S INSIDE?

FOR MORE DETAILS CHECK OUT THE PREVIEWS **FOR THE** INCLUDED UNITS


GRADE 7
GEOGRAPHY
STRAND A
PDF & DIGITAL FORMATS



GRADE 8
GEOGRAPHY
STRAND A
PDF & DIGITAL FORMATS



GRADE 7
GEOGRAPHY
STRAND B
PDF & DIGITAL FORMATS



GRADE 8
GEOGRAPHY
STRAND B
PDF & DIGITAL FORMATS

