USER MANUAL





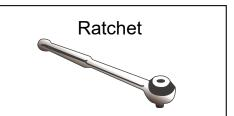
TAIL LIGHTS



2009-2014 Ford F-150 Styleside Model Only








Installation Instructions



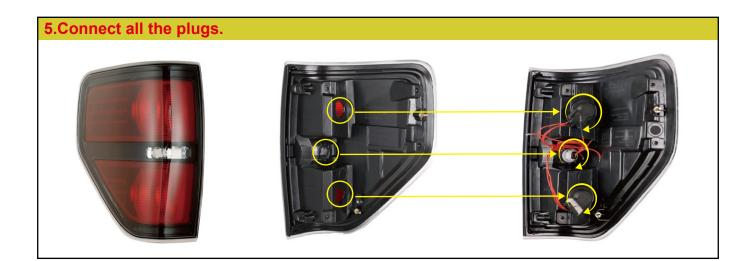
2. Remove the two 8mm bolts holding the taillights in.

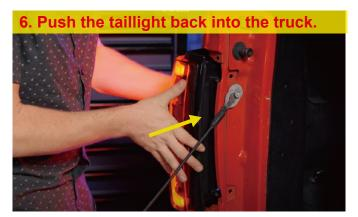




4. Remove the light sockets by twisting and pulling outward.







7. Put your two bolts back in.



9.Repeat the steps 2~8 for the other side.

