









THE CUBE

ALLURING & MODERN

The stylish Cube 3 sided electric fireplace is truly innovative! The stunning flame presentation and unique media options can now be viewed from almost any angle through 3 sides of glass viewing

The Cube features two flame sets, ambient canopy lighting in 13 colors to illuminate the decorative media like never before and our exclusive FIRE & ICE® flame presentation that allows users to choose from blue, rose, violet, yellow or orange colored

flames with just a click of the remote control

Customize the appearance of the Cube further by utilizing the included 10 piece log set, charcoal grey real fireglass media and two bags of vermiculite, in black and white. Further media options available for additional purchase.

With three distinct styles to choose from the Cube is perfect for any space, inside or out including bathrooms and kitchens.

IDEAL APPLICATIONS

- Residential spaces
- Patios
- Outdoor spaces
- Commercial spaces
- Restaurants
- New construction or renovations

KEY FEATURES



FIRE & ICE® Flame Presentation. Three light strips allow for yellow, orange, blue, violet & rose colored flames



Perfect for zone heating approx. 400-500 sq ft. 4800 BTU



Heater & Fan Flame operates with or without heat



Illuminate decorative media like never before with ambient canopy lighting in 13 colors



Thermostat hard-wire ready Electrical hard-wire ready



6-1/4" deep comes with 10 piece log set, charcoal grey real fireglass media and two bags of vermiculite, in black and white.



The Cube is approved for Indoor and Outdoor use, but Speaker Base and Leg Base are NOT approved

TECHNICAL SPECS

Volts 120 Amps 13

Watts 1500 max Heater On 1500 watts high,

750 watts low

Heater Off 22 watts Rotor Motor 1 at 5 watts

4800 BTU

CUBE 2025WM WITH LEG BASE

Leg Base

CUBE 2025WM WITH SPEAKER BASE



CUBE 2025WM Speaker Base Dimensions *Height, Width, Depth: 17 3/4 x 19 5/8 x 11 3/4



Leg Base Dimensions



*Height, Width, Depth: 7x 20 1/2 x 12 5/8



INCLUDED ACCESSORIES

Each unit comes with a 10 piece log set, charcoal grey real fireglass media and two bags of vermiculite, in black and white, and a remote.



MEASUREMENTS

CUBE WITH SPEAKER BASE 43" x 19 5/8" x 11 3/4"

Speaker Base

CUBE WITH LEG BASE

33 5/8" x 19 5/8" x 11 3/4"

LEG BASE

7" x 20 1/2" x 12 5/8"

Leg Base is not approved for use outdoors.



THE FREESTAND

STYLISH & VERSATILE

A distinctly European styled free standing electric fireplace from Sierra Flame by Amantii. Featuring a beveled glass viewing area that gives an almost 'see-thru' effect on three sides.

With no installation boundaries, no need for mounting brackets or building into a wall, this free stand model goes in any room you like. Virtually no assembly required - just simply plug in and enjoy!

KEY FEATURES



Heater & Fan



Stunning flame - from contemporary

Perfect for zone heating.

Approx. 500 sq. ft. 4800 BTUs



Temperature maintenance control - keep your space warm & cozy keep your space warm & cozy

INCLUDED ACCESSORIES

IDEAL APPLICATIONS

- Perfect for the cabin
- Basements
- Living rooms
- Den or office • Bedrooms

TECHNICAL SPECS

Volts 12.5 1500 max 1500 watts high, Heater On 750 watts low

Heater Off 22 watts Rotor Motor 1 at 5 watts 4800



COMING SOON!

THE LYNWOOD W76 WOOD BURNING **FIREPLACE**





LYNWOOD ELECTRIC: E50 & E70

- Real Cast Iron Construction.
 Available in two sizes: 50" and 70"
- Rated for indoor applications only
- State of the art Fire and Ice flame set- with a simple click of the remote change the flame from traditional colors such as orange to contemporary colors such as rose, purple and violet and icy blue color. A spectrum of colors.
- Two Flame sets and canopy lighting in 13 color themes, creates the illusion of a real fire
- Flame effect can be used with or without heat
- On demand heat with two heat settings.

 Thermostat and Hardwire Ready
- Produces up to 4800 BTU of heat, enough to heat up 500 sq. ft
- Lower heat vent, allows the heat to flow directly to floor level
- Includes a multi-function remote
- Fan Noise: 43dB





E50 NA	Freestanding Electric Fireplace Cast Iron Construction	\$1,699
E70 NA	Freestanding Electric Fireplace Cast Iron Construction	\$1,999

Tech Specs

		E50	E70
Volts		120	120
Amps		12.5	12.5
Watts		1500	1500
11 .	HIGH	1500 Watts	1500 Watts
Heater	LOW	75 Watts	75 Watts
No Heater		19 Watts	19 Watts
	TYPE	LED	LED
Lamps	TOTAL	19 Watts	19 Watts
	WATTS		
Rotor Motor		1 at 5 watts	1 at 5 watts
Height, Width	, Depth	28 1/4" x 23 1/8" x 17 1/2"	28 1/4" x 27 7/8" x 17 1/2"
Glass Size		13 1/8" x 16 3/8"	13 1/8" X 21 1/4"
Approx. Heati	ng Area	400 sq ft	400 sq ft

Media Included

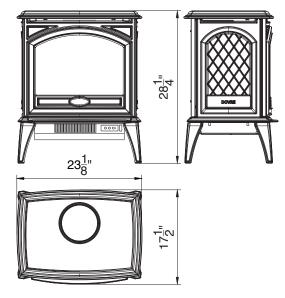
Provided media include: 10 piece realistic birch like logs, 2 colors of fireglass, two bags of vermiculite in black and white colors. *Additional media is available for purchase for this series

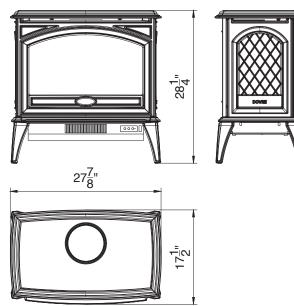


DESIGN-MEDIA-BIRCH-10PCE










E50 E70

6



AMSF-FREESTAND-US

Jan 2020

Distributed By:

We reserve the right to update products, specifications and dimensions are subject to change. Please refer to the product manual to verify measurements and clearance requirements. All local building codes must be followed.



Visit our online showrooms at:

www.amantii.com www.sierraflame.com