OUTDOOR: VENT-FREE GAS FIREBOXES

VRE4200 SERIES



The VRE4200 Series outdoor vent-free firebox offers a durable and attractive stainless steel appearance that is right at home in any outdoor living space. The firebox's refractory panels are molded from actual hand-cut firebrick in a traditional stacked or herringbone pattern. Combine with a variety of vent-free gas logs for a beautiful customized fireplace that will provide years of carefree outdoor living enjoyment.

FEATURES

- Available in 36" and 42" radiant smooth faced models.
- 4 28" tall and full width refractory opening on all models
- Realistic refractory liner available in stacked or herringbone pattern.
- Durable 304-stainless steel on front face, and all surfaces exposed to weather.
- Robust stainless steel fire screens maintain their beauty over time
- Select from a variety of compatible vent-free log sets and controls (sold separately).
- Optional brushed stainless hood available for reduced mantel clearances.
- Optional drain pan and outside air kit are available.
- 🔸 20 year limited warranty

Compatible with any listed ANSI Z21.97 outdoor vent-free log set. Also approved for indoor use with any listed ANSI Z21.11.2 vent-free log set. Choose a Superior vent-free log set for best results.

INTERIOR OPTIONS



White Stacked



White Herringbone

COMPATIBLE VENT-FREE GAS LOG SETS

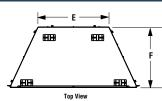


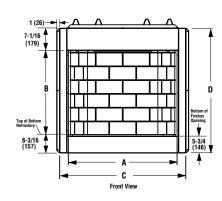
Giant Timbers OD

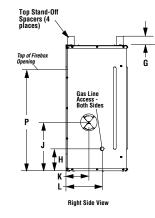


Mossy Oak OD

APPLIANCE SPECIFICATIONS



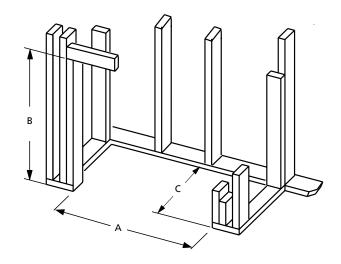




	VRE4236	VRE4242
4	36"	42"
3	28"	28"
C	41-3/4"	47-3/4"
)	41-1/4"	41-1/4"
E	23-1/2"	29-1/2"
F	20"	20"
3	3"	3"
ł	8-3/8"	8-3/8"
J	15-7/8"	15-7/8"
(7-1/2"	7-1/2"
L	12"	12"
Λ	1-3/8"	1-3/8"
N	5-1/2"	5-1/2"
2	34-3/8"	34-3/8"

FRAMING SPECIFICATIONS

	VRE4236	VRE4242
Α	42-3/4"	48-3/4"
В	46-1/2"	46-1/2"
C	20-1/2"	20-1/2"



INTERIOR FIREBOX DIMENSIONS*			
	VRE4236	VRE4242	
FRONT WIDTH	35"	41"	
REAR WIDTH	23-1/4"	29-1/4"	
DEPTH	17-3/8"	17-3/8"	
HEIGHT	28"	28"	

* To assist with compatible log size selection

On the Cover: VRE4236 shown with White Stacked Refractory Liner and Optional Brushed Stainless Steel Hood

IMPORTANT NOTES:

As with any fireplace, this appliance is extremely hot during operation. Read and understand all operating instructions before using this appliance. For further information, consult your dealer.

Local conditions, such as elevation and choice of fuel will affect overall appearance of the fire and heating performance. Performance can also vary with home design and insulation, ceiling height, accessories chosen and appliance location.

Diagrams, illustrations and photographs are not to scale — consult installation instructions. Product designs, materials, dimensions, specifications, colors and prices are subject to change or discontinuance without notice.



