

LED Linear High Bay Series

Wattage: 85W / 130W / 170W / 255W / 300W



The Linear High Bay is an all-in-one, lightweight, slim design fixture with multiple mounting options available. Our LED Linear High Bay Light Series is widely used for offices, hallways, multipurpose rooms, office buildings, conference rooms, super markets and many other applications.








FEATURES

- Optical design, greatly improved light utilization and evenness.
- High efficiency LED Driver, voltage AC120-277.
- Sheet iron design, better cooling, light quality, LED Tj < 85°C.
- The 0-10V Dimming type is continuous.
- 0-10V will be dim to 0%.



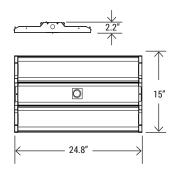
SPECIFICATION					
WATTAGE	85W	130W	170W	255W	300W
LUMEN	11560 lm	17680 lm	23120 lm	34680 lm	40800 lm
EFFICACY	136 lm/W	136 lm/W	136 lm/W	136 lm/W	136 lm/W
CCT	3500K, 4000K, 5000K				
CRI	80				
INPUT VOLTAGE	AC120-277V				
LIGHT ANGLE	105°				
POWER FACTOR	0.98				
DRIVER EFFICACY	90%				
DIMMING	0-10V will be dim to 0%				
LIFE SPAN	over 50,000 hrs				
WORKING TEMPERATURE	-22°F ~ 113°F				
STORAGE TEMPERATURE	-40°F ~ 176°F				
PROTECTION LEVEL	Dry location				
CABLE	Input connect, No cable				
WARRANTY	5 year limited				



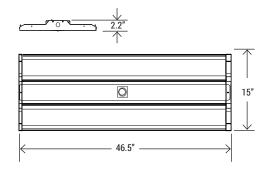
LED Linear High Bay Series

Wattage: 85W / 130W / 170W / 255W / 300W

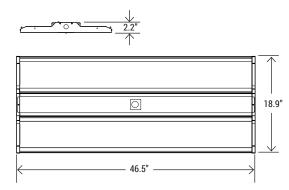
DIMENSION



WATTAGE	85W, 130W, 170W
GR. WEIGHT	10.36 lbs/11.24 lbs
BOX DIM.	25.9" x 15.4" x 2.6"



WATTAGE	255W
GR. WEIGHT	17.9 lbs
BOX DIM.	47.6" x 15.4" x 2.6"



WATTAGE	300W
GR. WEIGHT	19.84 lbs
BOX DIM.	47.6" x 19.3" x 2.6"

EMERGENCY BACK-UP (SOLD SEPARATELY)



BLD-CM20N-480800-15W 15W Emergency Backup Battery LED Driver



BLD-CM20D-480800-20W 20W Emergency Backup Battery LED Driver

CONTROL (SOLD SEPARATELY)




MOTION SENSOR Bi-level Occupancy/Daylight Harvesting Microwave Motion Sensor (Field installation)



RC Remote Controller

ORDERING INFORMATION EXAMPLE:

LHB-2F130W-27-50K-GEN2

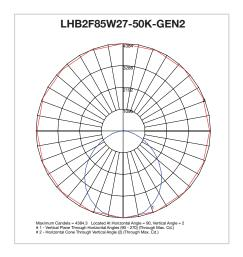


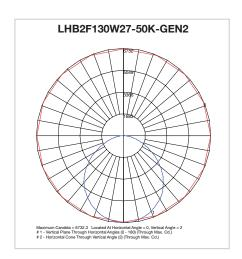


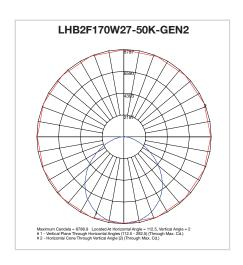
LED Linear High Bay Series

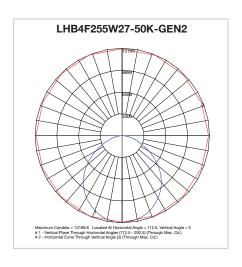
Wattage: 85W / 130W / 170W / 255W / 300W

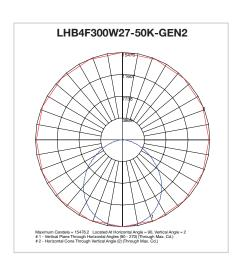
PHOTOMETRICS



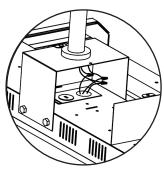






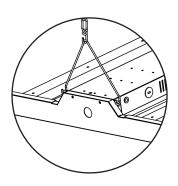


MOUNTING OPTION



J-BOX OPTION

INCLUDED IN THE PACKAGE



CHAINS/HOOK