





MODEL #	
PROJECT:	
NOTES:	
DATE:	
PREPARED BY:	

PRODUCT FEATURES:

- LUMILEDS LED, high luminous efficiency and long working life.
- ❖ High efficiency LED Driver, the wide range input voltage AC120-277V;
- Cast alloy design, better cooling, light quality, LED Tj $< 85^{\circ}$ C.
- Optical design, greatly improved the light utilization and evenness

❖ PHOTOCELL CONTROL (OPTIONAL)

Additional Information:

o Power: 70W

o Input: AC 120-277V

o CCT: 5000K

o Output: 9380 LM

Light Source: LUMILEDS

o Driver: WELED

Structure Features:

o Shell Material: Alloy & PC

o Color: Dark Bronze

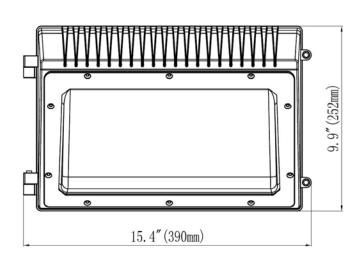
o Weight: 9.9 lbs.

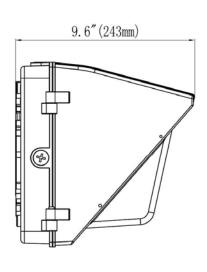




PRODUCT APPLICATIONS:

The 1000LED LED WALL PACK Lighting Series can be widely used in Pedestrian Walkways, Parking Garages, Public Areas, Schools, Hospitals, Hotels and Outdoor Walkways





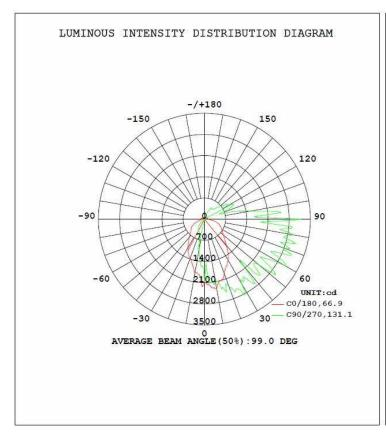


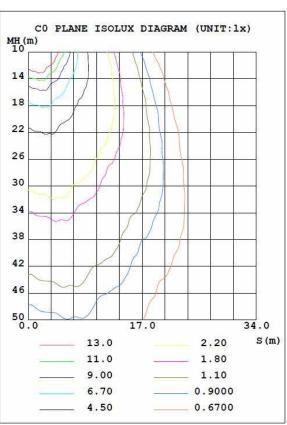
GLASS WALL PACK LIGHT

TECHNICAL PARAMETERS:

Туре	1L-GWP07W27-XXK-Z-P				
Power	70W	Lighting Angle	90*120°		
Input Voltage	AC120-277V	LED Brightness Decay	<5%/6000 hrs		
PF	>0.95	Working Life	>50000 hrs		
Driver Efficiency	>90%	Working Temperature	-30 - +45℃		
Luminous Flux	9380 Lm	Storage Temperature	-40 -+80℃		
Color Temperature	3000K/4000K/5000K/6500K	Protection Level	Wet Location/IP65		
CRI	Ra>80	Cable	Input Connect, No Cable		

LIGHT DISTRIBUTION CURVE: (Clear Lens)







GLASS WALL PACK LIGHT

ORDERING INFORMATION:

EXAMPLE: 1L-GWP07W 27-XXK-Z-P

1L	GWP	07W	27	50K	Р
Company	Product	Power	Voltage	ColorTemp	Control
1000LED	FWP Glass Wall Pack	05W (50W) 07W (70W) 10W (100W)	27 AC120-277V 48 AC200-480V	30K (3000K) 40K (4000K) 50K (5000K) 65K (6500K) ± 500K	P 100-277V PHOTOCELL

PRODUCT CERTIFICATIONS:



1000LED INC. Email: info@1000LED.com Website: www.1000LED.com Toll-free: (877) 340-1700