



# LED CANOPY LIGHT



Model #	
PROJECT:	
NOTES:	
DATE:	
Prepared by:	

#### **PRODUCT FEATURES:**

- LUMILEDS LED, high luminous efficiency and long working life.
- ✤ High efficiency LED Driver, wide range input voltage AC120-277V;
- $\clubsuit\,$  Die-cast alloy design, better cooling, light quality, LED Tj < 85  $^\circ\! {\rm C}.$
- Optical design, greatly improved the light utilization and evenness

# Motion Sensor (Optional) Additional Information:

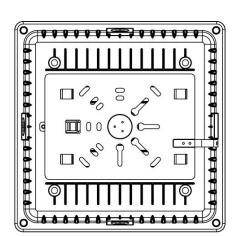
- o Power: 65W
- o Input: AC 120-277V
- CCT: 5000K
- o Output: 7800 LM
- o Light Source: LUMILEDS
- o Driver: OWN

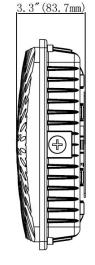
#### **Structure Features:**

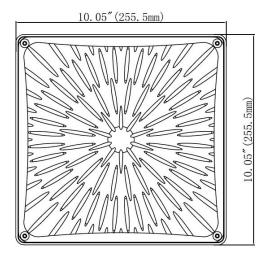
- o Shell Material: Alloy/PC
- o Color: Dark Bronze
- o Weight: 8.5 lbs.

### **PRODUCT APPLICATIONS:**

1000LED Flood Lighting series can be widely used in Canopies, Entryways, Exterior Ceilings, Security Lighting and Parking Garages









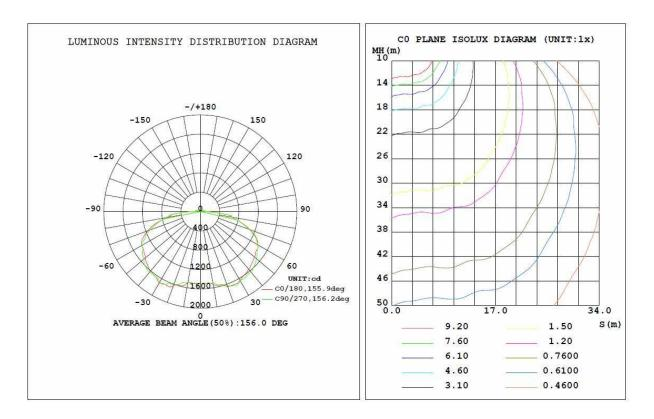
65W

## **LED CANOPY LIGHT**

#### **TECHNICAL PARAMETERS:**

Туре	1L-CP65W27-XXK-Z-M					
Power	65W	Lighting Angle	150°			
Input Voltage	AC120-277V	LED Brightness Decay	<5%/6000 hrs			
PF	>0.95	Working Life	>50000 hrs			
Driver Efficiency	>90%	Working Temperature	-30 - +45℃			
Luminous Flux	7800 Lm	Storage Temperature	-40 -+80°C			
Color Temperature	3000K/4000K/5000K/5700K	Protection Level	Wet Location/IP65			
CRI	Ra>80	Cable	Input Connect, No Cable			

### LIGHT DISTRIBUTION CURVE (CLEAR LENS)





65W

## **LED CANOPY LIGHT**

#### **ORDERING INFORMATION:**

## EXAMPLE: 1L-<u>CP 65W 27-XXK-D-M</u>

1L	CP	65W	27	50K	D	М
Company	Product	Power	Voltage	ColorTemp	Finish	Control
1000LED	CP Canopy	<b>45W</b> (45W) <b>65W</b> (65W)	<b>27</b> AC120-277V	30K (3000K) 40K (4000K) 50K (5000K) 57K (5700K) ± 500K	D Dark Bronze	<b>10V</b> Dimming 1-10V <b>M</b> Motion Sensor

**PRODUCT CERTIFICATIONS:** 





1000LED INC. Email: info@1000LED.com Website: www.1000LED.com Toll-free: (877) 340-1700

1000LED - com