





MODEL # PROJECT: NOTES: DATE: PREPARED BY:

PRODUCT FEATURES:

- Optical design, greatly improved the light utilization and evenness
- ❖ High efficiency LED Driver, voltage AC120-277;
- \diamond Cast Aluminum design, better cooling, light quality, LED Tj < 85°C.
- Photocell Control (Optional)
- 1-10V dimming (10%-100%) standard

Additional Information:

Power: 200W

Input: AC 120-277V

o CCT: 5000K

o Output: 29769 LM

o Light Source: LUMILEDS

Driver: SOSEN POWER









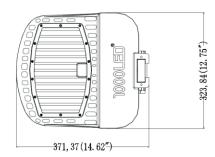






PRODUCT APPLICATIONS:

The 1000LED FLOOD LED Lighting Series can be widely used Indoor or Outdoor (Wet Location) Excellent for Underground Parking Lots, Museums, Art Galleries, Sidewalks, Buildings, Schools, Residential Areas and many other applications



Structure Features:

Shell Materials: Aluminum & PC

o Finish: Dark Bronze/White/Black


Net Weight: 5.0KG (11 LBS)

Product Size: 371.37mm*323.84mm*83mm

Carton Size: 436mm*388mm*143mm





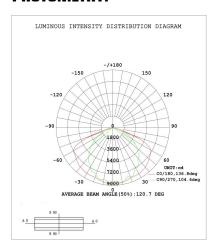


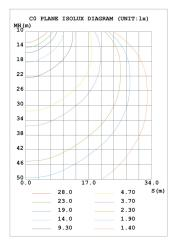



TECHNICAL PARAMETERS:

Туре	1L-20WFL27-XXK-Z-U-P						
Power	200W	Lighting Angle	120°				
Input Voltage	AC120-277V	LED Brightness Decay	<5%/6000 hrs				
PF	>0.99	Working Life	>75000 hrs				
Driver Efficiency	>90%	Working Temperature	-30 - +45℃				
Luminous Flux	29769 Lm	Storage Temperature	-40 -+80℃				
Color Temperature	4000K/5000K	Protection Level	Wet Location/IP66				
CRI	Ra>70	Cable	Input Connect (0.5m)				

PHOTOMETRY:







ORDERING EXAMPLE: 1L-20WFL27-XXK-Z-U-P

Company	FL	20W	27	ХХК	Z	U	P
1L	Product	Power	Voltage	ColorTemp	FINISH	Mounting Mean	Control
1000LED	FL Flood Light	10W(100W) 15W(150W) 20W(200W)	27 AC120-277V	40K (4000K) 50K (5000K) ± 500K	D Dark Bronze W White	S Slip fitter T Trunnion A Arm	P 120-277V Photocell



MOUNTING OPTIONS



Slipfitter Mount An optional cast aluminum mast arm adapter secures fixture head to nominal 2"(2-3/8"0.D. pipe size) horizontal steel tenon arm.

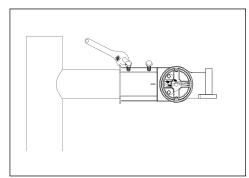


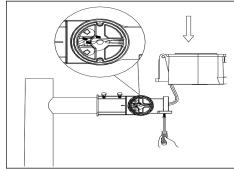
Wall Mount Wall Mount is easy to install for direct wall mounting with 1/2' conduit wiring mounting

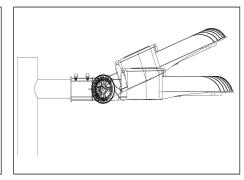


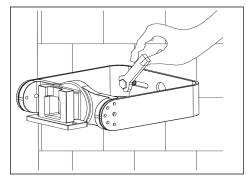
Arm Mount 4p and 5p Square and Round poles) Standard versatile mounting arm is simple to install and can be used with existing poles for retro t installations.

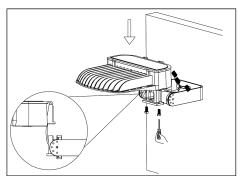
MOUNTING DIMENSIONS

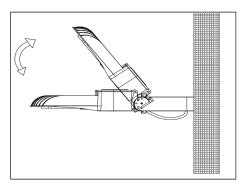








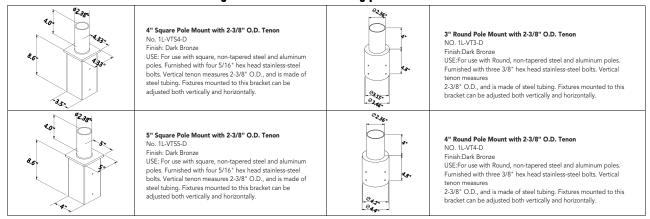






POLE BRACKET

• For mounting one fixture on an existing pole

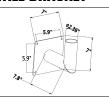


WALL BRACKET

Attaches to any flat surface

Provides wiring access

MID-POLE TENON BRACKET



90° Wall Mount Bracket with 2-3/8" O.D. Tenon NO. 1L-ADP2.5-90-D

Finish: Dark Bronze

USE: The 90' wall mount bracket with 2-3/8" tenon attaches an MESTER floodlight to almost any surface: wall, roof, or wood pole. Provides wring access and abuitin 2-3/8" O.D. tenon to mount a fixture with our adjustable slipfitter. Suggested 3/8" diameter bolts for mounting. Mounting holes are spaced 3-1/4" apart.

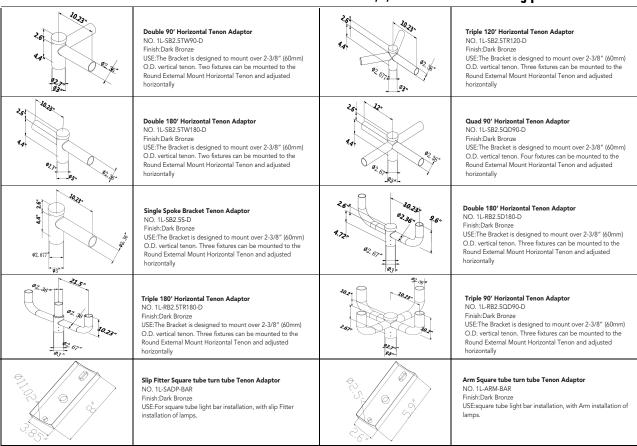


2-3/8" OD Horizontal Tenon Mid-Pole Bracket

NO. 1L-ADP2.5-D Finish:Dark Bronze


USE:2-3/8" OD Horizontal Tenon Mid-Pole Bracket is designed to mount light fixture that is equipped with a adjustable slipfitter onto a 2-3/8" OD horizontal tenon

ROUND EXTERNAL MOUNT HORIZONTAL TENON \cdot To mount 2/3/4 fixtures on an existing pole



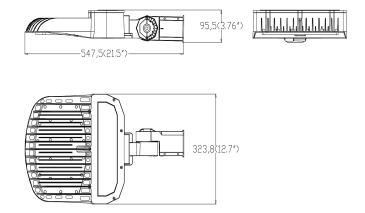


PHOTOCELL & MOTION SENSORS



PRODUCT DIMENSIONS (unit: inch/mm)

100W/150W/200W (Slipfitter Mount)



100W/150W/200W (Wall Mount)

553,8(21.8")

