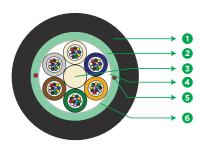
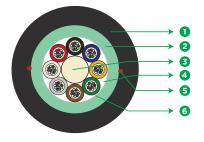


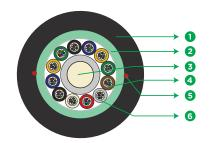
Armor-Lite

Multitube Single Sheath Armored OFC 12F-144F









Fiber Count 12F to 72F

Fiber Count 96F

Fiber Count 144F

- **1** OUTER JACKET
- 2 CORRUGATED STEEL TAPE
- **3** STRENGHT MEMBER
- **4** GEL FILLED TUBE

- 5 RIPCORD(S)
- **6** WATER BLOCKING TAPE

Features & Benefits

- Steel tape armour and PE jacket provide rodent protection along with improved crush and impact protection
- The Steel tape enables post installation cable locating
- Easily removable rugged thermoplastic jacket
- Flexible, light weight, easy to handle & install
- Tensile and crush resistant

Product Details

STL ARMOR-LITE® Multitube Single Jacket Steel Tape Armored Cables are suitable for direct burial as well as for duct applications. In addition to optical fibres, the buffer tubes contain water blocking gel, and the cable core is surrounded with water-swellable tape to prevent water ingress in the interstices of cable core. Corrugated steel tape armor surrounds the cable core with thermoplastic jacket bonded over the armor layer making the cable robust and installation friendly.

Cable Performance Standards

Cable complies to the following standards IEC 60793,IEC 60794, Telecordia GR-20, ITU-T, RoHS, REACH.

^{*} Typical Construction Diagram - Not to Scale

Printing Details

Printing: As per approval

Note: The accuracy of marking shall be + 0.5%. Occasional loss of printing & remarking shall be as per Bell core GR 20 and this supersedes the earlier markings.

Specifications

	Physical Characteristics
Fibre Count	12/24/36/48/60/72/96/144
Fibre Type	SM - G.657.A1, MM - OM3/OM4
Maximum Cabled Attenuation (dB/km) SM G.657A1	1550nm: 0.23 1310nm: 0.35
Individual PMD (ps/sqrt.km)	= 0.2</td
Maximum Cabled Attenuation (dB/km) MM OM3/OM4	850nm : 3.0 & 1300nm : 1.5
Fibres per Tube	12
Fibre Color Sequence	Blue, Orange, Green, Brown, Slate, White, Red, Black, Yellow, Violet, Pink, Aqua.
Tube Material	PBT & Filling Gel
Filler material & Colour	PE & black
Central Strength Member	FRP (Fibre Reinforced Plastic)
Metallic Armoring	Corrugated ECCS Steel Tape
Number of Ripcords Below Steel Tape	2
Outer Sheath Material	UV Proof Black HDPE

	Cable Characteristics						
Fiber Count	Fibre Per Tube	Tubes	Fillers	Tube Color Sequence	Cable Diameter (mm +/- 5%)	Cable Weight (kg/km +/- 10%)	Max. Tensile Strength (N)
12	12	1	5	Blue, Filler, Filler, Filler, Filler	10.7	110	2000
24	12	2	4	Blue, Orange, Filler, Filler, Filler	10.7	110	2000
36	12	3	3	Blue, Orange, Green, Filler, Filler, Filler	10.7	110	2000
48	12	4	2	Blue, Orange, Green, Brown, Filler, Filler	10.7	110	2000
60	12	5	1	Blue, Orange, Green, Brown, Slate, Filler	10.7	110	2000
72	12	6	NIL	Blue, Orange, Green, Brown, Slate, White	10.7	110	2000
96	12	8	NIL	Blue, Orange, Green, Brown, Slate, White, Red, Black	12.2	150	3500
144	12	12	NIL	Blue, Orange, Green, Brown, Slate, White, Red, Black, Yellow, Violet, Pink, Aqua	14.7	205	4000

Specifications

Mechanical & Environmental Characteristics					
Cable Characteristics	Cable Performance	Testing Standard			
Crush Resistance (N/100 mm)	2000	IEC-60794-1-21-E3			
Impact Strength(Nm)	10N, Height 0.5Mtr	IEC-60794-1-21-E4			
Torsion	±180°	IEC-60794-1-21-E7			
Min. Bend Radius	20 D	IEC-60794-1-21-E11			
Water Penetration Test	1m waterhead, 3m samples, 24 h	IEC-60794-1-22-F5			
Drip Test	30 cm, 70°C, 24 h	IEC-60794-1-21-E14			
Temperature Performance	Max. change in attenuation shall be = 0.15 dB/km</th <th>IEC-60794-1-22-F1</th>	IEC-60794-1-22-F1			
Installation	-20°C to +70°C				
Operation	-20°C to +70°C				
Storage	-20°C to +70°C				

Note : All tests shall be carried out as per IEC standards. Change in attenuation after and before testing shall be </= 0.05 dB/km for Single Mode fibre and </= 0.3 dB/km for Multimode fibre.

Packing and Lengths

Drum Type	Length Multiple (kms)	Order Tolerance	Short Lengths
Wooden Drums	2/4 ± 5%	±5%	Max 5%, Customer Approval

Ordering Information

	duct pe	Fibre count	Fibre type	Tube/Bundle Count	Cable Core type	Tube Color Sequence	Jac ty	ket pe	Running number	Spe- requir	
В	1	Refer #1	Refer #2	Refer #3	G	А	Р	1	Refer #4	0	0

Other Fibres counts and types may be available, please create product code from the table below.

#1 Fibre count by indicating the corresponding number from 0012 to 0144.

#2 Fibre code corresponding to requested fibre type among following options:

Fibre Code		Fiber Type
S	1	G.657.A1
М	3	OM3
М	4	OM4

#3 Number of active tubes: 01 to 12.

Running Number		Fibre Count
0	2	12
0	3	96
0	1	24, 36, 48, 60, 72, 144

01/042023

The information given herein, including drawings, illustrations and schematics are intended for illustration purposes only and is believed to be reliable. However, Sterlite Technologies makes no warranties to its accuracy or completeness and disclaims any liability in connection with its use. Sterlite Technologies obligations shall be only set forth in Sterlite Technologies standard terms and conditions of the sale and in no case, Sterlite Technologies be liable for any incidental, indirect or consequential damages arising out of sale, resale, use or misuse of the product.

Users of Sterlite Technologies products should make their own evaluation to determine the suitability of such each product for the specific application.