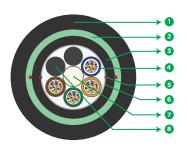
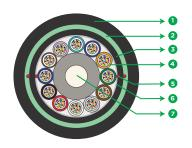
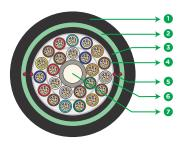


# **Armor-Lite**

Multitube Gel Free Double Sheath Armored OFC 4F - 288F | Nova - G.657.A1 Single Mode Fiber







1 OUTER JACKET

5 RIPCORD(S)

- 2 CORRUGATED STEEL TAPE
- **6** WATER BLOCKING TAPE
- 3 INNER JACKET
- 7 STRENGTH MEMBER
- **4** GEL FREE LOOSE TUBE
- **8** FILLER

## **Features & Benefits**

- Steel tape armor and PE jacket provide rodent protection along with improved crush and impact protection
- The Steel tape enables post installation cable locating
- Dry water-blocking technology for gel free core helps in quicker end preparation
- Easily removable rugged thermoplastic jacket
- Tensile and crush resistance

#### **Product Details**

STL ARMOR-LITE Multitube Double Jacket Steel Tape Armored Cables are suitable for direct burial as well as for duct applications. ARMOR-LITE comes with gel free technology, the buffer tubes contain water swellable yarns and the cable core is surrounded with water-swellable tape to prevent water ingress in the cable. The buffer tubes are stranded around the central strength member using reverse oscillation stranding method forming the cable core. A Corrugated Steel Tape armor surrounds the cable core with thermoplastic jacket placed over the armor layer making the cable robust and installation friendly.

### **Cable Performance Standards**

Cable complies to the following standards IEC 60793, IEC 60794-5-10, Telcordia GR-20, ITU-T, RoHS, REACH.

<sup>\*</sup> Typical Construction Diagram - Not to Scale

## **Printing Details**

Printing : STL SM NOVA "FIBER COUNT" ARMORED OFC LASER SYMBOL TELEPHONE SYMBOL "YEAR OF MANUFACTURE" "LENGTH CODE" "FEET MARKING"

**Note:** The accuracy of marking shall be + 0.5%. Occasional loss of printing & remarking shall be as per Bell core GR 20 and this supersedes the earlier markings.

# **Specifications**

Physical Characteristics				
Fiber Type	STL NOVA (ITU-T G.657A1)			
Maximum Cabled Attenuation (dB/km)	1310nm : 0.35 & 1550nm : 0.25			
PMD LDV (ps/sqrt.km)	= 0.1</th			
Fibers per Tube	4   6   12			
Tube Material	Polypropylene (PP)			
Loose tube Size	2.4 mm ( typical)			
Central Strength Member	FRP (Fiber Reinforced Plastic)			
Filler	Thermoplastic material			
Core Wrapping	Binder and water swellable tape			
Inner Sheath Material	Black Polyethylene			
Metallic Armoring	Corrugated Steel Tape (Unbonded with Sheath)			
No. of Ripcords Below Outer Sheath	2			
Outer Sheath Material	UV Proof Black Polyethylene			

Fiber Color Sequence (AS per EIA/TIA 598C)											
Blue	Orange	Green	Brown	Slate	White	Red	Black	Yellow	Violet	Rose	Aqua

Cable Characteristics						
Product Code	Fiber Count	No. of Tubes	Tube Color Sequence	No. of Fillers	Cable Diameter mm (inch) (± 1.0 mm)	Cable Weight Kg/Km (lbs./ft.) (± 10%)
B10004SN01FAB20000	4	1	Blue, Filler, Filler, Filler, Filler	5	15.1 (0.59)	196 (0.131)
B10006SN01FAB20000	6	1	Blue, Filler, Filler, Filler, Filler	5	15.1 (0.59)	196 (0.131)
B10012SN01FAB20000	12	1	Blue, Filler, Filler, Filler, Filler	5	15.1 (0.59)	198 (0.133)
B10024SN02FAB20000	24	2	Blue, Orange, Filler, Filler, Filler	4	15.1 (0.59)	198 (0.133)
B10036SN03FAB20000	36	3	Blue, Orange, Green, Filler, Filler, Filler	3	15.1 (0.59)	198 (0.133)
B10048SN04FAB20000	48	4	Blue, Orange, Green, Brown, Filler, Filler	2	15.1 (0.59)	198 (0.133)
B10072SN06FAB20000	72	6	Blue, Orange, Green, Brown, Slate, White	0	15.1 (0.59)	198 (0.133)
B10096SN08FAB20000	96	8	Blue, Orange, Green, Brown, Slate, White, Red, Black	0	16.8 (0.66)	222 (0.149)
B10144SN12FAB20000	144	12	Blue, Orange, Green, Brown, Slate, White, Red, Black, Yellow, Violet, Rose, Aqua	0	20.2 (0.79)	312 (0.209)

# **Specifications**

Cable Characteristics						
Product Code Fiber Count No. of Tubes					Cable Diameter mm (inch) (± 1.0 mm)	Cable Weight Kg/Km (lbs./ft.) (± 10%)
B10216SN18FAB20000	216	18	1st Layer - Blue, Orange, Green, Brown, Slate, White, 2nd Layer - Red, Black, Yellow Violet, Rose, Aqua, Blue#, Orange#, Green#, Brown#, Slate#, White#	0	20.2 (0.79)	306 (0.205)
B10288SN24FAB20000	288	24	1st Layer - Blue, Orange, Green, Brown, Slate, White, Red, Black, Yellow 2nd Layer -Violet, Rose, Aqua, Blue#, Orange#, Green#, Brown#, Slate#, White#, Red#, Black#, Yellow#, Violet#, Rose#, Aqua#	0	22.8 (0.89)	368 (0.247)

**Note:** # - denotes single black stripe marking via inkjet or co-extrusion, white stripe marking for black loose tube.

Mechanical & Environmental Characteristics					
Cable Characteristics	Cable Performance	Testing Standard			
Tensile Strength (N) (lbf)	Short Term - 2700 (606.9)   Long Term - 900 (202.3)	ICEA 640   FOTP-33			
Crush Resistance (N/cm) (lbf/in)	400 (228.4)	ICEA 640   FOTP-41			
Impact Strength (Nm) (lbf.in)	As per GR-20 Compliance	ICEA 640   FOTP-25			
Torsion	±180°	ICEA 640   FOTP-85			
Min. Bend Radius (During Installation)	20 D	ICEA 640   FOTP-88			
Min. Bend Radius (After Installation)	15 D	ICEA 640   FOTP-88			
Water Penetration Test	1m waterhead, 3m samples, 24 h	ICEA 640   FOTP-82			
Temperature Performance	Max. change in attenuation shall be = 0.15 dB/km</td <td>ICEA 640   FOTP-3</td>	ICEA 640   FOTP-3			
Installation	-30°C to +70°C				
Operation	-40°C to +70°C				
Storage	-40°C to +70°C				

**Note:** All tests shall be carried out as per IEC standards. Change in attenuation after and before testing shall be </= 0.05 dB/km for Single Mode Fiber.

# **Packing and Lengths**

Drum Type	Length Multiple (in feet)	Tolerance	Short Lengths
Wooden Drums	10000; 13,123; 20,000 ± 5% (For all Fiber counts)	-0%, +5%	Max 5%, Customer Approval