

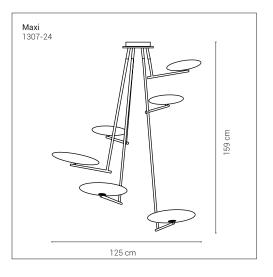
5 L -

1307-24

PENTA

Lamps with structure in graphite varnished metal or bronze. Shade in white blown glass.

Mounting	Suspension
Environment	Indoor
Materials	Metal and blown glass
Voltage	230V 50/60Hz
Source	6x 10W LED - 3000K
Lumen	NA
Dimming	NA



Glass finishes

Metal Finishes

White



Matt graphite

Certification

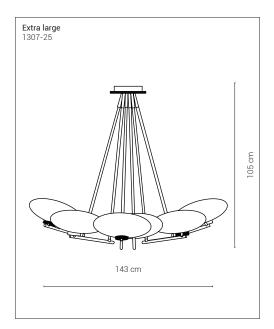


1307-25

PENTA

Lamps with structure in graphite varnished metal or bronze. Shade in white blown glass.

Mounting	Suspension
Environment	Indoor
Materials	Metal and blown glass
Voltage	230V 50/60Hz
Source	6x 10W LED - 3000K
Lumen	NA
Dimming	NA



Glass finishes

Metal Finishes

) White





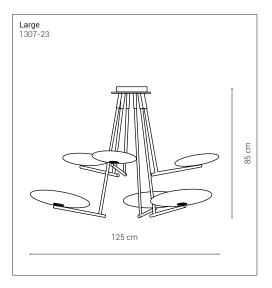


1307-23

PENTA

Lamps with structure in graphite varnished metal or bronze. Shade in white blown glass.

Mounting	Suspension
Environment	Indoor
Materials	Metal and blown glass
Voltage	230V 50/60Hz
Source	6x 10W LED - 3000K
Lumen	NA
Dimming	NA



Glass finishes

🔵 White



Metal Finishes

Matt graphite

Certification

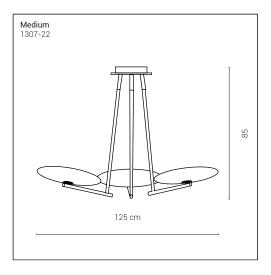


1307-22

PENTA

Lamps with structure in graphite varnished metal or bronze. Shade in white blown glass.

Mounting	Suspension
Environment	Indoor
Materials	Metal and blown glass
Voltage	230V 50/60Hz
Source	3x 10W LED - 3000K
Lumen	NA
Dimming	NA



Glass finishes

🔵 White



Matt graphite

Certification



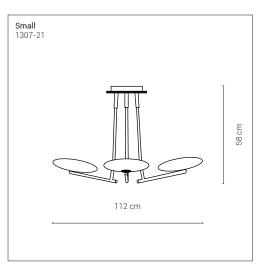


1307-21

PENTA

Lamps with structure in graphite varnished metal or bronze. Shade in white blown glass.

Mounting	Suspension
Environment	Indoor
Materials	Metal and blown glass
Voltage	230V 50/60Hz
Source	3x 10W LED - 3000K
Lumen	NA
Dimming	NA



Glass finishes

Metal Finishes

🔵 White



Matt graphite

Certification

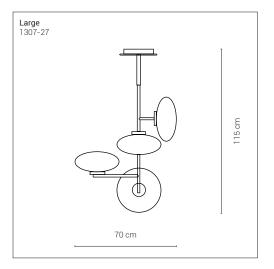


1307-27

PENTA

Lamps with structure in graphite varnished metal or bronze. Shade in white blown glass.

Mounting	Suspension
Environment	Indoor
Materials	Metal and blown glass
Voltage	230V 50/60Hz
Source	4x 10W LED - 3000K
Lumen	NA
Dimming	NA



Glass finishes

Metal Finishes

🔵 White





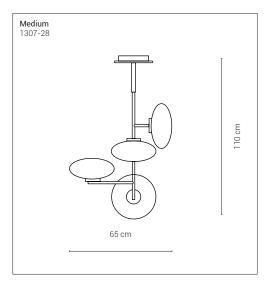


1307-28

PENTA

Lamps with structure in graphite varnished metal or bronze. Shade in white blown glass.

Mounting	Suspension
Environment	Indoor
Materials	Metal and blown glass
Voltage	230V 50/60Hz
Source	2x 10W LED + 2x 6W LED - 3000K
Lumen	NA
Dimming	NA



Glass finishes

Metal Finishes

White



Matt graphite

Certification

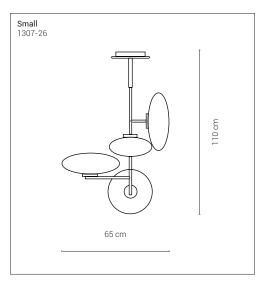


1307-26

PENTA

Lamps with structure in graphite varnished metal or bronze. Shade in white blown glass.

Mounting	Suspension
Environment	Indoor
Materials	Metal and blown glass
Voltage	230V 50/60Hz
Source	4x 6W LED - 3000K
Lumen	NA
Dimming	NA



Glass finishes

🔵 White



Metal Finishes

Matt graphite





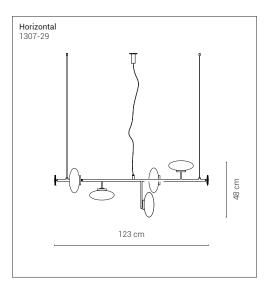


1307-29

PENTA

Lamps with structure in graphite varnished metal or bronze. Shade in white blown glass.

Mounting	Suspension
Environment	Indoor
Materials	Metal and blown glass
Voltage	230V 50/60Hz
Source	5x 6W LED - 3000K
Lumen	NA
Dimming	TRIAC



Glass finishes

White



Metal Finishes

