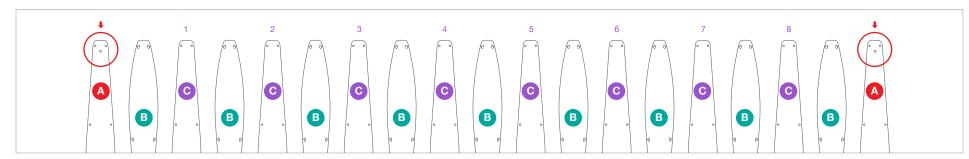



© 2010 Weplight S.A. All right reserved.



1. Verify the location of the pieces A with holes (2 pieces of 19)










2.

>









9. Join A wood hole with metal ring with PLASTIC SEAL.

6

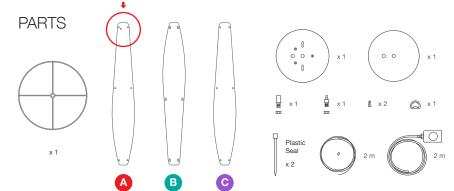
3.

## **ATTENTION**

>



Once assembled, we suggest to stick mating parts nodes with adhesive for wood.



Closed holes

x 17

Ring hole

x 2

Open holes

x 19

## **MEASURES**

D 60 cm / 23.6 in

H 20 cm / 7.9 in

BULB 100 w max.





This product requires professional installation. Please contact a certificate electrician.



© 2010 Weplight S.A. All right reserved.