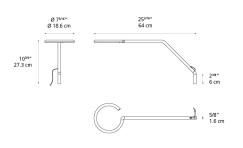
Vine Light wall black

SPECIFICATIONS

	Design By	Specifications	
	BJARKE INGELS GROUP	Delivered lumens	602lm
		Light output ratio	75lm/W
	Collection	Power consumption	8W
	Design	Led type	6.2W Array*
		CCT (Correlated Color Temperature)	3000K
		CRI (Color Rendering Index)	>90
		Life expectancy	60000Hrs
	(III) c(K) us (P20) (M)	Control type	Dimmable (On Head)
Colors & Finishes		Input Voltage	120-240V
Black		Driver	Plug-In
		*Integrated light source	
Materials		Features & Accessories	
Aluminum body		The joints provides almost limitless rotation	

The joints provides almost limitless rotation
Interchangeable plug options accommodate most electrical outlets for global diversity

Dimensions =



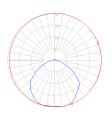
Packaging =

1 Box

1 x 24-7/8" x 9-15/16" x 6-13/16" / 3.28 lbs - 63 cm x 25 cm x 17 cm / 1.49 kg

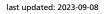
Light distribution -

Direct



Red = Max Cd. Through Vertical plane Blue = Max Cd. Through Horizontal plane Warranty

1.04 lbs / .47 kg



We reserve the right to change specifications of our products. For the latest product information please visit www.artemide.net

