Specification sheet 1/3

# CIRQUE

Project name:

Project type:

Notes:



#### Design


Clara von Zweigbergk

### **Product description**

Cirque is inspired by the spinning amusement park rides of Tivoli in Copenhagen. The fixture emits soft comfortable downlight. The matte, white-painted inside help assure even distribution of the light. The opening in the top of the fixture provides decorative illumination of the cable above and ensures that the fixture retains the full expression of its visual shape both when illuminated and when switched off. Available in 3 sizes (5.9", 8.7" 15.0"), and 4 unique combinations of colors or grey tones—colors are identified by the upper most color which are either grey, copper, red or yellow—see online images for full color combinations.



# Variant options



## Specification notes

a. 5.9 IN size available only in 10W/A-15/medium. b. 8.7 IN size available only in 15W/A-19/medium. c. 15 IN size available only in 22W/A-21/medium. d. All variants come with white cord and canopy.

# Light description

A diffuse, downward light is reflected from the matte, white interior of the shade, which is glare-free when hung at normal height. Cirque pendant is provided with a medium base socket allowing the user to choose the color temperature, and/or wirelessly-controlled lamp.

#### Mounting

Mounts onto a 4 inch octagonal outlet box. Canopy: White flat cone profile, 5.3 IN diameter x 1 IN tall. Cord type: 3-conductor, 18 AWG white fabric-covered power cord. Cord length: 12 feet.

#### Information

Electrical:

System Wattage: 10W or 22W LED Wattage: 9 W or 20 W Delivered lumens: 356 - 832 Efficacy: 35.6 lm/W - 37.8 lm/W Certifications: cULus, Dry Location

Protection class IP20 Controllability: Phase dimming

Actual performance dependent upon screw-base lamp used.

#### Other functions

Longer cord lengths. Alternative finishes.

## Specification notes

a. 5.9 IN size available only in 10W/A-15/medium. b. 8.7 IN size available only in 15W/A-19/medium.

c. 15 IN size available only in 22W/A-21/medium.

#### Material

Shade: spun aluminum, 0. 08 IN thick. Canopy is spun aluminum, 0. 03 IN thick. Socket: Porcelain, medium base for A-21 size lamps. Standard finishes are layers of powder coat with minimum 2 mils thickness and wet paint.

#### Weight

Min: 1.863 lbs Max: 9.206 lbs

#### **Dimensions**

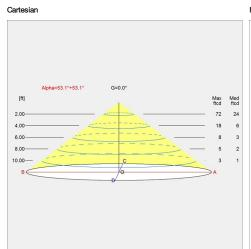
15 IN, 5.9 IN, 8.7 IN

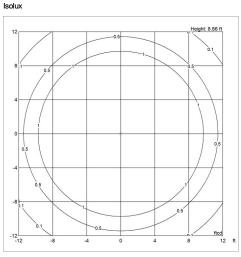
#### **Finish**

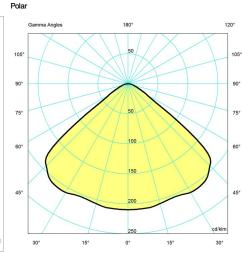
Copper top, Grey top, Red top, Yellow top

## Voltage

# Light distribution diagrams







# Variant options

Dimension	Color	Light source	Voltage frequency	Variant number
8.7 IN	Grey top	A-19/medium	120V	5741919905
15 IN	Copper top	A-21/medium	120V	5741919772
15 IN	Red top	A-21/medium	120V	5741919785
15 IN	Yellow top	A-21/medium	120V	5741919798
8.7 IN	Copper top	A-19/medium	120V	5741919808
8.7 IN	Red top	A-19/medium	120V	5741919811
8.7 IN	Yellow top	A-19/medium	120V	5741919824
5.9 IN	Copper top	A-15/medium	120V	5741919837
5.9 IN	Red top	A-15/medium	120V	5741919840
5.9 IN	Yellow top	A-15/medium	120V	5741919853
15 IN	Grey top	A-21/medium	120V	5741919895
5.9 IN	Grey top	A-15/medium	120V	5741919918