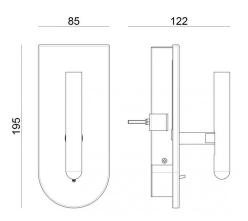


Wall Lights | 220-240 V 1 topLED 3.5 W DC - 4 W AC | CRI 90 8636



Technical data	
Designer	Davide Oppizzi
Construction year	2018
Туре	Semi-recessed
Installation position	Wall lights
Installation environment	Indoor
Light Source	LED
Optics	Wide Flood
Light emission direction	upward
Power	3.5 W
Source lumens	230 lm
Frequency	50 - 60 Hz
CCT / Tone	3000 K
Colour rendering index	90 Ra
C.C. / C.V.	AC
Safety class	1
IP	IP20
Glow wire test	850°
Direct mounting on normally flammable surfaces	Yes
CE	Yes
Driver included	Driver
Dimmable article	Phase cut
Directional	Swivelling
total angle (vertical plane)	0 °
total angle (horizontal plane)	350 °
Tilting	Yes
total angle (horizontal plane)	0 °
total angle (vertical plane)	50 °
Walk-over	No
Drive-over	No
Cable included	No
Resin potting	No
Type of light emission	Single emission
Net weight	0.58 Kg
Electrostatic discharge protection	No
Surge protection	No





Finishing casing			
Material	Aluminium		
Colour	Embossed white RAL 9003		
Processing	Coating		

Finishing diffuser			
Material	PC		
Colour	transparent		

Finishing mounting frame			
Material	metal		
Colour	translucent		
Processing	Washing		



Wall Lights | 220-240 V | 1 top LED 3.5 W DC - 4 W AC | CRI 90 | Base $\bf 8636$

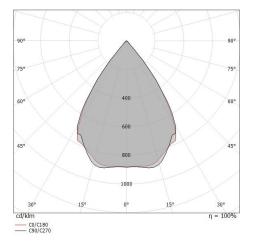
Single emission wall lights for indoor application. The warm white LED light source with a wide flood light distribution is composed of 1 topled LEDs with CCT of 3000 K and a CRI 90; the source luminous flux is 230 lm, with a 65.7 lm/W nominal luminous efficacy.

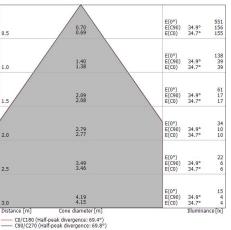
The device body is made of aluminium and features a embossed white ral 9003 finish, processed by means of coating; the diffuser is made of PC; the mounting frame is made of metal, with a translucent finish, processed by means of washing. The ingress protection degree is IP20; the total weight is of 0.58 kg.

The total absorbed power is 4 W.

The device features protection class I and can be wall lights-mounted.

Compliant with the EN 60598-1 standard and its specific provisions.





Energy efficiency class

This product contains a light source of energy efficiency class G.

Illuminotechnical Features	
Light Output Ratio (LOR)	67 %
Source lumens	230 lm
Delivered lumens	156 lm
Consumption	4 W
Luminaire efficacy	39 lm/W
Colour temperature	3000 K
Standard Deviation of Colour Matching	3 Step MacAdam
Colour rendering index	90 Ra
Junction temperature (lighting fixture)	80
Standard Operating Ambient Temperature	25
LED Life / Failure Ratio	
L70 B20 C0 72500h	

UGR	
UGR axial	27.5
UGR transversal	27.4
X=4H Y=8H	S=0.25H
Reflection factor	70/50/20

OPTICAL		
Light distribution simmetry	Symmetrical	
C0/C180 optics	69°	



1Night | Wall Lights | Accessories **8636**





Dimmer 220-240V Code KIT0026



Dimmer
Radio-frequenza, 85-240V

Code KIT0080