spirax sarco

TI-P001-07

CH Issue 5

LRV2B and LRV2S Gunmetal Pressure Reducing Valves

The LRV2B and LRV2S are direct acting pressure reducing valves suitable for liquid applications.

Available types

LRV2B	Phosphor bronze/brass bellows			
LRV2S	Stainless steel (316 Ti/316L) bellows			

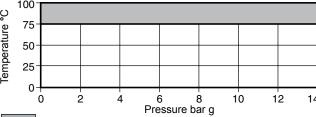
LRV2B and LRV2S pressure reducing valves are supplied with one of three colour coded springs which are identified by the disc (19) located on the adjustment handwheel:

Grey	For downstream pressure control: 0.35 to 1.7 bar g
Green	For downstream pressure control: 1.40 to 4.0 bar g
Orange	For downstream pressure control: 3.50 to 8.6 bar g

Note: where control spring ranges overlap always use the lower range to give better control.

Sizes and pipe connections 1/2", 3/4" and 1" Screwed BSP (BS 21 Rp) or NPT.

Pressure/temperature limits



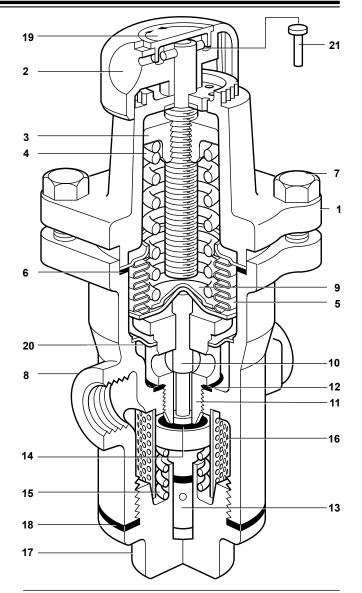
This product must not be used in this region.

Body de	esign conditions	PN25
PMA	Maximum allowable pressure	25 bar g @ 120°C
TMA	Maximum allowable temperature	100°C @ 17 bar g
Minimu	m allowable temperature	0°C
PMO	Maximum operating pressure	14 bar g @ 75°C
TMO	Maximum operating temperature	75°C @ 14 bar g
Minimu	m operating temperature	0°C
Note:	For lower operating temperatures	consult Spirax Sarco
ΔΡΜΧ	Maximum differential pressure is	limited to the PMO
Maximu	ım recommended turndown ratio 1	0:1 at maximum flow
Designe	ed for a maximum cold hydraulic tes	t pressure of 38 bar g

Note: With internals fitted, test pressure must not exceed 17 bar g

Materials

No	o. Part	Materials	
1	Spring housing	Aluminium epoxy	coated LM 24
2	Adjustment handwheel	Polypropylene	
3	Top spring plate	Cast iron	DIN 1691 GG 20
4	Pressure adjustment spring	Silicon chrome spring steel	BS 2803 685 A55 Range 2
_	Bellows assembly	Stainless steel	316Ti/316L
5		Phosphor bronze	BS 2872 CZ 122
6	Bellows assembly gasket	Stainless steel re exfoliated graphit	
7	Hex. bolt (M8 x 25 mm)	Steel zinc plated	BS 3692 Gr. 8.8
8	Body	Gunmetal	BS 1400 LG2
9	Cone shaped washer	Stainless steel	ASTM A276 316L



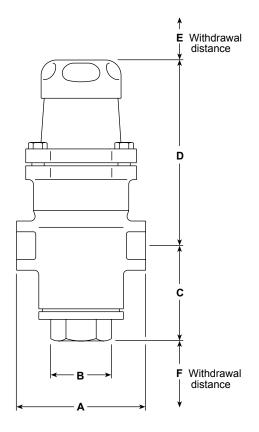
No.	Part	Materials	
10	Push rod	Stainless steel	ASTM A276 316L
11	Valve seat	Stainless steel	BS 970 431 S29
12	Valve seat gasket	Stainless steel	BS 1449 316 S11
13	Piston	Stainless steel	BS 970 431 S29
14	Valve head	Nitrile rubber	
15	Piston return spring	Stainless steel	BS 2056 Gr. 302 S26
16	Strainer screen	Stainless steel	BS 1449 316 S16
17	Сар	Brass	BS 2872 CZ 122
18	Cap gasket	Stainless steel rexfoliated graph	
19	Spring range ID disc	Polypropylene	
20	Bulkhead plate	Stainless steel	316L
21	Tamper-proof pin	Mild steel coppe	er plated
	- Fr F serlen		

Capacities

Full lift capacity for	or safety valv	e sizing purposes are s	hown below:
Size	1/2"	3/4"	1"
K _{vs}	2.1	3.6	4.3
For conversion:	$C_V(UK) = k$	(v x 0 963 Cv (US):	= K _V x 1 156

Dimensions / weight (approximate) in mm and kg

Size	Α	В	С	D	Е	F	Weight
1/2"	83	32	62	130	25	40	2.0
3/4"	96	32	62	130	25	40	2.1
1"	108	32	62	130	25	40	2.4



Safety information, installation and maintenanceFor full details see the Installation and Maintenance Instructions (IM-P001-08) supplied with the product.

Installation note:

The valve should be installed in a horizontal pipeline with the direction of flow as indicated by the arrow on the valve body.

How to order

Example: 1 off Spirax Sarco ½" LRV2S pressure reducing valve with gunmetal body, screwed BSP connections, stainless steel bellows and fitted with an orange spring for downstream pressure control of 3.5 to 8.6 bar g.

Please note that the only certification that is available for this product is a manufacturer's Typical Test Report. Note: All certification/inspection requirements must be stated at the time of order placement.

Spare partsThe spare parts available are shown in heavy outline. Parts drawn in broken line are not supplied as spares.

Available spares

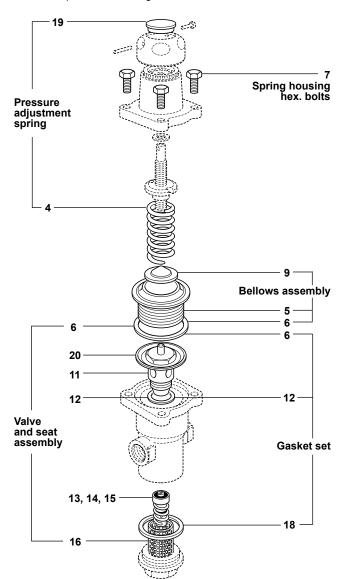
* Pressure adjustment	Grey	0.35 to 1.7 bar g	4, 19
	Green	1.40 to 4.0 bar g	4, 19
spring	Orange	3.50 to 8.6 bar g	4, 19
* Bellows assem	bly specify type	Stainless steel or phosphor bronze	5, 6, 9
* Spring housing	hex. bolts (set of 4)		7
Valve and seat assembly		6, 11, 12, 13, 14, 15	5, 16, 20
* Gasket set		(6, 12, 18
* Strainer screen			16

^{*} Common to all sizes.

How to order spares

Always order spares by using the description given in the column headed 'Available spares' and state the size, type and pressure range of the reducing valve.

Example: 1 off Pressure adjustment spring (orange), having a downstream pressure range of 3.5 to 8.6 bar g for a Spirax Sarco ½" LRV2S pressure reducing valve.



Recommended tightening torques

Item no.	Part		or mm	*	N m
7	Hex. bolts	13 A/F		M8 x 25	13 - 15
11	Valve seat	32 A/F			108 - 132
16	Bottom cap	32 A/F			65 - 75